2024 GAME NOTES 2017, 2019, 2022 VBL CHAMPIONS | 5 VBL CHAMPIONSHIP APPEARANCES

CONTACT: DAVID ARGO | E: DAVID@TOMSOX.ORG | C: (434) 962-4704

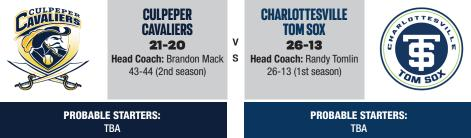
2024 SCHEDULE

	/ERAL	.L	26-13
HO			16-4
RO. PO:	AD STSEAS	SON	10-9 0-0
	REAK		L3
Fri	5/31	at Staunton	L, 8-9
Sat	6/1	CULPEPER	W, 10-3
Sun	6/2	WAYNESBORO	W, 16-1 (7)
Thu	6/6	STAUNTON	W, 10-0 (8)
Fri	6/7	at Culpeper	W, 10-2
Sat	6/8	at Waynesboro	W, 16-1 (7)
Sun	6/9	HARRISONBURG	L, 8-12
Tue	6/11	COVINGTON	W, 10-6
Wed	6/12	at Harrisonburg	L, 1-10
Thu	6/13	at Staunton	W, 4-1
Fri	6/14	CULPEPER	W, 5-4 (11)
Sat	6/15	WAYNESBORO	W, 10-2
Sun	6/16	at Covington	W, 6-4
Tue	6/18	COVINGTON	W, 11-2
Wed	6/19	at Culpeper	W, 4-3
Thu	6/20	at Waynesboro	L, 6-10
Fri	6/21	HARRISONBURG	W, 9-5
Sat	6/22	at Staunton	W, 11-5
Sun	6/23	STAUNTON	W, 6-2
Wed	6/26	at Covington	W, 5-1 (5)
Thu	6/27	STAUNTON	L, 3-7
Fri	6/28	WAYNESBORO	_, ° · · W, 3-2
Mon	7/1	at Harrisonburg	L, 4-10
Tue	7/2	at Harrisonburg	W, 9-7
Wed	7/3	at Covington	L, 6-7 (10)
Fri	7/5	at Waynesboro	W, 16-4 (5)
Sat	7/6	CULPEPER	W, 8-5
Sun	7/7	at Staunton	L, 10-11 (11)
Tue	7/9	COVINGTON	W, 11-1 (8)
Thu	7/11	HARRISONBURG	L, 1-3 (10)
Sat	7/13	at Harrisonburg	_, 1 0 (10) W, 9-3
Sun	7/14	STAUNTON	W, 10-4
Tue	7/16	at Wavnesboro	W, 11-1 (6)
Wed	7/17	WAYNESBORO	W, forfeit
Thu	7/18	at Culpeper	L, 5-6
Fri	7/19	COVINGTON	W, 2-1 (7)
Sat	7/20	CULPEPER	L, 11-15
Sun	7/21	at Covington	L, 2-6
Mon	7/22	at Culpeper	L, 1-2 (6)
Tue	7/23	HARRISONBURG	No contest
Fri	7/26	CULPEPER&	7 p.m.
Sat	7/27	at Culpeper&	7 p.m.
Sun	7/28	CULPEPER& (if necessary)	7 p.m.
		=- = (

All times Eastern & subject to change. Home games indicated in **CAPS & BOLD**. % = Playoff Semifinals

GAMES 40-42 | FRI., JULY 26-SUN., JULY 28 | 7 PM | vs CULPEPER | SOUTH FINALS

WATCH: FACEBOOK & YOUTUBE LIVE | LISTEN: VBL AUDIO Commentators: Dylan Price, Mike Bolger, Matt Cabram (Games 1 & 3) | Camron Wayland (Game 2)



SERIES HISTORY

ALL-TIME: CHARLOTTESVILLE LEADS 8-4 | STREAK: L3 | LAST MEETING: L, 1-2 (MONDAY, 6 INN.) IN CULPEPER: 4-2 | IN CHARLOTTESVILLE: 4-2 | POSTSEASON: 0-0 | LAST 10: 6-4

LEADING OFF:

- The Charlottesville Tom Sox begin their quest for a fourth VBL Championship on Friday when they face the Culpeper Cavaliers in game one of the South Championship.
- Games one and three (if necessary) will be hosted at Charlottesville High School, while the second game will take place Saturday at Culpeper County HS.
- The Tom Sox have appeared in the VBL Championship all but one season (2021) since 2017.
- Charlottesville ended the regular season as the league's number one overall seed, half a game ahead of Purcellville. They clinched the South Regular Season Championship on July 19.
- The 'Sox closed the regular season as the league's ERA (3.87), opponent batting average (.216), and WHIP (1.38) leader.
- Charlottesville has lost consecutive games for the first time this season.

PLAYOFF READY:

- The Tom Sox are making their seventh consecutive postseason appearance in 2024. They have appeared in the VBL Championship in all but one season (2021) since making their debut in 2017.
- Charlottesville has won the VBL Championship in alternating seasons since their first in 2017, doing so in '17, '19, and '22 (the 2020 season was canceled).
- Last season, the Tom Sox defeated the Front Royal Cardinals and Strasburg Express to reach the championship, despite a depleted roster from injuries and departures. They fell 0-2 to the Harrisonburg Turks.
- Charlottesville swept Strasburg in 2022 to win their third title in five seasons.
- The 'Sox's three titles since 2017 are the most in the league, as are their six championship appearances.

AGAINST CULPEPER:

Charlottesville and Culpeper will face off for the

LAST GAME'S LINEUP

Pos.	#	Name	School	B/T	Avg.	R	Н	RBI	BB	OPS	SB-ATT	Of Note
С	30	Robbie Lavey	G. Washington	L/R	.296	25	32	22	17	.880	1-1	Leads team in RBI
1B	35	Caden Ferraro	Blinn	L/L	.275	11	14	10	14	.831	1-2	6 doubles (T-2nd on team)
2B	2	Ryan Wynn	Wofford	R/R	.351	22	34	20	9	.933	1-2	Leads team in slug pct (.515)
SS	31	Ethan Gibson	Virginia Tech	L/R	.253	34	24	17	28	.771	10-10	Top 10 in single-season runs & BB
3B	15	Cooper Blauser	Jacksonville St	R/R	.280	7	14	17	8	.835	0-0	RBI in 11 of 15 games
LF	33	Nathan Fink	Florida SW	R/R	.167	0	1	0	1	.453	0-0	4 games Played for 'Sox in 2023
CF	28	Dean Mihos	Coastal Car	R/R	.243	17	18	8	11	.689	7-10	15-game on-base streak ended 7/17
RF	3	Nick Parham	East Carolina	L/R	.214	11	15	13	13	.661	2-2	3 doubles, 1 triple
DH	24	Colby Wallace	East Carolina	R/R	.370	21	34	16	15	.953	4-6	VBL batting champion

1st Base Coach: Kenny Towns | 3rd Base Coach: Randy Tomlin | Mound Visits: Adam Dofflemyer | Pitching Changes: Randy Tomlin



QUICK FACTS

TEAM

Name	Charlottesville Tom Sox
Location	Charlottesville, Virginia
Founded	
Governing Org	Charlottesville Community
	Baseball, Inc.
Colors	Green, Blue, Grey
Mascot	.Prairiewether Lewis ("Lewie")
League	Valley Baseball League (VBL)
President/Gene	ral ManagerChesley Mullins
Vice President/S	Secretary Nick Cafferillo
Treasurer	Jud Foster

STADIUM

Home Stadium	. Charlottesville High School
Capacity	
Dimensions	LF-320, CF-385, RF-290

COACHING STAFF

Head Coach	Randy Tomlin
Alma Mater	Liberty, 1988
Year with Charlottesville.	1st
Assistant Coach	Scott Stricklin
Alma Mater	Kent State, 1993
Year with Charlottesville.	1st
Assistant Coach	Kenny Towns
Alma Mater	Virginia, 2015
Year with Charlottesville.	1st
Pitching Coach	Adam Dofflemyer
Alma Mater	Lynchburg, 2022
Year with Charlottesville.	1st
Assistant Coach	Coy Tomlin

PROGRAM HISTORY

First Season2015
All-Time Record (9+ seasons). 242-160 (.602)
VBL Championships 3 (2017, 2019, 2022)
Finals Appearances5 (2017-19, 2022-23)

MEDIA INFO

X/Twitter	@CvilleTomSox
Instagram	@cvilletomsox
-	@CvilleTomSox
YouTube	@TomSoxTV
	@cvilletomsox
Website	TomSox.org
Primary Contact	David Argo
	david@tomsox.org
	(434) 962-4704
	(.) ••=•.

ninth and tenth times this season. Charlottesville leads the season series 5-3.

- Culpeper has won the last three meetings in the series, their longest win streak in series history. Two of their three wins, however, came after Charlottesville clinched the division championship and made some significant lineup changes.
- Four of the eight games this season have been decided by one run, including Monday's contest in Culpeper. Monday's game was called due to inclement weather after six innings despite Charlottesville scoring four runs in the top of the seventh.
- Charlottesville outscored Covington by an average of four runs per game in their five wins on the year. The Cavaliers outscored the 'Sox by an average of two.
- Charlottesville will face Culpeper in the postseason for the first time. Culpeper is in only their second year as an organization and collected their first playoff win in program history on Thursday.

COLBY JACKS:

- Colby Wallace clinched the Valley League's batting title for the regular season after finishing the year with a .370 average. His average was six points better than Strasburg's Connor Chisholm, who finished second.
- Wallace is not the first East Carolina hitter to rank among Charlottesville's best. Thomas Francisco, who was drafted in 2021, and Carter Cunningham, a '24 draftee, own two of Charlottesville's three best single-season batting averages - .409 and .404, respectively.
- With eight more at-bats in order to qualify, Wallace will sit fifth on that list.
- In addition to his outstanding average, Wallace leads Charlottesville in on-base percentage (.464, 5th in VBL) and ranks among the team's best in slugging percentage (.489, 3rd), runs (21, T-4th), doubles (6, T-2nd), and walks (15, 5th).

MEN ON THE MOUND:

- Charlottesville completed the regular season as the Valley's best pitching team, ranking as the league's best in ERA (3.87), opponent batting average (.216), and WHIP (1.38).
- They also rank among the league's best in strikeouts per nine (9.3, 5th), walks per nine (5.1, 5th), and strikeouts per walk (1.8, 3rd).
- Due to innings requirements, no Tom Sox pitchers qualified for the regular season ERA title. If Charlottesville's top starters did, Bobby Olsen would lead the league in ERA (1.42 in 19 innings) and Chase Stryker would rank second (2.28 in 27.2 innings). James Hays would rank third with a 3.28 ERA in 24.2 innings.

SCOUTING THE CAVS:

 Culpeper enters this series as the third seed in the South Division. They defeated the two-seed Harrisonburg Turks 9-4 in Thursday's wild-card game.

- Culpeper finished the regular season with an even 20-20 record. They finished the season 11th in the league in batting average (.247) and sixth in ERA (5.38).
- Culpeper's 35 home runs tied for the league regular season lead, along with Strasburg.
- Division III player of the year Connor Maryniak led Culpeper's qualifying batters with a .337 average, which ranked seventh in the league. Jon Howard's six home runs tied for the fourth-best mark in the league.
- Brok Eddy led Culpeper's qualifying arms with a 4.59 ERA in 33.1 innings. Carter Rasmussen led the league with 47 strikeouts on the year.
- The 'Cavs swept the most recent South Player of the Week honors, with Bryce Demory (8-for-25, 4 HR, 11 RBI) and William Wian (11 IP, 1 ER, 13 K) taking home player and pitcher of the week honors, respectively.

ALL-STARS AND PROSPECTS, OH MY!

- Tom Sox represented a solid core of the rosters for both the VBL's NACSB Prospect Games roster, who competed on June 24, and the South division All-Star roster, which faced the North on June 30's game.
- Included on the prospect games roster were pitchers **Daniel Powell**, **Ethan Sutton**, and **Ryan Grzesiak** alongside position players **Cade Belyeu** (who could not compete due to an injury) and **Colby Wallace**. The VBL fell 12-10 to the NYCBL.
- The All-Star roster included position players Johnnie Lopez, Robbie Lavey, and Ethan Gibson alongside pitchers Daniel Powell and Ayden Alexander. Alexander took the spot of Marco Levari, who was unable to participate after hitting his innings limit.
- Head Coach **Randy Tomlin** served as the manager for both squads, courtesy of Charlottesville having the South's best record through the respective selection dates.

TITLETOWN:

- The Tom Sox have been the Valley's most successful team since winning their first title in 2017.
- The 'Sox have appeared in all but one championship series since '17 (2021) and have won the league title in three of those six years.
- Charlottesville's 190-99 record since the start of the 2017 season is the best in the VBL.
- Charlottesville's six championship appearances and three titles since 2017 are both the most in the VBL over that span. They are tied with Strasburg in both titles won and championship appearances if including the entirety of Charlottesville's nine seasons of existence.
- The Tom Sox have won the league title in alternating seasons since their first title in 2017.

ERA

Opponent BA

Walks per 9 IP

Strikeouts per 9 IP

Strikeouts per Walk

WHIP

Fielding Pct.

Errors

ERA

Innings Pitched

Wins

Saves

Walks

Strikeouts

Opponent BA

Min: 0.8 IP/team game | Average stats include active players only

Charlottesville

3.87 - 1st

216 - 1st

5.1 - 5th

9.3 - 4th

1.8 - 3rd

1.38 - 1st

943 - Last

76 - Last

Charlottesville

T. Booton (28.1)

None qualify

2 tied (4)

D. Powell (5)

None qualify

None qualify

C. Stryker (28)

VALLEY LEAGUE PLAYOFFS

SOUTH DIVISION	1 Charlottesville (26-13)		
2 Harrisonburg (22-17) 4	Best of Three		
July 25 - 7:30 PM	3 Culpeper (21-20)		
3 Culpeper (20-20) 9			VBL Champion
		Best of Three	
	1 Purcellville (26-14)		
NORTH DIVISION			
	Best of Three		
2 Strasburg (23-17) 6	1		
July 25 - 7 PM	2 Strasburg (24-17)		
3 Winchester (20-20) 2			

TALE OF THE TAPE

OFFENSE (VBL RANK) DEFENSE (VBL RANK)

.63 - T-7th

DEFENSE

B. Eddy (4.59)

T. Smith (4)

R. Kroepel (3)

B. Eddy (10)

B. Eddy (.197)

C. Rasmussen (39.0)

C. Rasmussen (47)

Culpeper

		(
Culpeper		Charlottesville	Culpeper
.247 - 11th	Batting Avg.	.272 - 3rd	5.38 - 6th
.733 - 7th	OPS	.811 - 2nd	.254 - 7th
6.2 - 7th	Runs/Game	7.4 - 3rd	5.5 - 6th
51 - 9th	Doubles	64 - 5th	8.5 - 8th
35 - T-1st	Home Runs	24 - 5th	1.5 - 7th
4.3 - 11th	Walks/Game	6.3 - 2nd	1.63 - T-7t
8.6 - 10th	Strikeouts/Game	8.0 - 6th	.948 - 9th
89-107 (.832)	Stolen Bases-Att. (Pct.)	58-70 (.829)	73 - 9th

TEAM LEADERS (REG. SEASON)

		OFFENSE
Culpeper		Charlottesville
C. Maryniak (.337)	Batting Avg.	C. Wallace (.370)
C. Maryniak (.955)	OPS	C. Wallace (.953)
J. Howard (28)	Runs	E. Gibson (34)
2 tied (21)	RBI	R. Lavey (22)
J. Howard (8)	Doubles	R. Wynn (7)
J. Howard (6)	Home Runs	2 tied (5)
J. Howard (19)	Walks	E. Gibson (28)
R. Storey (21)	Stolen Bases	E. Gibson (10)

Min: 2.7 PA/team game | Average stats include active players only

MEDIA INFORMATION

COMMUNICATIONS: Media Director David Argo handles communications for the Charlottesville Tom Sox. For any questions, interviews, or requests, contact David at david@tomsox.org or (434) 962-4704.

INTERVIEWS: All interviews must be arranged with prior notice by contacting David Argo. Most interviews will take place prior to and during batting practice on game days. 24 hours of advance notice is appreciated.

ADMISSION: Media should mention their affiliation at the gate to receive free admission.

FACILITIES: The Tom Sox are unable to provide a standard press box for coverage. Print media are encouraged to cover the game from atop the press box or in the stands. Cameras are allowed throughout the stadium.

LIVE STATS: The Valley League's live statistics are powered by Pointstreak. Access all live VBL games at bit.ly/VBLLiveStats.

WATCH & LISTEN: All Tom Sox home and away games are available to view live by visiting the <u>Charlottesville Tom Sox Facebook</u> page. Home games are also available on Tom Sox TV on YouTube. Audio-only streams are available on the Valley Baseball League Audio Network at bit.ly/VBLAudio.

FOLLOW THE SOX: The most up-to-date team information is located on the team's official social media accounts. @CvilleTomSox.



WATCH MORE: The Tom Sox TV YouTube channel provides an inside look into Tom Sox baseball. Check out more at bit.ly/tomsoxtv.

AROUND THE LEAGUE

VALLEY LEAGUE STANDINGS (REG. SEASON) NORTH

W-L	PCT.	LAST 10	STREAK
26-14	.650	8-2	L1
23-17	.575	4-6	W1
20-20	.500	7-3	W1
20-20	.500	7-3	L1
16-24	.400	3-7	L3
15-25	.375	1-9	W1
	26-14 23-17 20-20 20-20 16-24	26-14 .650 23-17 .575 20-20 .500 20-20 .500 16-24 .400	26-14 .650 8-2 23-17 .575 4-6 20-20 .500 7-3 20-20 .500 7-3 16-24 .400 3-7

SOUTH	VIR	GINIA		
	W-L	PCT.	LAST 10	STREAK
1. Charlottesville	26-13	.667	5-5	L3
2. Harrisonburg	22-17	.564	3-7	W1
3. Culpeper	20-20	.500	7-3	L1
4. Covington	20-20	.500	6-4	W1
5. Staunton	17-23	.425	5-5	W1
6. Waynesboro	14-26	.350	3-7	L4

TONIGHT'S MATCHUPS

	Time
2 Strasburg vs 1 Purcellville (North)	7 ET
3 Culpeper vs 1 Charlottesville (South)	7 ET

SOUTH DIV. PLAYERS OF THE WEEK

Cade Belyeu (CHL), Ryan Cleary (WG)..... 6/10 J. Toberman (CL), L. Hatcher (HT), E. Sutton (CHL). 6/17 Bentley Yeatts (WG), Carter Rasmussen (CULP). 6/25 AJ Wenrich (SB), Brok Eddy (CULP)7/2 Jack Cannizzaro (HT), Bobby Olsen (CHL). 7/9 Chris Katz (HT), Hudson Rowan (HT)...... 7/16 Bryce Demory (CULP), William Wian (CULP). 7/23

LAST MEETING

Culpeper 2, Charlottesville 1 (6 innings) Jul 22, 2024 at Culpeper, VA (Culpeper County HS)

3	0		
	0	1	0
2	0	1	0
3	0	0	0
2	1	1	0
3	0	0	0
2	0	0	1
3	0	0	0
2	0	1	0
2	0	0	0
22	1	4	1
	3 2 3 2 3 2 3 2 2 2	3 0 2 1 3 0 2 0 3 0 2 0 3 0 2 0 2 0 2 0 2 0 2 0	$\begin{array}{c ccccccccccccccccccccccccccccccccccc$

PITCHING		IP	Н	R	ER	BB	SO
Chase Stryker	L, 3-2	3.1	2	2	2	3	3
Ryan Grzesiak		2.2	2	0	0	0	3
Totals		6.0	4	2	2	3	6



VBL PLAYOFF HISTORY

2015 PLAYOFFS - PLAY-IN

at 4 Staunton

at Covington	L	5-6

2021 PLAYOFFS - SOUTH SEMIS

4 Waynesboro	L	1-3
at 4 Waynesboro	L	3-6

2017 PLAYOFF	'S - SOUTH	SEMIS
4 Staunton	W	11-2

W

	44.0	
	11-2	ve 4 Covington 1
1	10 5	vs 4 Covington-1
	10-5	vs 4 Covington-2
		VS 4 COVINGION-2

2017 PLAYOFFS - SOUTH CHAMP

3 Waynesboro	W	7-2
at 3 Waynesboro	W	3-2

2017 PLAYOFFS - VBL CHAMP

3 Strasburg	L	7-9
at 3 Strasburg	W	11-5
3 Strasburg	W	2-1

2022 PLAYOFFS - SOUTH SEMIS

vs 4 Covington-1	W	13-2
vs 4 Covington-2	W	6-2
Doubleheader played	in Harrisonburg, VA	

2022 PLAYOFFS - SOUTH CHAMP

at 2 WaynesboroW5-4at 2 WaynesboroW13-4First game played as a Charlottesville home
game in WaynesboroHome

2022 PLAYOFFS - VBL CHAMP

at 1 Woodstock	W	7-1
1 Woodstock	W	6-2

2018 PLAYOFFS - SOUTH SEMIS

3 Waynesboro	W	4-2
at 3 Waynesboro	L	7-12
3 Waynesboro	W	3-2 (11)

2018 PLAYOFFS - SOUTH CHAMP

7-6

at 1 Covington	W
----------------	---

2018 PLAYOFFS - VBL CHAMP

3 New Market	L	4-16
at 3 New Market	L	5-8

2019 PLAYOFFS - SOUTH SEMIS

3 Covington	W	9-4
at 3 Covington	L	9-12
3 Covington	W	10-5

2019 PLAYOFFS - SOUTH CHAMP

4 Staunton	L	1-3	
at 4 Staunton	W	9-7 (10)	
4 Staunton	W	10-2	

2019 PLAYOFFS - VBL CHAMP

at 1 Strasburg	W	11-8
1 Strasburg	W	4-1

2023 PLAYOFFS - FIRST RD

8 Front Royal	L	6-17
at 8 Front Royal	W	11-1
8 Front Royal	W	4-2

2023 PLAYOFFS - SEMIFINALS

4 Strasburg	L	6-8	
at 4 Strasburg	W	11-9 (10)	
4 Strasburg	W	6-3	

2023 PLAYOFFS - VBL CHAMP

2 Harrisonburg	L	2-7
at 2 Harrisonburg	L	5-9

Numbers preceding team names are indicative of team seeds in their respective divisions. In 2023, the top eight teams were seeded without divisions.

				ACI	IVE	ROSTER	
No.	Name	Pos.	B/T	Ht.	Wt.	Year	Hometown/School
1	Chase Stryker	RHP	R/R	6'0"	190	Sophomore	Summerville, S.C./Coastal Carolina
2	Ryan Wynn	INF	R/R	6'0"	190	Sophomore	Douglasville, Ga./Wofford
3	Nick Parham	SS/2B	L/R	6'0"	190	Sophomore	Asheville, N.C./East Carolina
6	Bobby Olsen	RHP	R/R	6'0"	205	Senior	Boyd, Tex./Nebraska
9	James Nunnallee	OF	L/R	6'0"	175	Freshman	Aldie, Va./Virginia
10	Ayden Alexander	LHP	L/L	6'0"	195	Sophomore	Hamburg, N.J./George Washington
11	Jack McMullan	С	R/R	6'1"	200	Sophomore	Earlysville, Va./Liberty
12	Palmer O'Beirne	LHP	L/L	6'3"	195	Junior	Cutchogue, N.Y./State College of Florida
13	Thomas Whelan	RHP	R/R	6'2"	190	Sophomore	Monroe, N.C./Davidson
14	Kaegan Costa	С	R/R	5'11"	190	Sophomore	Palmyra, Va./Paul D. Camp CC
15	Cooper Blauser	3B/SS	R/R	6'1"	187	Junior	Johns Creek, Ga./Jacksonville State
16	Daniel Powell	RHP	R/R	6'3"	195	Sophomore	Roswell, Ga./Kennesaw St.
17	Landon Abrahamson	RHP	R/R	6'2"	215	Junior	Charlottesville, Va./Dallas Baptist
22	Will Pearson	RHP	R/R	6'2"	175	Senior	Athens, Ga./Georgia
23	Isaac VanderWoude	SS/CF	L/R	6'0"	185	Freshman	St. John, Ind./Virginia
24	Colby Wallace	UTL/INF	R/R	6'2"	215	Sophomore	Biscoe, N.C./East Carolina
25	Garrett Mason	RHP	R/R	6'3"	225	Sophomore	Henrico, Va./Virginia Tech
27	Sam Mummau	INF	R/R	6'0"	185	Sophomore	Palm Harbor, Fla./Florida
28	Dean Mihos	UTL	R/R	5'9"	165	Junior	Chester Springs, Pa./Coastal Carolina
30	Robbie Lavey	C/1B	L/R	6'1"	200	Sophomore	Oakton, Va./George Washington
31	Ethan Gibson	INF	R/R	6'0"	190	Sophomore	Abingdon, Va./Virginia Tech
33	Nathan Fink	OF	R/R	6'4"	225	Junior	Charlottesville, Va./Florida Southwestern
34	Ryan Grzesiak	RHP	R/R	6'6"	200	Junior	Chantilly, Va./Florida SouthWestern
35	Caden Ferraro	LHP/1B	L/L	6'2"	215	Sophomore	Pearland, Tex./Blinn
37	Trevor Booton	RHP	R/R	6'4"	220	Sophomore	LaGrange, Ga./Auburn
40	Dean Kampschror	LHP	L/L	6'5"	225	Senior	Falls Church, Va./Virginia
42	James Hays	RHP	L/R	6'2"	230	Sophomore	Hawkinsville, Ga./Georgia
43	Frank Menendez	LHP	L/L	6'1"	225	Sophomore	Miami, Fla./Florida
44	Brett Gastman	LHP	R/L	6'1"	208	Senior	Little Rock, Ark./Charleston Southern
46	Ryan Hanks	RHP	R/R	6'1"	210	Junior	Spring, Tex./Blinn

COACHING STAFF

HEAD COACH: 38 Randy Tomlin (1st season, 26-13) ASSISTANT COACH: 41 Scott Stricklin (1st) ASSISTANT COACH: 5 Kenny Towns (1st) ASSISTANT COACH: 20 Adam Dofflemyer (1st) ASSISTANT COACH: 29 Coy Tomlin (1st)

PRONOUNCIATION GUIDE

Landon	AYE-bruh-ham-	Sam Mummau	moo-MAW
Abrahamson	sin	James Nunnallee	none-uh-lee
Trevor Booton	bootin	Palmer O'Beirne	oh-BURN
Ryan Grzesiak	GRAY-shack	James Vander-	VAN-der-wood
Dean	CAMP-shure	Woude	
Kampschror		Thomas Whelan	WAY-lenn
Dean Mihos	mee-HOHS		





PITCHER NOTES

3-2, 0 SV, 2.28 ERA, 28 K, 10 BB, 27.2 IP

Emerged as Charlottesville's top long reliever before transitioning into a starting role, working to the lowest ERA among players with 3+ starts

- Tossed at least 1.2 innings in 8 of 10 games
 Struck out three in 3.1 innings at Harrisonburg, walking none (6/12)
- Picked up the win in relief vs Covington, striking out three (6/18)
- Delievered in emergency relief appearance vs Waynesboro, allowing no ER, no walks, and striking out career-high seven in 4.2 IP (6/28)
- First start of season against Culpeper, allowing a run in four innings (7/6)
- 5 punchouts in 4.2 innings vs Waynesboro (7/17)

SEASON HIGHS

INNINGS: 4.2 (2x) HITS ALLOWED: 5 (7/17 vs Waynesboro) ER ALLOWED: 2 (7/22 at Culpeper) BB ALLOWED: 3 (2x) STRIKEOUTS: 7 (6/28 vs Waynesboro) BATTERS FACED: 20 (7/17 vs Waynesboro) PITCHES: 73 (7/17 vs Waynesboro)



6 BOBBY Olsen							
POS	HT	WT	B/T	YR			
RHP	6'0"	205	R/R	SR.			
NEBF Boyd	aska , tex.						
$\rightarrow \rightarrow$	$\rightarrow \rightarrow$	$\rightarrow \rightarrow \rightarrow$	$\rightarrow \rightarrow$	$\rightarrow \rightarrow \rightarrow$			
LAST APPEARANCE 7/21 at Covington							
INHERITED/SCORED							

2/0

WT B/T

LAST APPEARANCE

7/20 vs Culpeper

INHERITED/SCORED 8/3

WT B/T

STATE COLLEGE OF FLORIDA

LAST APPEARANCE

7/9 vs Covington (start)

INHERITED/SCORED

0/0

YR

12 PALMER

O'BEIRNE

CUTCHOGUE, N.Y.

POS HT

YR

10 AYDEN

POS HT

ALEXANDER

GEORGE WASHINGTON

1 CHASE

STRYKER

COASTAL CAROLINA

WT B/T

LAST APPEARANCE

7/22 at Culpeper (start)

INHERITED/SCORED

8/2

YR

POS HT

3-0, 1 SV, 1.42 ERA, 24 K, 7 BB, 19.0 IP

Team veteran after playing for the VBL Champion Tom Sox in 2022, finishing the season with a 3.63 ERA in 22.1 innings ... Committed to Villanova

- Earned first win in season debut at Culpeper, tossing 0.1 IP and just three pitches (6/19)
- Season-high 6 strikeouts to earn third win at Harrisonburg (7/2)
- Named VBL Pitcher of the Week on July 9 after after nine scoreless innings with nine strikeouts
- Made first start at Staunton, tossing four scoreless frames (7/7)
- Earned first save in resumed game vs Covington (7/9), striking out six in three innings

SEASON HIGHS

INNINGS: 5.0 (7/2 at Harrisonburg) HITS ALLOWED: 6 (7/13 at Harrisonburg) ER ALLOWED: 2 (6/22 at Staunton) BB ALLOWED: 3 (7/7 at Staunton) STRIKEOUTS: 6 (2x) BATTERS FACED: 19 (7/13 at Harrisonburg) PITCHES: 66 (7/13 at Harrisonburg)



2-0, 1 SV, 3.86 ERA, 7 K, 5 BB, 14.0 IP

One of Charlottesville's most reliable relievers through June ... Named VBL All-Star replacement on 6/27 ... Appeared sparingly through July

- Scoreless debut at Staunton (5/31)
- 1.1 scoreless innings at Culpeper (6/7)
- Four strikeouts in two innings at Harrisonburg (6/12)
- Earned first win following pair of scoreless frames vs Culpeper (6/14)
- Two more scoreless innings against Harrisonburg, earning second win (6/21)
- Season-high three innings vs Culpeper (7/20)

SEASON HIGHS

INNINGS: 3.0 (7/20 vs Culpeper) HITS ALLOWED: 2 (3x) ER ALLOWED: 2 (2x) BB ALLOWED: 2 (7/20 vs Culpeper) STRIKEOUTS: 4 (6/12 at Harrisonburg) BATTERS FACED: 14 (7/20 vs Culpeper) PITCHES: 44 (7/20 vs Culpeper)



2-1, 0 SV, 5.57 ERA, 16 K, 10 BB, 21.0 IP

Appeared in both a starter and reliever role for the 'Sox, making four starts and three relief stints ... Two starts over five innings

- Made debut in season-opener at Staunton, allowing three runs and saddling the loss (5/31)
- Worked well in first start, tossing season-high 5.1 IP and struck out four, allowing only one run (6/19)
- Earned first win in rain-shortened start at Covington, tossing 3.2 innings and allowing a run (6/26)
- Season-high six strikeouts in five innings vs Covington, allowing one hit and no runs (7/9)

SEASON HIGHS

INNINGS: 5.1 (6/19 at Culpeper) HITS ALLOWED: 7 (7/2 at Harrisonburg) ER ALLOWED: 5 (7/2 at Harrisonburg) BB ALLOWED: 2 (3x) STRIKEOUTS: 6 (7/9 vs Covington) BATTERS FACED: 19 (6/19 at Culpeper) PITCHES: 75 (6/26 vs Covington)





13 THOMAS WHELAN						
	HT 6'2"					
DAVIDSON MONBOE N.C.						

LAST APPEARANCE 6/21 at Covington

> **INHERITED/SCORED** 3/3

> > WT B/T

LAST APPEARANCE

7/19 vs Covington

INHERITED/SCORED

9/1

KENNESAW STATE

17 LANDON

DALLAS BAPTIST

22 WILL

POS HT

GEORGIA

ATHENS, GA.

PEARSON

POS HT

ABRAHAMSON

WT B/T

LAST APPEARANCE 7/20 vs Culpeper (start) **INHERITED/SCORED** 0/0

WT B/T

LAST APPEARANCE 7/20 vs Culpeper **INHERITED/SCORED** 9/2

YR

YR

ROSWELL, GA.

POS HT

PITCHER NOTES

0-1, 0 SV, 5.12 ERA, 19 K, 16 BB, 19.1 IP

- Worked in starter, long relief, and short relief roles · Made debut against Culpeper, tossing three
- scoreless frames (6/1) • Made first start of summer against Staunton, allowing a run across four innings with three punchouts (6/23)
- Three-straight three-strikeout games (6/9-6/23)
- Season-high four strikeouts in four innings at Covington (7/21)

SEASON HIGHS

INNINGS: 4.0 (2x) HITS ALLOWED: 5 (2x) ER ALLOWED: 4 (7/1 at Harrisonburg) BB ALLOWED: 4 (2x) STRIKEOUTS: 4 (7/21 at Covington) BATTERS FACED: 18 (7/21 at Covington) PITCHES: 66 (6/1 vs Culpeper)



16 DANIEL	1-1, 5 SV, 1
POWELL	Earned role as
POWLLL	tied for league

YR

team's primary closer with five saves, lead ... Named to roster for VBL All-Star game and NACSB Prospect Games, becoming only 'Sox player on both ... T-3rd-most saves in team history

1.65 ERA, 20 K, 11 BB, 16.1 IP

- Two innings to secure save at Staunton (6/13)
- · Season-high three strikeouts at Covington, earning first win (6/16)
- Tallied a pair of strikeouts at Culpeper for second save (6/19)
- Two scoreless frames against Harrisonburg, striking out a trio (6/21)
- Pair of 1+ inning, four-strikeout outings (7/6-7/11)

SEASON HIGHS

INNINGS: 2.1 (7/11 vs Harrisonburg) HITS ALLOWED: 2 (2x) ER ALLOWED: 2 (7/2 at Harrisonburg) BB ALLOWED: 3 (7/6 vs Culpeper) STRIKEOUTS: 4 (2x) BATTERS FACED: 12 (7/11 vs Harrisonburg) PITCHES: 51 (7/11 vs Harrisonburg)



0-1, 0 SV, 9.00 ERA, 10 K, 7 BB, 5.0 IP

Played high school ball at nearby Western Albemarle & Miller School ... Appeared primarily in a back-end relief role on the summer

- Scoreless inning at Waynesboro (6/8)
- Struck out the side at Harrisonburg (6/12) Season-high four punchouts in pair of scoreless • innings at Waynesboro (6/20)
- Started vs Culpeper, striking out two and allowing a pair of earned runs in an inning (7/20)

SEASON HIGHS

INNINGS: 2.0 (6/20 at Wavnesboro) HITS ALLOWED: 3 (6/20 at Waynesboro) ER ALLOWED: 2 (2x) BB ALLOWED: 3 (7/20 vs Culpeper) STRIKEOUTS: 4 (6/20 at Waynesboro) BATTERS FACED: 8 (6/20 at Waynesboro) PITCHES: 30 (6/20 at Waynesboro)



0-0, 0 SV, 2.45 ERA, 14 K, 8 BB, 14.2 IP
--

Reliable arm out of the 'pen ... Worked primarily in a mid-inning relief role ... Committed to Iowa

- · Allowed a run and struck out a pair in debut inning at Culpeper (6/7)
- 2.1 scoreless innings vs Culpeper, stranding the bases loaded (6/14)
- Since June 11, has allowed one earned run in last 13 innings

SEASON HIGHS

INNINGS: 2.1 (6/14 vs Culpeper) HITS ALLOWED: 3 (6/11 vs Covington) ER ALLOWED: 2 (6/11 vs Covington) BB ALLOWED: 3 (7/20 vs Culpeper) STRIKEOUTS: 2 (4x) BATTERS FACED: 12 (7/20 vs Culpeper) PITCHES: 45 (7/20 vs Culpeper)



PITCHER NOTES



	b/t R/R	
Caro De, N.C		

LAST APPEARANCE 7/21 at Covington (start)

INHERITED/SCORED

WT B/T

LAST APPEARANCE
 7/20 vs Culpeper
 INHERITED/SCORED
 4/0

WT B/T

FLORIDA SOUTHWESTERN

LAST APPEARANCE

7/22 at Culpeper

INHERITED/SCORED

YR

YR

25 GARRETT

MASON

POS HT

VIRGINIA TECH

HENRICO, VA.

34 RYAN

POS HT

CHANTILLY, VA.

GRZESIAK

1-1, 0 SV, 6.00 ERA, 7 K, 9 BB, 6.0 IP

Two-way player ... Dependable arm out of the bullpen

- Season debut against Covington, tossing a scoreless inning (6/18)
- Struck out three and walked three in inning at Staunton (6/22)
- Earned first win in walk-off victory against Waynesboro (6/28)
- Made first start at Covington, taking the loss (7/21)

SEASON HIGHS

INNINGS: 2.0 (7/21 at Covington) HITS ALLOWED: 3 (7/21 at Covington) ER ALLOWED: 2 (7/21 at Covington) BB ALLOWED: 3 (2x) STRIKEOUTS: 3 (6/22 at Staunton) BATTERS FACED: 12 (7/21 at Covington) PITCHES: 44 (7/21 at Covington)



0-0, 0 SV, 3.38 ERA, 6 K, 3 BB, 5.1 IP

Four appearances in July after making just two in June ... mid-inning cleanup reliever ... Has not walked a batter since his debut

- Walked three and allowed a run in debut against Waynesboro (6/2)
- Stranded pair of inherited runners in relief of injured Roldan (6/28)
- Two straight two-strikeout games (7/18-7/20)

SEASON HIGHS

INNINGS: 1.1 (7/18 at Culpeper) HITS ALLOWED: 2 (7/20 vs Culpeper) ER ALLOWED: 1 (2x) BB ALLOWED: 3 (6/2 vs Waynesboro) STRIKEOUTS: 2 (2x) BATTERS FACED: 6 (2x) PITCHES: 28 (6/2 vs Waynesboro)



1-0. 1 SV. 2.30	ERA, 20 K, 12 B	B. 15.2 IP
,		

Worked as one of team's most trusted relievers, being inserted into multiple high-leverage spots ... Named to VBL Prospect Games roster ... 9 of 11

- appearances have been scoreless
- Scoreless inning in debut vs Staunton (6/6)
- 2.1 scoreless frames against Covington, striking out four and earning first save (6/11)
- Struck out the side in relief vs Covington (6/18)
- Three strikeouts in two scoreless innings at Harrisonburg (7/13)
- Season-high 2.2 innings prior to rain postponement at Culpeper (7/22)

SEASON HIGHS

INNINGS: 2.2 (7/22 at Culpeper) HITS ALLOWED: 2 (3x) ER ALLOWED: 3 (7/7 at Staunton) BB ALLOWED: 4 (6/21 vs Harrisonburg) STRIKEOUTS: 4 (6/11 vs Covington) BATTERS FACED: 10 (6/21 vs Harrisonburg) PITCHES: 41 (6/21 vs Harrisonburg)



	CAE RRA			
		WT 215		
ear	N Land, '	TEX.		

LAST APPEARANCE
 7/19 vs Covington
 INHERITED/SCORED

2/0

0-1, 0 SV, 3.00 ERA, 3 K, 1 BB, 3.0 IP

Two-way player, primarily as everyday first baseman ... JUCO All-American at Blinn JC ... Two appearances in high-leverage spots on season

- Pitching debut in extra innings at Staunton, allowing one earned run and striking out three across two innings (7/7)
- Scoreless inning vs Covington (7/19)

SEASON HIGHS

INNINGS: 2.0 (7/7 at Staunton) HITS ALLOWED: 2 (7/7 at Staunton) ER ALLOWED: 1 (7/7 at Staunton) BB ALLOWED: 1 (7/7 at Staunton) STRIKEOUTS: 3 (7/7 at Staunton) BATTERS FACED: 9 (7/7 at Staunton) PITCHES: 37 (7/7 at Staunton)



		TRE OTC	VOI DN	5	
	POS Rhp		WT 220	B/T R/R	
	AUBU Lagr/	I rn Ange,	GA.		
l '	$\rightarrow \rightarrow$	$\rightarrow \rightarrow$	$\rightarrow \rightarrow \rightarrow$	$\rightarrow \rightarrow \rightarrow$	↔↔
		LAST	APPE/	ARANC	E
	7/	/19 vs	Coving	jton (st	art)

INHERITED/SCORED

0/0

40 DEAN

POS HT

VIRGINIA

FALLS CHURCH, VA.

KAMPSCHROR

WT B/T

LAST APPEARANCE
 7/20 vs Culpeper
 INHERITED/SCORED
 7/3

YR

PITCHER NOTES

4-1, 0 SV, 5.08 ERA, 23 K, 14 BB, 28.1 IP

Emerged as a team leader on the bump, making season-high seven starts ... Tom Sox have won six of his seven starts ... Tied for second-most wins in VBL ... Did not pitch as freshman at Auburn

- Allowed two runs and struck out four in debut (6/1)
- Three hitless frames in relief at Waynesboro (6/8)
- Four scoreless innings against Waynesboro, striking out a pair (6/15)
- Consecutive four-strikeout games (6/21-6/27)
 Season-high five innings in win vs Staunton (7/14)
- Did not allow an earned run in 4 innings vs Covington (7/19)

SEASON HIGHS

INNINGS: 5.0 (7/14 vs Staunton) HITS ALLOWED: 6 (7/5 at Waynesboro) ER ALLOWED: 4 (2x) BB ALLOWED: 3 (2x) STRIKEOUTS: 4 (4x) BATTERS FACED: 20 (2x) PITCHES: 78 (7/14 vs Staunton)



0-1, 0 SV, 6.75 ERA, 3 K, 3 BB, 4.0 IP

Joined team on June 26 following Virginia's MCWS run ... Appeared primarily as a fireman reliever ... Interning in insurance sales during the summer

- 0.2 innings in debut at Harrisonburg (7/1)
- Season-high 1.2 innings at Waynesboro, allowing no runs or hits (7/5)

SEASON HIGHS

INNINGS: 1.2 (7/5 at Waynesboro) HITS ALLOWED: 2 (7/1 at Harrisonburg) ER ALLOWED: 2 (7/7 at Staunton) BB ALLOWED: 1 (3x) STRIKEOUTS: 1 (3x) BATTERS FACED: 6 (7/5 at Waynesboro) PITCHES: 17 (7/18 at Culpeper)



	42 HA	JAN Ys	IES		1 Tra 7 g
6		HT 6'2"			allo
	STET HAWI	'son Kinsvil	LE, GA		

LAST APPEARANCE

7/18 at Culpeper (start)

INHERITED/SCORED

0/0

WT B/T

LAST APPEARANCE
 7/18 at Culpeper
 INHERITED/SCORED
 5/1

YR

43 FRANK

POS HT

FLORIDA

MIAMI, FLA.

MENENDEZ

1-0, 0 SV, 3.28 ERA, 25 K, 12 BB, 24.2 IP

Transferred from Georgia to Stetson ... Started 6 of 7 games on the year ... Made massive jump in July, allowing three runs across 13.1 innings

- Four scoreless, no-hit innings to earn win in debut vs Waynesboro (6/2)
- Five strikeouts in three innings at Covington (6/16)
- Did not allow an ER in pair of relief innings vs Staunton, striking out two (6/27)
- Season-high six strikeouts at Covington (7/3)
 Turned in fantastic performance against
- Harrisonburg, tossing six scoreless innings (7/11)Tied season high with six punchouts at Culpeper

SEASON HIGHS

INNINGS: 6.0 (7/11 vs Harrisonburg) HITS ALLOWED: 5 (2x) ER ALLOWED: 3 (2x) BB ALLOWED: 4 (7/11 vs Harrisonburg) STRIKEOUTS: 6 (2x) BATTERS FACED: 21 (7/11 vs Harrisonburg) PITCHES: 79 (2x)



0-0, 0 SV, 8.10			
U-U. U SV. O. IU) ERA. O N	. / DD.	0.2 12

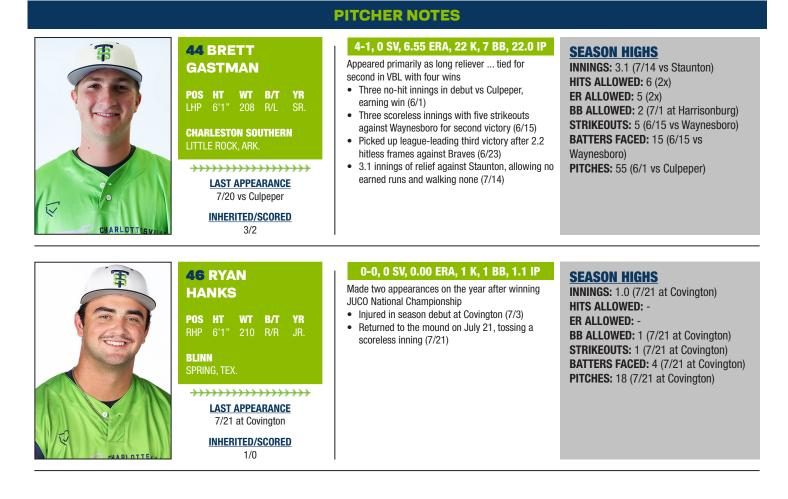
Joined Tom Sox on June 26 following Florida's run in MCWS \ldots Worked as a middle reliever for the 'Sox

- Made debut at Covington, tossing 1.1 innings (7/3)
- Season-high four strikeouts in two innings at Harrisonburg (7/13)

SEASON HIGHS

INNINGS: 2.0 (7/13 at Harrisonburg) HITS ALLOWED: 2 (7/7 at Staunton) ER ALLOWED: 2 (7/3 at Covington) BB ALLOWED: 4 (7/7 at Staunton) STRIKEOUTS: 4 (7/13 at Harrisonburg) BATTERS FACED: 11 (7/7 at Staunton) PITCHES: 47 (7/7 at Staunton)

(7/18)





2 RYAN

WYNN

POS HT

WOFFORD

3 NICK

PARHAM

EAST CAROLINA

ASHEVILLE, N.C.

9 JAMES

VIRGINIA

NUNNALLEE

POS HT WT B/T YR

HIT STREAK

REACHED BASE STREAK

WT B/T

HIT STREAK

1 Game

REACHED BASE STREAK

1 Game

POS HT WT B/T YR

HIT STREAK

REACHED BASE STREAK

YR

HITTER NOTES

.933 OPS, .351 BA, 20 RBI, 1 HR, 9 BB

Dependable bat and glove in the middle infield, leading the team among gualified players in slugging percentage (.515)

- VBL ranks: 4th, BA (.351); 3rd, SLG (.515) • Two-run home run as part of 3-for-5 night at Covington (6/16)
- 3-for-4 with three runs and double vs Covington (6/18)
- 7-game hit streak from 6/14-6/21, hit .500 w/6 RBI & 3 doubles during span
- Team-record two triples on July 13 at Harrisonburg, also doubled & drove in four runs
- Hit in 20 of 27 dames
 - T-team lead with 10 multi-hit games

SEASON HIGHS

AT-BATS: 5 (7x) HITS: 3 (4x) RBI: 4 (7/13 at Harrisonburg) **RUNS:** 3 (3x) **DOUBLES:** 1 (7x) HOME RUNS: 1 (6/16 at Covington) TOTAL BASES: 8 (7/13 at Harrisonburg)



.661 OPS, .214 BA, 13 RBI, 0 HR, 13 B	B
---------------------------------------	---

Utility player with power and speed

- · Go-ahead, two-run single in ninth at Covington (6/16)
- · First multi-hit game at Staunton, scoring pair of runs (6/22)
- Tripled at Waynesboro (7/5) .
- · Doubled twice and knocked in four runs against Covington (7/9)

SEASON HIGHS

AT-BATS: 6 (7/7 at Staunton) HITS: 2 (5x) RBI: 4 (7/9 vs Covington) **RUNS:** 2 (2x) DOUBLES: 2 (7/9 vs Covington) HOME RUNS: 0 TOTAL BASES: 4 (7/9 vs Covington)



	BI, O HR, '	

Joining Virginia as a freshman in the fall ... Selected in the 14th round of the 2024 MLB Draft by the Brewers but opted for college

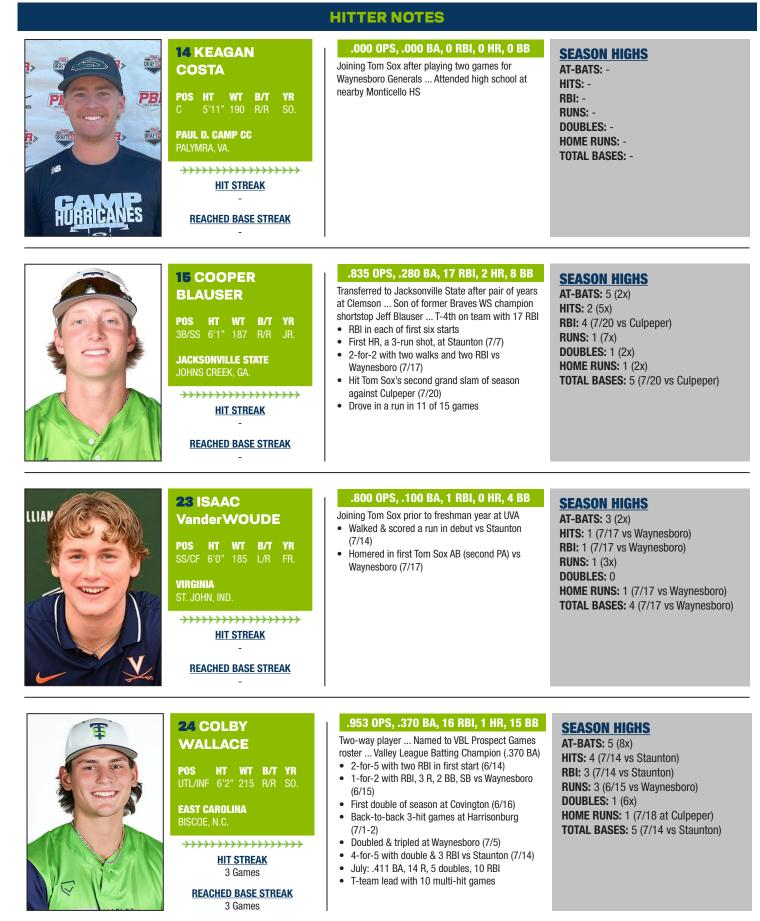
• Collected a hit in debut at Culpeper (7/18) · 1-for-3 with RBI in resumed game against

Covington (resumed 7/19)

SEASON HIGHS AT-BATS: 4 (2x)

HITS: 1 (2x) RBI: 1 (7/9 vs Covington) **RUNS:** 1 (2x) DOUBLES: 0 HOME RUNS: 0 TOTAL BASES: 1 (2x)

h	REACHED BASE STREAK 5 Games		
	11 JACK McMULLAN POS HT WT B/T YR C 6'1" 200 R/R S0. LIBERTY EARLYSVILLE, VA. HIT STREAK	 .497 OPS, .140 BA, 2 RBI, 0 HR, 7 BB Served as team's backup catcher after redshirt year at Liberty Four of six hits are doubles Played high school at nearby Miller School RBI HBP & sac fly vs Culpeper (6/1) Double off bench at Waynesboro (6/8) 6/8-6/15: 4-for-10, two doubles Pinch-hit RBI double at Harrisonburg (7/1) 1-for-2 with RBI double vs Covington (7/19) 	SEASON HIGHS AT-BATS: 4 (3x) HITS: 1 (6x) RBI: 2 (6/1 vs Culpeper) RUNS: 2 (6/8 at Waynesboro) DOUBLES: 1 (4x) HOME RUNS: 0 TOTAL BASES: 2 (4x)



<mark>\$</mark> • 12



@CvilleTomSox

5 • 13



THE LAST TIME...

A SOX BATTER...

8 AB in a gameSeth Lancaster vs Waynesboro (7/19/15)
7 AB in a game Rick Spiers at Covington (6/18/17)
6-hit gameNever
5-hit game Trey McDyre vs Strasburg (6/27/19)
4-hit game Colby Wallace vs Staunton (7/14/24)
5-run gameAidan Teel at Front Royal (7/28/23)
4-run game Martinez, Hincks, Teel at Staunton-1 (7/17/23)
6+RBI gameKyle Edwards at Front Royal (6/17/23)
5-RBI game Jake Books at Waynesboro (7/5/24)
4-RBI game Jake Books at Waynesboro (7/5/24)
3-double game Jacob Ference at Front Royal (7/28/23)
2-double gameNick Parham vs Covington (7/9/24)
Reached base 5+ timesNick Parham vs Covington (7/9/24)
3+home run gameNever
2-home run game Cade Belyeu vs Culpeper (6/1/24)
HR in consecutive ABsAidan Teel at Front Royal (7/28/23)
Grand slam Cooper Blauser vs Culpeper (7/20/24)
Back-to-back HR Henry Ford & Jacob Ference at Strasburg (8/1/23)
Back-to-back-to-back HR Never
Pinch-hit HR Gavin Miller at Culpeper (6/7/24)
Inside-the-park HR Never
2-HR inning Adam Cecere & Wyatt Langford vs Harrisonburg
(7/7/21, 5th)
3-HR inning Henry Ford, Jacob Ference, Kyle Edwards at
Strasburg (8/1/23, 9th)
2 HR in one inning Cris Perez at Staunton (7/16/15, 4th)
Walk-off home run Robbie Lavey vs Waynesboro (6/28/24, 2-run)
Walk-off Robbie Lavey vs Waynesboro (6/28/24, 2-run HR)
Hit for the cycle Never
Ground-rule double Ryan Wynn at Waynesboro (6/20/24)
4 walks in a game Ethan Gibson vs Harrisonburg (6/9/24)
4 strikeouts in a game. Nick Parham at Harrisonburg (7/2/24)
Stole home Ethan Gibson at Staunton (6/22/24)
4 stolen bases in a game. Brice Martinez at Winchester-1 (7/23/23)
3 stolen bases in a game. Kyle Edwards vs Front Royal (7/25/23)
2 HBP in a game Johnnie Lopez vs Harrisonburg (6/21/24)
2-hit inning Kalvin Alexander at Waynesboro (7/30/22, 1B & HR)
20+game hit streak Thomas Francisco (6/21-7/22/19, 23)
15+game hit streak

A SOX PITCHER....

Complete game (9 IP)Hayden McCutcheon vs Strasburg (7/7/15) Complete game (Under 9 IP)......Mark Perkins at Winchester-1 (7/23/23, 5 IP) Shutout (9 IP)......Nark Perkins at Winchester-1 (7/23/23, 5 IP) Combined Shutout (9 IP) ...Perkins & Little vs New Market (7/11/23) Combined Shutout (Under 9 IP). Trobaugh (3.1), Stryker (1.2), Levari (2.0), Grzesiak (1.0) vs Staunton (6/6/24) 10+ strikeouts in a game.. Jeremy Goins vs Strasburg (8/2/23, 10)

4-strikeout inning	Tyler McLoughlin vs Woodstock (8/3/22)
No-hitter	Never

THE SOX TEAM...

Scored 20+ runs	Never
Scored 10+ runs	11 vs Culpeper (7/20/24)
	rd at Staunton-1 (8 runs) (7/17/23)
7 runs in an inning	2nd at Waynesboro (7/5/24)
6 runs in an inning	5th vs Culpeper (7/20/24)
	15 vs Covington (7/9/24)
•	9 vs Strasburg - 6th (6/27/17)
-	
0	4th at Purcellville-1 (7/14/23)
-	
•	at Front Royal (7/28/23)
	3 at Harrisonburg (7/13/24)
-	
0	at Strasburg (6/24/15)
	at Strasburg (8/1/23)
÷	
	vs Waynesboro (6/2/24)
	vs Winchester-1 (7/9/23)
	vs Winchester-2 (6/20/21, 7 inn.)
	vs Culpeper (6/14/24, 11 inn.)
	s Harrisonburg (7/11/24, 10 inn.)
-	aynesboro-1, 6 innings (7/17/24)
	t Harrisonburg, 8 innings (7/15/22)
Biew lead in stu inning	at Covington (7/3/24, 1 run)

A SOX OPPONENT...

4 - Ike Schmidly, Staunton (7/7/24)
4 - Jaxon Dalena, Purcellville-2 (7/26/23)
Jaden Anderson, Front Royal (6/11/23)
Tomas Sanchez, Woodstock (7/22/22)
Bryce Demory, Culpeper (7/18/24, Single)
Kenneth Quijano, Winchester (6/20/21, 7 IP)
Evan Smith, Harrisonburg (6/11/22)
Fred Villarreal, Waynesboro (7/20/18, 10)
15 runs, Culpeper (7/20/24)
15 hits, Harrisonburg (6/9/24)
Staunton (6/6/24)
Winchester-1 (7/23/23)
Never



MULTI-HIT GAMES

Multiple Hit Games	2	3	4	5+	Total
Ryan Wynn	6	4	-	-	10
Colby Wallace	6	3	1	-	10
Robbie Lavey	4	3	1	-	8
x-Johnnie Lopez	4	3	-	-	7
x-Tommy Roldan	4	1	-	-	5
x-Jake Books	3	2	-	-	5
Cooper Blauser	5	-	-	-	5
Nick Parham	5	-	-	-	5
Dean Mihos	4	-	-	-	4
Ethan Gibson	3	1	-	-	4
Cale Stricklin	2	2	-	-	4
x-Cade Belyeu	4	-	-	-	4
Caden Ferraro	2	1	-	-	3
x-James Taussig	2	1	-	-	3
Sam Mummau	2	-	-	-	2
x-Gavin Miller	1	-	-	-	1
x-David Wiley	1	-	-	-	1
x-Blake Brookins	1	-	-	-	1
TEAM	59	21	2	0	82

Multiple RBI Games	2	3	4	5+	Total
x-Cade Belyeu	3	3	-	-	6
Ryan Wynn	4	-	1	-	5
x-Tommy Roldan	3	1	-	1	5
Robbie Lavey	4	-	1	-	5
Colby Wallace	3	1	-	-	4
Ethan Gibson	3	-	1	-	4
x-Johnnie Lopez	2	1	1	-	4
Cooper Blauser	1	1	1	-	3
Caden Ferraro	1	1	1	-	3
Nick Parham	1	1	1	-	3
Sam Mummau	2	-	-	-	2
x-David Wiley	1	-	1	-	2
x-Jake Books	-	1	-	1	2
Cale Stricklin	1	1	-	-	2
x-Blake Brookins	1	-	-	-	1
x-James Taussig	-	1	-	-	1
Dean Mihos	1	-	-	-	1
Jack McMullan	1	-	-	-	1
TEAM	32	12	8	2	54

MULTI-RBI GAMES

HITTING STREAKS

Hitting Streaks	Longest	Current
Robbie Lavey	8	-
x-David Wiley	7	1
x-James Taussig	7	-
Ryan Wynn	7	1
Cooper Blauser	6	-
x-Cade Belyeu	6	-
Colby Wallace	6	3
x-Jake Books	6	4
x-Johnnie Lopez	5	-
x-Tommy Roldan	5	-
Ethan Gibson	5	4
Dean Mihos	5	-
Jack McMullan	4	-
Cale Stricklin	4	-
x-Landon Bruce	4	-
Caden Ferraro	4	-
x-Gavin Miller	4	-
Sam Mummau	3	-
James Nunnallee	2	-
Nick Parham	2	-
Isaac VanderWoude	1	-
x-Matthew Sicoli	1	-
x-Blake Brookins	1	1
Nathan Fink	1	1

BIG INNINGS (5+ RUNS or 10+ BATTERS)

DATE	OPPONENT	INN	RUNS	BATTERS
5/31	at Staunton	4	6	9
6/1	Culpeper	6	5	11
6/2	Waynesboro	1	5	10
6/2	Waynesboro	3	6	10
6/2	Waynesboro	6	5	9
6/7	at Waynesboro	3	7	11
6/11	Covington	3	7	13
7/5	at Waynesboro	2	7	11
7/5	at Waynesboro	4	5	9
7/14	Staunton	4	5	9
7/17	at Waynesboro	6	5	11
7/20	Culpeper	5	6	10

REACHED BAS	E STRE	AKS
Reached Base Streaks	Longest	Current
Dean Mihos	15	-
Ethan Gibson	14	5
x-Johnnie Lopez	13	-
Ryan Wynn	12	1
Caden Ferraro	12	-
Sam Mummau	11	-
x-James Taussig	9	9
Cale Stricklin	8	8
x-Tommy Roldan	8	-
Colby Wallace	8	3
Robbie Lavey	8	-
x-David Wiley	7	1
Cooper Blauser	7	-
x-Jake Books	7	5
x-Landon Bruce	6	1
x-Cade Belyeu	6	-
x-Gavin Miller	6	-
Jack McMullan	5	-
x-Blake Brookins	5	5
Nick Parham	5	-
James Nunnallee	5	5
Isaac VanderWoude	4	-
x-Matthew Sicoli	3	2
Nathan Fink	2	2
Landon Abrahamson	2	2

COME-FROM-BEHIND WINS

DATE	OPPONENT	TRAILED (INN)	FINAL
6/1	Culpeper	1-2 (2nd)	10-3
6/14	Culpeper	1-2 (3rd)	5-4 (11)
6/15	Waynesboro	0-1 (1st)	10-2
6/19	at Culpeper	2-3 (9th)	4-3
6/21	Harrisonburg	0-1 (1st)	9-5
6/22	at Staunton	1-2 (4th)	11-5
6/28	Waynesboro	0-2 (5th)	3-2
7/2	at Harrisonburg	2-5 (3rd)	9-7
7/6	Culpeper	0-1 (2nd)	8-5
7/9	Covington	0-1 (2nd)	11-1 (8)
7/14	Staunton	0-3 (1st)	10-4

GW RUN IN 9TH OR LATER					
DATE	OPPONENT	FINAL (INN)	PLAY		
6/14	Culpeper*	5-4 (11 inn.)	Wynn - SF E8		
6/16	at Covington	6-4 (9)	Parham - 1B		
6/19	at Culpeper	4-3 (9)	Wallace - R on E9		
6/28	Waynesboro*	3-2 (9)	Lavey - 2-R HR		

*walk-off



STARTER LOG

SERIES HISTORY

IN CHARLOTTTESVILLE IN CULPEPER	-4 4-2 4-2 0-0 L3
MOST RUNS, CULPEPER	15
BIGGEST MARGIN, CULPEPER	4
LAST SHUTOUT, CULPEPER	-
LONGEST STREAK, CULPEPER 3 (7/18/24-Pr	res.)
MOST RUNS, CHARLOTTESVILLE	11
BIGGEST MARGIN, CHARLOTTESVILLE	10
LAST SHUTOUT, CHARLOTTESVILLE	-
LONGEST STREAK, CHARLOTTESVILLE 5 (6/1/24-7/6	/24)

ALL-TIME SERIES

YEAR	DATE	RESULT	SCORE	SITE
2023	6/4	W	11-1	Culpeper
2023	6/18	W	8-6	Culpeper
2023	7/2	W	11-4	Charlottesville
2023	7/12	L	7-8	Charlottesville
2024	6/1	W	10-3	Charlottesville
2024	6/7	W	10-2	Culpeper
2024	6/14	W	5-4	Charlottesville
2024	6/19	W	4-3	Culpeper
2024	7/6	W	8-5	Charlottesville
2024	7/18	L	5-6	Culpeper
2024	7/20	L	11-15	Charlottesville
2024	7/22	L	1-2	Culpeper

GAME	DEC	IP	н	R	ER	BB	K
5/31 at SB	L	1.2	3	6	4	4	3
6/1 vs CULP	-	3.0	3	2	2	2	4
6/2 vs WG	W	4.0	0	0	0	1	4
6/6 vs SB	-	3.1	1	0	0	1	8
6/7 at CULP	W	4.0	1	0	0	2	3
6/8 at WG	-	2.0	4	1	1	0	2
6/9 vs HT	-	2.1	5	3	3	1	0
6/11 vs CL	-	4.0	0	0	0	1	3
6/12 at HT	L	0.2	3	4	4	3	1
6/13 at SB	W	5.0	2	0	0	2	6
6/14 vs CULP	-	1.2	2	2	2	4	2
6/15 vs WG	-	4.0	2	1	0	1	2
6/16 at CL	-	3.0	4	3	3	2	5
6/18 vs CL	-	3.0	2	1	1	0	2
6/19 at CULP	-	5.1	2	1	1	1	4
6/20 at WG	L	2.0	4	3	1	1	0
6/21 vs HT	-	3.0	4	5	3	3	4
6/22 at SB	-	4.2	2	2	2	2	5
6/23 vs SB	-	4.0	3	1	1	1	3
6/26 at CL	W	3.2	3	1	1	2	2
6/27 vs SB	L	4.0	5	4	4	2	4
6/28 vs WG	-	0.2	1	1	0	2	0
7/1 at HT	L	3.0	5	5	4	2	1
7/2 at HT	-	3.0	7	5	5	1	1
7/3 at CL	-	3.1	3	1	1	2	6
7/5 at WG	W	2.1	6	4	4	1	4
7/6 vs CULP	-	4.0	3	1	1	3	2
7/7 at SB	-	4.0	3	0	0	3	3
7/9 vs CL	W	5.0	1	1	0	2	6
7/11 vs HT	-	6.0	3	0	0	4	2
7/13 at HT	-	4.0	6	2	1	1	5
7/14 vs SB	W	5.0	2	3	3	3	1
7/17 vs WG-1	W	4.2	5	1	1	1	5
7/18 at CULP	-	4.0	5	3	2	2	6
7/19 vs CL	W	4.0	3	1	0	0	2
7/20 vs CULP	L	1.0	0	3	2	3	2
7/21 at CL	L	2.0	3	3	2	3	2
7/22 at CULP	L	3.1	2	2	2	3	3

GAME	DEC	IP	Н	R	ER	BB	K
5/31 at SB	-	6.1	5	3	3	5	6
6/1 vs CULP	W	6.0	2	1	0	5	5
6/2 vs WG	-	3.0	2	1	1	4	1
6/6 vs SB	W	4.2	0	0	0	1	4
6/7 at CULP	-	5.0	1	2	2	2	6
6/8 at WG	W	5.0	0	0	0	4	3
6/9 vs HT	L	6.2	10	9	5	3	9
6/11 vs CL	W, SV	5.0	6	6	2	2	7
6/12 at HT	-	7.1	6	6	3	2	11
6/13 vs SB	SV	4.0	3	1	1	2	3
6/14 vs CULP	W	9.1	2	2	1	5	11
6/15 vs WG	W	5.0	3	1	1	1	6
6/16 at CL	W	6.0	3	1	1	2	9
6/18 vs CL	W	6.0	4	1	1	1	9
6/19 at CULP	W, SV	3.2	4	2	2	0	5
6/20 at WG	-	6.0	8	7	5	3	6
6/21 vs HT	W, SV	6.0	3	0	0	6	5
6/22 at SB	W	4.1	6	3	3	5	10
6/23 vs SB	W, SV	5.0	3	1	1	2	6
6/26 at CL	-	1.1	0	0	0	0	1
6/27 vs SB	-	5.0	4	3	2	5	4
6/28 vs WG	W	8.1	3	1	0	1	12
7/1 at HT	-	5.0	7	5	5	5	8
7/2 at HT	W	6.0	4	2	2	1	7
7/3 at CL	L	6.1	7	6	5	5	2
7/5 at WG	-	2.2	0	0	0	1	1
7/6 vs CULP	W, SV	5.0	5	4	2	7	6
7/7 at SB	L	6.1	9	11	10	11	7
7/9 vs CL	SV	3.0	4	0	0	0	6
7/11 vs HT	L	4.0	2	3	1	2	4
7/13 at HT	W	5.0	2	1	1	2	8
7/14 vs SB	-	4.0	2	1	0	0	3
7/17 vs WG-1	-	1.1	2	0	0	0	1
7/18 at CULP	L	4.0	4	3	3	3	6
7/19 vs CL	SV	3.0	3	0	0	2	1
7/20 vs CULP	-	8.0	12	12	9	5	5
7/21 at CL	-	6.0	5	3	3	3	6
7/22 at CULP	-	2.2	2	0	0	0	3
					_		

BULLPEN LOG



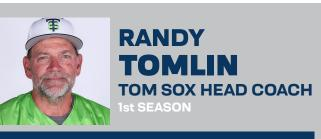
	-		_	_	-		-		_
= 1	n	LV	7	E.	R		IN	1	-
	-			_		-		<u> </u>	-

NO.	PLAYER (#)	GAME	DATE	OPPONENT	PITCHER	ON BASE	INN	OUTS	COUNT	SCORE	FINAL
	. ,				T Lizdas				2-2	4-6	
1.	Cade Belyeu (1)	'	May 31	at Staunton		2	4	2			L, 8-9
2.	Cade Belyeu (2)	2	Jun 1	Culpeper	C Rasmussen	0	1	2	0-2	0-0	W, 10-3
3.	Cade Belyeu (3)	2	Jun 1	Culpeper	B Fryman	0	7	1	2-2	9-3	W, 10-3
4.	Johnnie Lopez (1)	3	Jun 2	Waynesboro	N Berryman	0*	1	0	3-2	0-0	W, 16-1
5.	Robbie Lavey (1)	3	Jun 2	Waynesboro	C Langley	2	6	2	0-0	13-1	W, 16-1
6.	Cade Belyeu (4)	5	Jun 7	at Culpeper	B Eddy	1	1	0	2-2	1-0	W, 10-2
7.	Robbie Lavey (2)	5	Jun 7	at Culpeper	B Eddy	1	3	1	2-0	3-0	W, 10-2
8	Gavin Miller (1)	5	Jun 7	at Culpeper	B Tucker	0*	9	0	2-1	9-1	W, 10-2
9.	Ethan Gibson (1)	6	Jun 8	at Waynesboro	C Eidson	3	3	2	2-2	7-1	W, 16-1
10.	Robbie Lavey (3)	8	Jun 11	Covington	L Wilkerson	0	1	2	1-1	1-0	W, 10-6
11.	Johnnie Lopez (2)	8	Jun 11	Covington	L Wilkerson	2	3	1	0-2	4-0	W, 10-6
12.	David Wiley (1)	12	Jun 15	Waynesboro	K Freeman	2	5	2	1-0	4-1	W, 10-2
13.	Ryan Wynn (1)	13	Jun 16	at Covington	G Darner	1	1	0	0-2	0-0	W, 6-4
14.	Tommy Roldan (1)	14	Jun 18	Covington	J Vazquez	2	8	2	2-2	8-2	W, 11-2
15.	Cade Belyeu (5)	17	Jun 21	Harrisonburg	J Valchar	2	2	1	2-2	4-1	W, 9-5
16.	Johnnie Lopez (3)	18	Jun 22	at Staunton	P Glading	1	8	0	2-2	10-4	W, 11-5
17.	Robbie Lavey (4)	18	Jun 22	at Staunton	N Canterbury	0*	8	0	2-2	10-4	W, 11-5
18.	Robbie Lavey (5)^	22	Jun 28	Waynesboro	N Scott	1	9	1	0-1	1-2	W, 3-2
19.	Blake Brookins (1)	27	Jul 6	Culpeper	B Eddy	1	2	0	0-1	0-1	W, 8-5
20.	Jake Books (1)	28	Jul 7	at Staunton	T Jackson	0	1	2	3-2	0-0	L, 10-11
21.	Cooper Blauser (1)	28	Jul 7	at Staunton	T Jackson	1	4	1	1-1	1-0	L, 10-11
22.	Isaac VanderWoude (1)	33	Jul 17	Waynesboro	C Stewart	0*	3	0	0-0	0-0	W, 11-1
23.	Colby Wallace (1)	35	Jul 18	at Culpeper	B Eddy	1	1	2	2-0	0-0	L, 5-6
24.	Cooper Blauser (2)	37	Jul 20	Culpeper	T Kaltreider	3	5	2	3-2	5-10	L, 11-15

* leadoff HR

^ walk-off HR

HR BREAKDOWN										
Total HR:	24	With 0 Outs:	7							
at Charlottesville HS:	13	With 1 Out:	6							
On the Road:	11	With 2 Outs:	11							
vs RHP:	21	Solo:	8							
vs LHP:	3	2-Run:	8							
		3-Run:	6							
1st Inning:	7	Grand Slam:	2							
2nd Inning:	2									
3rd Inning:	4	Count Even:	11							
4th Inning:	2	Hitter's Count:	5							
5th Inning:	2	(1-0, 2-0, 3-0. 3-1. 2-1)								
6th Inning:	1	Pitcher's Count:	5							
7th Inning:	2	(0-1, 0-2, 1-2)								
8th Inning:	2	Full Count:	3							
9th Inning:	2									
In Extra Innings:	0	Pinch-Hit:	1							
-		Back-to-Back:	0							



RECORD: 26-13

CURRENT HEAD COACH AT LIBERTY CHRISTIAN ACADEMY

FORMER COACH FOR NATIONALS (MiLB) & LIBERTY U.

PITCHED FOR PITTSBURGH PIRATES, 1990-94

5 • 18

GAME HIGHS (TEAM)

GAME HIGHS (INDIVIDUAL)

BATTING

SUMMARY

BATTING	
At Bats:	43 - at Staunton (7/7)
	16 - vs Waynesboro (6/2)
Runs:	16 - at Waynesboro (6/8)
Hits:	16 - at Waynesboro (7/5) 15 - vs Covington (7/9)
RBI:	16 - vs Waynesboro (6/2)
	4 - vs Harrisonburg (6/9)
Doubles:	4 - vs Covington (7/9)
Triples:	3 - at Harrisonburg (7/13)
Home Runs:	3 - at Culpeper (6/7)
	21 - vs Waynesboro (6/2)
Total Bases:	21 - at Staunton (6/22)
	21 - at Harrisonburg (7/13) 13 - vs Culpeper (6/1)
Walks:	13 - at Waynesboro (6/8)
Strikeouts:	15 - at Staunton (6/13)
Sac Hits:	1 - 5 times
	2 - vs Waynesboro (6/2)
Sac Flies:	2 - at Waynesboro (7/5)
Stolen Bases:	2 - vs Staunton (7/14) 6 - vs Harrisonburg (6/9)
Hit by Pitch:	5 - vs Waynesboro (6/2)
Caught Stealing:	2 - vs Covington (6/18)
Gaugint Stealing.	14 - vs Culpeper (6/1)
Runners LOB:	14 - at Covington (7/3)
	14 - vs Harrisonburg (7/11)
Hit into DP:	4 - vs Covington (7/9)
FIELDING	
Putouts:	33 - vs Culpeper (6/14)
Assists:	20 - vs Harrisonburg (7/11)
Errors:	6 - vs Harrisonburg (6/9)
Passed Balls:	3 - vs Harrisonburg (6/9)
DPs Turned:	3 - vs Culpeper (7/6) 4 - at Staunton (7/7)
PITCHING	4 - at Staumon (1/1)
Innings Pitched:	11.0 - vs Culpeper (6/14)
Runs Allowed:	15 - vs Culpeper (7/20)
Earned Runs:	11 - vs Culpeper (7/20)
Walks Allowed:	14 - at Staunton (7/7)
Strikeouts:	15 - at Staunton (6/22)
Hits Allowed:	15 - vs Harrisonburg (6/9)
Doubles Allowed:	
	1 - at Waynesboro (7/5)
Triples Allowed:	1 - vs Staunton (7/14)
Homers Allowed:	2 - 4 times
Mal Da L	3 - at Staunton (5/31)
Wild Pitches:	3 - at Harrisonburg (7/2)
Hit Batters:	3 - vs Culpeper (7/20) 4 - vs Culpeper (7/20)

5 • 19

At Bats:	6 - 5 times
Runs:	3 - 17 times
Hits:	4 - Lavey at SB (5/31)
піі.	4 - Wallace vs SB (7/14)
RBI:	5 - Roldan vs CL (6/18)
п D I.	5 - Books at WG (7/5)
	2 - Ferraro at CL (7/3)
Doubles:	2 - Books at WG (7/5)
	2 - Parham vs CL (7/9)
Triples:	2 - Wynn at HT (7/13)
Home Runs:	2 - Belyeu vs CULP (6/1)
Total Bases:	8 - Belyeu vs CULP (6/1)
IULAI DASES.	8 - Wynn at HT (7/13)
Walks:	4 - Gibson vs CULP (6/1)
wains.	4 - Gibson vs HT (6/9)
Strikeouts:	4 - Lopez vs CULP (6/1)
ouncours.	4 - Parham at HT (7/2)
Sac Hits:	1 - 5 times
Sac Flies:	2 - Belyeu vs WG (6/2)
Stolen Bases:	2 - 6 times
Hit by Pitch:	2 - 6 times
Caught Stealing:	2 - Wallace vs WG (7/17)
	6 - Parham at CULP (6/19)
Runners LOB:	6 - Wallace vs HT (7/11)

FIELDING

15 - Stricklin at CULP (6/16)
6 - Mummau at SB (7/7)
3 - Lopez vs HT (6/9)
3 - Wallace vs HT (7/11)
3 - Lavey vs CULP (7/6)

PITCHING

Innings Pitched:	6.0 - Hays vs HT (7/11)
Runs Allowed:	7 - Gastman vs CULP (7/20)
	5 - Gastman at WG (6/20)
Earned Runs:	5 - O'Beirne at HT (7/2)
	5 - Gastman vs CULP (7/20)
Walks Allowed:	4 - 7 times
Strikeouts:	8 - Trobaugh vs SB (6/6)
Hits Allowed:	7 - O'Beirne at HT (7/2)
Doubles Allowed:	2 - 6 times
Triples Allowed:	1 - Booton at WG (7/5)
Thples Allowed.	1 - Booton vs SB (7/14)
Homers Allowed:	2 - Hays vs HT (6/9)
Wild Pitches:	2 - 5 times
Hit Batters:	2 - 5 times

OVERALL 26-13 HOME GAMES 16-4 AWAY GAMES 10-9 POSTSEASON GAMES 0-0
IN MAY0-1 IN JUNE17-4 IN JULY9-8
ON MONDAY. 0-2 ON TUESDAY. 4-0 ON WEDNESDAY 4-2 ON THURSDAY 2-4 ON FRIDAY. 6-1 ON SATURDAY. 6-1 ON SUNDAY. 4-3
IN DAY GAMES (BEFORE 6 PM)2-1 IN NIGHT GAMES24-12
IN GAME 1 OF DH1-0 IN GAME 2 OF DH1-0
AGAINST LEFTY STARTERS
IN 1-RUN GAMES
WHEN SCORING FIRST19-6WHEN SCORING IN 1st INNING16-4WHEN OPPONENT SCORES FIRST6-7
WHEN LEADING AFTER 6
WHEN LEADING AFTER 7
WHEN LEADING AFTER 8
IN EXTRA INNINGS 1-3 IN RUN-RULE GAMES 6-0 IN SHUTOUTS 2-0
WHEN SCORING 6+ RUNS
WHEN HITTING A HOME RUN
WHEN OUT-HITTING OPPONENT22-2WHEN OUT-HIT BY OPPONENT1-9WHEN HITS ARE TIED3-2
WHEN WEARING GREEN JERSEYS

OPPONENT SPLITS - BATTING



`	AVG	GP-GS	AB	R	Н	2B	3B	HR	RBI	ТВ	SLG	BB	HBP	S 0	GDP	OBP	SF	SH	SB-ATT	PO	Α	Е	FLD
Totals	.272	8	243	53	66	15	1	4	42	95	.391	50	14	50	8	.419		0		194			.942
Opponents	.219	8	233	28	51	9	0	3	25	69	.296	27	6	69	4	.311	4	3	9-12	188	66	13	.951
	AVG	GP-GS	٨R	R	н	2B	3B	HR	RBI	TR	SI C	RR	LIDD	50	CUD	NRD	CE	сп	SB-ATT	DU	٨	E	

2	3		AVU	ur-u3	AD	n		20	30	IIIN	nDI	ID	JLU	DD	HDF	30	UDF	UDF	31	311	3D-ATT	FU	A		ILD
		Totals	.240	8	262	54	63	6	2	8	47	97	.370	48	10	75	6	.372	5	1	11-12	210	74	16	.947
6		Opponents	.196	8	255	40	50	5	0	5	30	70	.275	47	13	73	2	.346	3	6	18-20	204	56	15	.945
~																									



	AVG	GP-GS	AB	R	Н	2B	3B	HR	RBI	тв	SLG	BB	HBP	S0	GDP	OBP	SF	SH	SB-ATT	PO	A	Е	FLD
Totals	.240	7	246	41	59	15	3	1	30	83	.337	43	14	71	2	.382	1	1	18-19	186	66	20	.926
Opponents	.271	7	247	50	67	14	0	3	43	90	.346	36	7	66	5	.374	4	3	8-12	189	59	12	.954

	AVG	GP-GS	AB	R	Н	2B	3B	HR	RBI	ТВ	SLG	BB	HBP	SO	GDP	OBP	SF	SH	SB-ATT	PO	Α	Ε	FLD
Totals	.273	8	278	62	76	13	1	5	49	106	.381	54	8	76	5	.399	6	2	10-13	214	69	14	.953
Opponents	.205	8	258	39	53	8	1	4	34	75	.291	49	9	76	6	.350	1	2	9-14	212	73	21	.931

	AVG	GP-GS	AB	R	Н	2B	3B	HR	RBI	тв	SLG	BB	HBP	S 0	GDP	OBP	SF	SH	SB-ATT	PO	A	Е	FLD
Totals	.348	7	207	78	72	15	4	6	69	113	.546	52	11	40	4	.493	4	1	9-14	153	53	10	.954
Opponents	.219	7	183	21	40	7	1	2	14	55	.301	21	5	47	3	.311	3	2	10-13	148	52	7	.966

OPPONENT SPLITS - PITCHING

		ERA	W-L	APP	GS	CG	SH0	SV	IP	Н	R	ER	BB	S 0	2B	3B	HR	B/AVG	WP	HB	BK	SFA	SHA
	Totals	2.78	6-2	8	8	0	0/0	3	64.2	51	28	20	27	69	9	0	3	.219	8	6	0	4	3
Texes	Opponents	6.18	2-6	8	8	0	0/0	1	62.2	66	53	43	50	50	15	1	4	.272	9	14	1	3	0



	ERA	W-L	APP	GS	CG	SHO	SV	IP	Н	R	ER	BB	S 0	2B	3B	HR	B/AVG	WP	HB	BK	SFA	SHA
Totals	3.99	5-3	8	8	0	0/0	2	70.0	50	40	31	47	73	5	0	5	.196	7	13	0	3	6
Opponents	5.29	3-5	8	8	0	0/0	1	68.0	63	54	40	48	75	6	2	8	.240	8	10	0	5	1



	ERA	W-L	APP	GS	CG	SHO	SV	IP	H	R	ER	BB	S 0	2B	3B	HR	B/AVG	WP	HB	BK	SFA	SHA
Totals	5.37	3-4	7	7	0	0/0	1	62.0	67	50	37	36	66	14	0	3	.271	7	7	1	4	3
Opponents	4.71	4-3	7	7	0	0/0	1	63.0	59	41	33	43	71	15	3	1	.240	5	14	0	1	1

C 20	1

		ERA	W-L	APP	GS	CG	SHO	SV	IP	H	R	ER	BB	SO	2B	3B	HR	B/AVG	WP	HB	BK	SFA	SHA
Į	Totals	4.29	5-3	8	8	0	1/1	2	71.1	53	39	34	49	76	8	1	4	.205	11	9	1	1	2
J	Opponents	5.09	3-5	8	8	0	0/0	2	70.2	76	62	40	54	76	13	1	5	.273	9	8	1	6	2

WAYNESBORO		ERA	W-L	APP	GS	CG	SHO	SV	IP	Н	R	ER	BB	S 0	2B	3B	HR	B/AVG	WP	HB	BK	SFA	SHA
CENTRALS	Totals	2.47	6-1	7	7	0	0/0	0	51.0	40	21	14	21	47	7	1	2	.219	6	5	0	3	2
	Opponents	14.05	1-6	7	7	0	0/0	1	49.1	72	78	77	52	40	15	4	6	.348	13	11	0	4	1



STARTING LINEUPS - BATTING ORDER	STARTING L	INEUPS -	BATTING	ORDER
----------------------------------	------------	----------	---------	-------

DATE	OPP	1	2	3	4	5	6	7	8	9	SP
5/31	at Staunton	Gibson	Roldan	Belyeu	Stricklin	Lavey	Sicoli	Lopez	McMullan	Bruce	Fix
6/1	Culpeper	Lopez	Roldan	Belyeu	Lavey	Sicoli	Gibson	Stricklin	McMullan	Santiago	Booton
6/2	Waynesboro	Lopez	Roldan	Belyeu	Lavey	Sicoli	Taussig	Gibson	Stricklin	Bruce	Hays
6/6	Staunton	Lopez	Roldan	Belyeu	Lavey	Sicoli	Taussig	Gibson	Stricklin	Mummau	Trobaugh
6/7	at Culpeper	Lopez	Roldan	Belyeu	Lavey	Gibson	Taussig	Mummau	Stricklin	Bruce	Fix
6/8	at Waynesboro	Lopez	Gibson	Belyeu	Lavey	Miller	Taussig	Mummau	Sicoli	Stricklin	Roldan
6/9	Harrisonburg	Lopez	Gibson	Roldan	Belyeu	Miller	Wynn	Sicoli	Stricklin	Bruce	Hays
6/11	Covington	Gibson	Roldan	Belyeu	Lavey	Miller	Lopez	Taussig	Stricklin	Mummau	Sutton
6/12	at Harrisonburg	Wynn	Roldan	Lopez	Lavey	Miller	Gibson	Wiley	McMullan	Bruce	Trobaugh
6/13	at Staunton	Lopez	Gibson	Roldan	Miller	Wiley	Taussig	Wynn	Stricklin	Mummau	Fix
6/14	Culpeper	Mummau	Gibson	Wallace	Miller	Wiley	Taussig	Wynn	Parham	Stricklin	Roldan
6/15	Waynesboro	Lopez	Gibson	Roldan	Wallace	Wynn	Wiley	Mummau	Parham	McMullan	Booton
6/16	at Covington	Mummau	Wynn	Roldan	Wallace	Lopez	Wiley	Taussig	Parham	Stricklin	Hays
6/18	Covington	Gibson	Wynn	Wallace	Roldan	Lopez	Wiley	Parham	Stricklin	Mummau	Trobaugh
6/19	at Culpeper	Gibson	Wynn	Wallace	Roldan	Books	Wiley	Parham	Mihos	McMullan	0'Beirne
6/20	at Waynesboro	Mihos	Gibson	Roldan	Wallace	Books	Wiley	Lopez	Mummau	Stricklin	Sulpizio
6/21	Harrisonburg	Gibson	Belyeu	Wallace	Lavey	Wynn	Lopez	Wiley	Parham	Stricklin	Booton
6/22	at Staunton	Gibson	Belyeu	Roldan	Lavey	Wynn	Books	Mummau	Parham	Mihos	Sutton
6/23	Staunton	Mihos	Roldan	Lavey	Wallace	Lopez	Books	Wynn	Parham	Stricklin	Whelan
6/26	at Covington	Mihos	Gibson	Lavey	Roldan	Lopez	Wallace	Books	Mummau	Stricklin	0'Beirne
6/27	Staunton	Mihos	Gibson	Lavey	Wallace	Roldan	Wynn	Books	Parham	McMullan	Booton
6/28	Waynesboro	Mihos	Gibson	Lavey	Books	Lopez	Blauser	Parham	Stricklin	Mummau	Roldan
7/1	at Harrisonburg	Lopez	Gibson	Lavey	Wallace	Ferraro	Books	Wynn	Stricklin	Mummau	Whelan
7/2	at Harrisonburg	Mihos	Lopez	Lavey	Wallace	Ferraro	Blauser	Books	Wynn	Parham	0'Beirne
7/3	at Covington	Mihos	Gibson	Books	Wallace	Ferraro	Brookins	Blauser	McMullan	Mummau	Hays
7/5	at Waynesboro	Gibson	Wynn	Books	Wallace	Brookins	Lavey	Mihos	Stricklin	Parham	Booton
7/6	Culpeper	Gibson	Wynn	Lavey	Wallace	Ferraro	Brookins	Blauser	Parham	Mummau	Stryker
7/7	at Staunton	Mihos	Wynn	Books	Ferraro	Lavey	Blauser	Parham	Stricklin	Mummau	Olsen
7/9	Covington	Mihos	Wynn	Lavey	Ferraro	Wallace	Lopez	Blauser	Parham	Mummau	0'Beirne
7/11	Harrisonburg	Lopez	Wynn	Lavey	Ferraro	Wallace	Mihos	Blauser	Parham	Stricklin	Hays
7/13	at Harrisonburg	Mihos	Wynn	Lavey	Wallace	Ferraro	Lopez	Stricklin	Blauser	Mummau	Olsen
7/14	Staunton	Mihos	Stricklin	Lavey	Wallace	Ferraro	Blauser	Parham	McMullan	Mummau	Booton
7/17	Waynesboro-1	Mihos	Stricklin	Lavey	Wallace	Ferraro	Blauser	Parham	Mummau	VanderWoude	Stryker
7/18	at Culpeper	Gibson	Wynn	Ferraro	Wallace	Brookins	Blauser	Stricklin	McMullan	Nunnallee	Hays
7/19	Covington	Gibson	Parham	Lavey	Wallace	Brookins	VanderWoude	Mihos	McMullan	Mummau	Booton
7/20	Culpeper	Gibson	Wynn	Ferraro	Wallace	VanderWoude	Blauser	Nunnallee	Stricklin	Mummau	Abrahamson
7/21	at Covington	Gibson	Parham	Ferraro	Wallace	Nunnallee	Blauser	Mummau	McMullan	Mihos	-
7/22	at Culpeper	Gibson	Wynn	Lavey	Wallace	Ferraro	Blauser	Parham	Fink	Mihos	Stryker



				STARTIN	IG LINE	UPS - P	OSITION				
DATE	OPP	C	1B	2B	3B	SS	LF	CF	RF	DH	Р
5/31	at Staunton	Stricklin	Lavey	Bruce	Lopez	Gibson	Sicoli	Belyeu	Roldan	McMullan	Fix
6/1	Culpeper	Lavey	Stricklin	Santiago	Lopez	Gibson	Sicoli	Belyeu	Roldan	McMullan	Booton
6/2	Waynesboro	Stricklin	Lavey	Bruce	Lopez	Gibson	Sicoli	Belyeu	Roldan	Taussig	Hays
6/6	Staunton	Lavey	Stricklin	Mummau	Lopez	Gibson	Taussig	Belyeu	Roldan	Sicoli	Trobaugh
6/7	at Culpeper	Stricklin	Lavey	Gibson	Mummau	Lopez	Bruce	Belyeu	Taussig	Roldan	Fix
6/8	at Waynesboro	Lavey	Stricklin	Mummau	Miller	Gibson	Sicoli	Lopez	Belyeu	Taussig	Roldan
6/9	Harrisonburg	Stricklin	Miller	Gibson	Lopez	Wynn	Bruce	Belyeu	Sicoli	Roldan	Hays
6/11	Covington	Stricklin	Miller	Mummau	Lopez	Gibson	Taussig	Belyeu	Roldan	Lavey	Sutton
6/12	at Harrisonburg	Lavey	McMullan	Bruce	Miller	Wynn	Wiley	Lopez	Roldan	Gibson	Trobaugh
6/13	at Staunton	Stricklin	Miller	Mummau	Lopez	Gibson	Taussig	Wiley	Wynn	Roldan	Fix
6/14	Culpeper	Stricklin	Wallace	Parham	Miller	Mummau	Wiley	Gibson	Taussig	Wynn	Roldan
6/15	Waynesboro	McMullan	Wallace	Gibson	Parham	Wynn	Mummau	Lopez	Wiley	Roldan	Booton
6/16	at Covington	Stricklin	Parham	Wynn	Wallace	Mummau	Taussig	Lopez	Roldan	Wiley	Hays
6/18	Covington	Stricklin	Mummau	Gibson	Wallace	Parham	Wynn	Wiley	Lopez	Roldan	Trobaugh
6/19	at Culpeper	McMullan	Wallace	Wynn	Parham	Gibson	Wiley	Mihos	Books	Roldan	O'Beirne
6/20	at Waynesboro	Stricklin	Gibson	Lopez	Wallace	Mummau	Wiley	Mihos	Books	Roldan	Sulpizio
6/21	Harrisonburg	Stricklin	Wallace	Wynn	Lopez	Gibson	Wiley	Belyeu	Parham	Lavey	Booton
6/22	at Staunton	Lavey	Gibson	Parham	Wynn	Mummau	Mihos	Belyeu	Books	Roldan	Sutton
6/23	Staunton	Stricklin	Lavey	Wynn	Lopez	Parham	Books	Mihos	Roldan	Wallace	Whelan
6/26	at Covington	Stricklin	Lavey	Gibson	Wallace	Mummau	Mihos	Lopez	Roldan	Books	0'Beirne
6/27	Staunton	McMullan	Gibson	Parham	Wallace	Wynn	Books	Mihos	Roldan	Lavey	Booton
6/28	Waynesboro	Lavey	Mummau	Parham	Blauser	Gibson	Mihos	Lopez	Books	Stricklin	Roldan
7/1	at Harrisonburg	Stricklin	Ferraro	Mummau	Wallace	Gibson	Wynn	Lopez	Books	Lavey	Whelan
7/2	at Harrisonburg	Lavey	Ferraro	Parham	Blauser	Wynn	Mihos	Lopez	Books	Wallace	O'Beirne
7/3	at Covington	McMullan	Ferraro	Mummau	Blauser	Gibson	Brookins	Mihos	Books	Wallace	Hays
7/5	at Waynesboro	Stricklin	Brookins	Wynn	Wallace	Gibson	Parham	Mihos	Books	Lavey	Booton
7/6	Culpeper	Lavey	Ferraro	Wynn	Blauser	Parham	Brookins	Gibson	Mummau	Wallace	Stryker
7/7	at Staunton	Stricklin	Ferraro	Mummau	Blauser	Wynn	Parham	Mihos	Books	Lavey	Olsen
7/9	Covington	Lavey	Ferraro	Wynn	Blauser	Parham	Mihos	Lopez	Mummau	Wallace	O'Beirne
7/11	Harrisonburg	Stricklin	Ferraro	Parham	Wallace	Wynn	Mihos	Lopez	Blauser	Lavey	Hays
7/13	at Harrisonburg	Lavey	Ferraro	Wynn	Blauser	Mummau	Lopez	Mihos	Wallace	Stricklin	Olsen
7/14	Staunton	Stricklin	Lavey	Mummau	Wallace	Parham	Ferraro	Mihos	Blauser	McMullan	Booton
7/17	Waynesboro-1	Lavey	Ferraro	VanderWoude	Blauser	Parham	Wallace	Mihos	Mummau	Stricklin	Stryker
7/18	at Culpeper	Stricklin	Brookins	Wynn	Wallace	Gibson	Ferraro	Nunnallee	Blauser	McMullan	Hays
7/19	Covington	McMullan	Wallace	VanderWoude	Mummau	Gibson	Brookins	Mihos	Parham	Lavey	Booton
7/20	Culpeper	Stricklin	Ferraro	Wynn	Blauser	Mummau	VanderWoude	Nunnallee	Gibson	Wallace	Abrahamson
7/21	at Covington	McMullan	Ferraro	Parham	Blauser	Gibson	Nunnallee	Mihos	Mummau	-	Wallace
7/22	at Culpeper	Lavey	Ferraro	Wynn	Blauser	Gibson	Fink	Mihos	Parham	Wallace	Stryker





2024 Charlottesville Tom Sox Baseball Overall Statistics for Charlottesville (as of Jul 24, 2024) (All games Sorted by Batting avg)



Record: 26-13 Home: 16-4 Away: 10-9 : 0-0

Player		gp-gs	ab	r	h	2b	3b	hr	rbi	tb	slg%	bb	_	SO		ob%			sb-att	ро	а		fld%
Colby Wallace	.370	26-25	92	21	34	6	1	1	16	45	.489	15	3	19	2	.464	2	0	4-6	46	20	5	.930
Ryan Wynn	.351	27-23	97	22	34	7	3	1	20	50	.515	9	3	24	3	.418	1	0	1-2	32	42	3	.961
Robbie Lavey	.296	31-26	108	25	32	6	0	5	22	53	.491	17	0	23	2	.389	1	0	1-1	165	12	3	.983
x-Johnnie Lopez	.281	27-23	89	21	25	4	0	3	15	38	.427	14	3	28	0	.389	2	2	7-10	39	20	12	.831
Ethan Gibson	.253	30-29	95	34	24	4	1	1	17	33	.347	28	1	26	0	.424	1	1	10-10	42	59	7	.935
x-Cade Belyeu	.414	10-10	29	14	12	2	1	5	18	31	1.069	4	8	5	0	.545	3	0	3-3	17	1	3	.857
x-Jake Books	.370	14-12	46	12	17	6	0	1	10	26	.565	9	1	14	1	.482	0	0	1-2	20	1	2	.913
x-Blake Brookins	.333	5-5	12	4	4	0	0	1	3	7	.583	4	1	3	0	.500	1	0	0-0	13	1	0	1.000
x-James Taussig	.324	10-8	34	6	11	2	0	0	3	13	.382	6	2	10	0	.452	0	0	4-5	6	1	0	1.000
x-David Wiley	.281	10-9	32	5	9	1	0	1	8	13	.406	4	4	7	1	.425	0	0	1-1	18	1	1	.950
Cooper Blauser	.280	15-14	50	7	14	2	1	2	17	24	.480	8	0	11	3	.355	4	0	0-0	9	11	1	.952
Cale Stricklin	.278	30-26	72	16	20	1	0	0	15	21	.292	26	3	14	1	.485	0	0	0-0	172	14	1	.995
Caden Ferraro	.275	14-14	51	11	14	6	0	0	10	20	.392	14	1	12	2	.439	0	0	1-2	92	11	3	.972
x-Gavin Miller	.250	7-6	24	5	6	1	1	1	2	12	.500	4	2	6	1	.400	0	0	1-1	25	5	3	.909
x-Tommy Roldan	.246	18-18	65	17	16	1	1	1	17	22	.338	14	5	14	2	.407	2	0	1-1	11	2	2	.867
Dean Mihos	.243	23-19	74	17	18	5	0	0	8	23	.311	11	5	14	1	.378	0	1	7-10	36	2	0	1.000
x-Landon Bruce	.235	9-5	17	4	4	0	0	0	2	4	.235	7	1	7	0	.480	0	0	3-3	9	8	1	.944
Nick Parham	.214	23-21	70	11	15	3	1	0	13	20	.286	13	5	19	0	.375	0	0	2-2	32	26	7	.892
Sam Mummau	.185	28-24	81	18	15	3	1	0	12	20	.247	18	2	20	2	.347	0	1	4-4	58	43	8	.927
Nathan Fink	.167	4-1	6	0	1	0	0	0	0	1	.167	1	0	2	0	.286	0	0	0-0	4	1	0	1.000
James Nunnallee	.154	5-3	13	2	2	0	0	0	1	2	.154	1	3	0	1	.353	0	0	2-2	9	0	0	1.000
Jack McMullan	.140	21-11	43	6	6	4	0	0	5	10	.233	7	1	21	1	.264	2	0	0-0	67	6	1	.986
Isaac VanderWoude	.100	6-3	10	3	1	0	0	1	1	4	.400	4	1	4	0	.400	0	0	0-0	4	4	0	1.000
x-Matthew Sicoli	.091	7-6	22	6	2	0	0	0	2	2	.091	8	1	6	2	.355	0	0	4-4	9	0	0	1.000
x-Macho Santiago	.000	3-1	3	0	0	0	0	0	0	0	.000	0	0	2	0	.000	0	0	0-0	0	2	1	.667
x-Ashur Caraher	.000	1-0	1	0	0	0	0	0	0	0	.000	0	0	1	0	.000	0	0	0-0	1	0	0	1.000
Landon Abrahamson	.000	2-0	0	1	0	0	0	0	0	0	.000	1	1	0	0	1.000	0	0	0-0	0	0	1	.000
Totals	.272	38	1236	288	336	64	11	24	237	494	.400	247	57	312	25	.411	19	5	57-69	957	327	76	.944
Opponents	.222	38	1176	178	261	43	2	17	146	359	.305	180	40	331	20	.341	15	16	54-71	941	306	68	.948

LOB - Team (341), Opp (298). DPs turned - Team (24), Opp (31). IBB - Team (1), R Lavey 1, Opp (5). Picked off - N Parham 1.





.

2024 Charlottesville Tom Sox Baseball Overall Statistics for Charlottesville (as of Jul 24, 2024) (All games Sorted by Earned run avg)

.

.



.

Player	era	w-l	app gs	cg	sho	sv	ip	h	r	er	bb	so	2b	3b	hr	b/avg	wp	hp	bk s	sfa	<u>sha</u>
Ryan Hanks	0.00	0-0	20	0	0/0	0	1.1	0	0	0	1	1	0	0	0	.000	0	0	0	0	0
Bobby Olsen	1.42	3-0	72	0	0/0	1	19.0	17	4	3	7	24	4	0	0	.243	1	0	0	0	0
Daniel Powell	1.65	1-1	10 0	0	0/0	5	16.1	9	5	3	11	20	1	0	0	.167	4	0	0	0	3
x-Ethan Sutton	1.69	0-0	52	0	0/0	0	16.0	5	3	3	4	19	2	0	1	.096	1	2	0	0	0
x-Marco Levari	1.76	1-0	70	0	0/1	0	15.1	11	4	3	8	20	1	0	1	.200	4	2	0	1	1
Chase Stryker	2.28	3-2	10 3	0	0/1	0	27.2	24	9	7	10	28	4	0	1	.233	1	1	0	2	1
Ryan Grzesiak	2.30	1-0	11 0	0	0/1	1	15.2	10	4	4	12	20	1	0	0	.192	2	2	0	0	1
x-Will Pearson	2.45	0-0	12 0	0	0/0	0	14.2	11	9	4	8	14	3	0	0	.204	3	5	0	1	1
Caden Ferraro	3.00	0-1	20	0	0/0	0	3.0	3	2	1	1	3	0	0	0	.273	0	1	0	0	0
James Hays	3.28	1-0	76	0	0/0	0	24.2	22	11	9	12	25	3	0	4	.239	3	0	1	0	0
x-Isaac Fix	3.38	2-0	33	0	0/0	0	10.2	6	6	4	8	12	1	0	0	.171	1	0	0	1	1
Garrett Mason	3.38	0-0	60	0	0/0	0	5.1	4	2	2	3	6	3	0	0	.211	0	2	0	1	0
Will Banks	3.60	0-0	4 0	0	0/0	0	5.0	5	7	2	5	5	2	0	0	.250	0	1	0	1	1
Ayden Alexander	3.86	2-0	90	0	0/0	1	14.0	8	7	6	5	7	2	0	1	.178	0	2	0	1	3
x-Nick Sulpizio	4.05	0-1	4 1	0	0/0	0	6.2	8	5	3	2	4	0	0	0	.276	2	1	0	0	1
Trevor Booton	5.08	4-1	87	0	0/0	0	28.1	25	20	16	14	23	2	2	2	.225	2	4	0	1	0
Thomas Whelan	5.12	0-1	82	0	0/0	0	19.1	21	14	11	16	19	2	0	2	.280	3	3	0	2	2
x-Palmer O'Beirne	5.57	2-1	74	0	0/0	0	21.0	19	14	13	10	16	2	0	0	.241	5	0	0	1	0
Colby Wallace	6.00	1-1	6 1	0	0/0	0	6.0	4	5	4	9	7	1	0	0	.182	1	2	0	0	0
x-Tommy Roldan	6.23	0-0	33	0	0/0	0	4.1	7	4	3	6	4	0	0	0	.389	0	0	0	0	1
x-Hutson Trobaugh	6.43	0-1	33	0	0/1	0	7.0	6	5	5	4	11	0	0	1	.222	1	0	0	1	0
x-Brett Gastman	6.55	4-1	90	0	0/0	0	22.0	23	23	16	7	22	5	0	1	.261	2	9	0	2	0
Dean Kampschror	6.75	0-1	50	0	0/0	0	4.0	4	3	3	3	3	1	0	0	.250	0	0	0	0	0
Frank Menendez	8.10	0-0	4 0	0	0/0	0	6.2	5	6	6	7	8	1	0	3	.192	1	2	0	0	0
Landon Abrahamson	9.00	0-1	51	0	0/0	0	5.0	4	6	5	7	10	2	0	0	.211	2	1	1	0	0
Totals	3.84	25-13	38 38	0	1/1	8	319.0	261	178	136	180	331	43	2	17	.222	39	40	2	15	16
Opponents	6.69	13-25	38 38	0	0/0	6	313.2	336	288	233	247	312	64	11	24	.272	44	57	2	19	5

PB - Team (24), J McMullan 10, R Lavey 9, C Stricklin 5, Opp (22). Pickoffs - Team (8), B Gastman 2, T Roldan 1, D Powell 1, J McMullan 1, C Stryker 1, J Hays 1, E Sutton 1, Opp (2). SBA/ATT - C Stricklin (26-35), R Lavey (19-24), T Booton (8-12), J McMullan (9-10), T Whelan (6-8), C Stryker (5-7), P O'Beirne (4-6), W Pearson (3-4), N Sulpizio (4-4), B Gastman (4-4), L Abrahamson (3-3), W Banks (2-3), A Alexander (1-3), M Levari (2-3), B Olsen (2-3), J Hays (1-2), H Trobaugh (2-2), R Grzesiak (2-2), G Mason (1-1), D Powell (1-1), I Fix (1-1), F Menendez (1-1), C Wallace (1-1).



2024 Charlottesville Tom Sox Baseball Game Results for Charlottesville (as of Jul 24, 2024) (All games)



Date	Opponent		Score	Inns	Overall		Pitcher of record	Attend	Time
May 31, 2024	at Staunton	L	8-9	9	0-1-0	0-0-0	P O'Beirne (L 0-1)	0	3:02
Jun 01, 2024	CULPEPER	W	10-3	9	1-1-0	0-0-0	B Gastman (W 1-0)	856	3:27
Jun 02, 2024	WAYNESBORO	W	16-1	7	2-1-0	0-0-0	J Hays (W 1-0)	252	2:12
Jun 06, 2024	STAUNTON	W	10-0	8	3-1-0	0-0-0	C Stryker (W 1-0)	221	2:38
Jun 07, 2024	at Culpeper	W	10-2	9	4-1-0	0-0-0	I Fix (W 1-0)	0	2:50
Jun 08, 2024	at Waynesboro	W	16-1	7	5-1-0	0-0-0	T Booton (W 1-0)	0	2:18
Jun 09, 2024	HARRISONBURG	L	8-12	9	5-2-0	0-0-0	B Gastman (L 1-1)	462	3:35
Jun 11, 2024	COVINGTON	W	10-6	9	6-2-0	0-0-0	M Levari (W 1-0)	320	2:39
Jun 12, 2024	at Harrisonburg	L	1-10	9	6-3-0	0-0-0	H Trobaugh (L 0-1)	318	2:51
Jun 13, 2024	at Staunton	W	4-1	9	7-3-0	0-0-0	I Fix (W 2-0)	0	2:41
Jun 14, 2024	CULPEPER	W	5-4	(11)	8-3-0	0-0-0	A Alexander (W 1-0)	167	3:24
Jun 15, 2024	WAYNESBORO	W	10-2	9	9-3-0	0-0-0	B Gastman (W 2-1)	207	2:29
Jun 16, 2024	at Covington	W	6-4	9	10-3-0	0-0-0	D Powell (W 1-0)	0	3:10
Jun 18, 2024	COVINGTON	W	11-2	9	11-3-0	0-0-0	C Stryker (W 2-0)	819	2:53
Jun 19, 2024	at Culpeper	W	4-3	9	12-3-0	0-0-0	B Olsen (W 1-0)	0	2:23
Jun 20, 2024	at Waynesboro	L	6-10	9	12-4-0	0-0-0	N Sulpizio (L 0-1)	0	3:18
Jun 21, 2024	HARRISONBURG	W	9-5	9	13-4-0	0-0-0	A Alexander (W 2-0)	228	2:59
Jun 22, 2024	at Staunton	W	11-5	9	14-4-0	0-0-0	B Olsen (W 2-0)	0	3:25
Jun 23, 2024	STAUNTON	W	6-2	9	15-4-0	0-0-0	B Gastman (W 3-1)	267	2:51
Jun 26, 2024	at Covington	W	5-1	5	16-4-0	0-0-0	P O'Beirne (W 1-1)	0	1:43
Jun 27, 2024	STAUNTON	L	3-7	9	16-5-0	0-0-0	T Booton (L 1-1)	248	2:53
Jun 28, 2024	WAYNESBORO	W	3-2	9	17-5-0	0-0-0	C Wallace (W 1-0)	253	2:30
Jul 01, 2024	at Harrisonburg	L	4-10	9	17-6-0	0-0-0	T Whelan (L 0-1)	0	3:03
Jul 02, 2024	at Harrisonburg	W	9-7	9	18-6-0	0-0-0	B Olsen (W 3-0)	408	2:50
Jul 03, 2024	at Covington	L	6-7	(10)	18-7-0	0-0-0	C Stryker (L 2-1)	0	3:17
Jul 05, 2024	at Waynesboro	W	16-4	5	19-7-0	0-0-0	T Booton (W 2-1)	0	2:01
Jul 06, 2024	CULPEPER	W	8-5	9	20-7-0	0-0-0	B Gastman (W 4-1)	396	2:48
Jul 07, 2024	at Staunton	L	10-11	(11)	20-8-0	0-0-0	C Ferraro (L 0-1)	0	4:35
Jul 09, 2024	COVINGTON	W	11-1	8	21-8-0	0-0-0	P O'Beirne (W 2-1)	0	3:27
Jul 11, 2024	HARRISONBURG	L	1-3	(10)	21-9-0	0-0-0	D Powell (L 1-1)	381	3:00
Jul 13, 2024	at Harrisonburg	W	9-3	9	22-9-0	0-0-0	R Grzesiak (W 1-0)	0	2:49
Jul 14, 2024	STAUNTON	W	10-4	9	23-9-0	0-0-0	T Booton (W 3-1)	231	2:59
Jul 17, 2024	WAYNESBORO-1	W	11-1	6	24-9-0	0-0-0	C Stryker (W 3-1)	184	2:10
Jul 17, 2024	WAYNESBORO-2	W	0-0	1	25-9-0	0-0-0	None	-	FORF
Jul 18, 2024	at Culpeper	L	5-6	9	25-10-0	0-0-0	D Kampschror (L 0-1)	0	2:47
Jul 19, 2024	COVINGTON	W	2-1	7	26-10-0	0-0-0	T Booton (W 4-1)	392	2:02
Jul 20, 2024	CULPEPER	L	11-15	9	26-11-0	0-0-0	L Abrahamson (L 0-1)	313	3:43
Jul 21, 2024	at Covington	L	2-6	9	26-12-0	0-0-0	C Wallace (L 1-1)	0	2:30

() extra inning game







Score I Charlot Oppone	tesville	ngs	1 45 24	39	3 38 23	4 38 17	5 25 14	6 36 16	7 19 22	8 29 12	9 15 16	EX 4 7		otal 288 178
	F	Non-Co Hom Awa Ne Da Nigl vs Le	Over inferer in gam iy gam utral s iy gam it gam ft star	all ace ace aes aes ite aes ter	26-1 0- 26-1 16- 10- 0- 2- 24-1 7-	0 3 4 9 0 1 2 1				After	r 7 le ti r 8 le ti	railin tie adin railin tie adin		19-4 1-8 2-0 16-1 1-10 2-1 14-1 2-9 1-2
		2-Ru 5+Ru	in gam in gam in gam a innin	ies ies ies	18-1 4- 2- 13- 1-	5 1 2				Hit 0 1 2+	hom	ne ru	ın	13-9 8-3 5-1
	2	Scoring	Shutou	uts Ins	2- 2- 5-	0 4		Ор		ent 0 1		ne ru	ın	21-5 5-4 0-4
	_		6-9 ru 10+ ru	ins ins	6- 13-	4 2					de 0 1 .2+	erro	or	6-3 5-2 15-8
	Op		3-5 ru 6-9 ru	ns ns	5					1	erro	or	4-1 9-4 13-8	
Record Runs W-L	0 1-0	team s 1 0-3	2 1-1	3 1-1		4 -1	5 2-1		5 -2	7 0-0	8 1-	3 -2	9 3-0	10+ 13-2
Record Runs W-L	0 2-0	oppon 1 7-0	ent so 2 5-1	ores: 3 3-1	4	4 -0	5 3-0		5 -2	7 1-2	8 -0	3 -0	9 0-1	10+ 0-6
Record Inn. W-L	l when 1 12-4	leadin 2 16-5	g afte 3 18-4	4		5 1-5	6 19-4			8 14-1				
Record Inn. W-L	l when 1 5-4	trailin 2 4-8	g afte 3 4-8	r: 4 2-8		5 -8	6 1-8	7 1-	7 10	8 2-9				
Record Inn. W-L	l when 1 8-5	tied af 2 5-0	ter: 3 3-1	4 4-1		5 -0	6 2-0	7 2-	7 •1	8 1-2				
Current Longest Longest	t winnin	ig strea	k: 6											
Home a Away a Total at	ttendan	ce : 7	726 (`	19 da	tes av	/g =	38							



2024 Charlottesville Tom Sox Baseball

Team Game-by-Game for Charlottesville (as of Jul 24, 2024) Batting (All games)

May 3 at Staunton 34 6 11 7 2 0 1 6 4 0 1 0 2 1 2 1 2 1 2 1 2 1 2 1 2 1 2 1 2 1 2 1 2 1 2 1 2 1 2 1 2 1 2 1 2 1 2 1 2 1 1 2 1 <th1< th=""> 1 1</th1<>	Date	Opponent	ab	r	h	rbi	2b	3b	hr	tb	bb	ibb	sb	cs	hbp	sac	sf	gdp	k	ро	а	е	lob	avg
Jun 02 WAYNESBORO 29 16 13 16 2 0 1 0 2 1 0 2 1 0 2 1 0 2 1 0 2 1 0 2 1 0 2 0 0 1 1 27 333 Jun 06 at Culpeper 35 10 0 1 0 3 0 2 0 0 11 127 0 0 2 0 0 1 1 12 0 3 1 1 0 1 1 0 1 1 1 0 1 1 1 1 <t< td=""><td>May 31</td><td>at Staunton</td><td>34</td><td>8</td><td>11</td><td>7</td><td>2</td><td>0</td><td>1</td><td>16</td><td>4</td><td>0</td><td>1</td><td>0</td><td>2</td><td>1</td><td>1</td><td>2</td><td>11</td><td>24</td><td>6</td><td>3</td><td>7</td><td>.324</td></t<>	May 31	at Staunton	34	8	11	7	2	0	1	16	4	0	1	0	2	1	1	2	11	24	6	3	7	.324
Jun 06 STAUNTON 34 10 11 9 1 1 0 14 10 0 2 0 0 1 1 24 9 1 12 331 Jun 07 at Cupeper 35 10 10 9 1 0 2 17 13 0 2 0 2 0 2 1 1 1 2 13 1 0 1 2 1 1 1 1 1 2 1 1 1 1 1 1 1 2 1 1 1 1 2 1	Jun 01	CULPEPER	33	10	8	10	0	0	2		13	0	5	0	1	0	1	0	12		7	5	14	
Jun 07 at Culpeper 35 10 10 9 1 1 17 17 17 17 17 13 9 0 1 11 27 14 2 9 321 Jun 08 at MarkISONEURG 36 8 9 4 0 0 17 13 9 0 0 10 12 13 331 313 Jun 11 COVINGTON 31 10 8 9 3 1 2 19 5 0 3 0 0 0 10 1 16 2 0 0 4 8 0 0 1 0 1 0 1 0 0 0 1 0 0 0 1 0 1 0 1 0 1 0 0 1 0 1 0 1 0 1 0 1 0 1 0 1 0 1 0 1 1 1 0 1 1 1 0 <	Jun 02	WAYNESBORO	29	16	13	16	2	0	2	21	6	0	2	0	5	0	2	1	0	21	8	0	8	.333
Jun 08 at Waynesboro 29 16 10 14 2 1 17 13 0 2 0 0 2 3 21 9 0 7 325 Jun 09 HARRISONBURG 36 8 9 4 4 0 0 3 0 0 0 0 0 0 10 27 7 1 6 33 10 3 1 1 0 0 4 5 0 2 0 0 1 1 1 0 0 1 0 1 0 1 0 1 0 0 1 0 1 0 1 0 1 0 1 0 1 0 1 0 1 0 1 0 1 0 1 1 1 1 1 1 1 1 1 1 1 1 0 1 1 1 1 1 1 1 1 1 1 1 1 1	Jun 06	STAUNTON	34	10	11	9	1	1	0	14	10	0	2	0	0	1	0	0	11	24	9	1	12	.331
Jun 09 HARRISONBURG 36 8 9 4 4 0 0 13 9 0 6 0 3 0 0 0 0 0 10 27 7 1 6 373 Jun 11 covington 31 1 1 1 1 1 1 0 1 2 1 1 1 0 1 3 1 1 0 1 3 1 1 0 1 1 0 0 1 1 0 1 1 1 0 1 1 1 0 1 1 1 0 1 1 1 0 1 1 1 0 1 1 1 0 1 1 0 1 1 0 1 1 0 1 1 1 0 1 1 1 0 1 1 0 1 1 0 1 1 0 1 1 1 1 1 1 1 <td>Jun 07</td> <td>at Culpeper</td> <td>35</td> <td>10</td> <td>10</td> <td>9</td> <td>1</td> <td>0</td> <td>3</td> <td>20</td> <td>8</td> <td>0</td> <td>2</td> <td>1</td> <td>2</td> <td>0</td> <td>1</td> <td>1</td> <td>11</td> <td>27</td> <td>14</td> <td>2</td> <td>9</td> <td>.321</td>	Jun 07	at Culpeper	35	10	10	9	1	0	3	20	8	0	2	1	2	0	1	1	11	27	14	2	9	.321
Jun 11 COVINGTON 31 10 8 9 3 1 2 19 5 0 3 0 1 1 6 27 7 1 6 307 Jun 12 at Harrisonburg 30 1 3 1 1 0 0 4 5 0 2 0 1 0 1 2 1 1 2 2 4 3 10 2 2 4 3 10 2 2 1 <th< td=""><td>Jun 08</td><td>at Waynesboro</td><td>29</td><td>16</td><td>10</td><td>14</td><td>2</td><td>1</td><td>1</td><td>17</td><td>13</td><td>0</td><td>2</td><td>0</td><td>2</td><td>0</td><td>0</td><td>2</td><td>3</td><td>21</td><td>9</td><td>0</td><td>7</td><td>.325</td></th<>	Jun 08	at Waynesboro	29	16	10	14	2	1	1	17	13	0	2	0	2	0	0	2	3	21	9	0	7	.325
Jun 12 at Harrisonburg 30 1 3 1 1 0 0 4 5 0 2 0 3 0 0 12 24 8 3 10 285 Jun 13 at Staunton 32 1 0 1	Jun 09	HARRISONBURG	36	8	9	4	4	0	0	13	9	0	6	0	3	0	0	0	10	27	8	6	13	.313
Jun 13 at Staunton 32 4 6 3 2 0 0 8 8 0 0 1 0 15 27 11 0 11 276 Jun 14 CULPEPER 39 5 9 3 0 1 0 11 3 0 1 0 1 0 11 33 8 3 10 271 Jun 14 CULPEPER 39 5 6 9 5 1 0 1 13 9 0 2 0 0 1 7 27 5 2 13 270 11 0 1 14 8 0 0 2 0 1 1 7 27 5 2 13 2 1 0 1 1 1 1 1 1 0 1 0 1 0 1 0 1 0 1 0 1 0 1 1 0 1 1 0 1 0 1	Jun 11	COVINGTON	31	10	8	9	3	1	2	19	5	0	3	0	3	0	1	1	6	27	7	1	6	.307
Jun 14 CULPEPER 39 5 9 3 0 1 3 0 1 0 0 0 1 1 33 8 3 10 271 Jun 16 at Covington 35 6 9 5 1 1 1 15 6 0 2 0 0 1 7 7 5 2 5 272 Jun 16 at Covington 35 6 9 5 1 0 1 14 8 0 0 2 0 0 1 7 7 0 2 0 0 1 1 0 1 0 0 2 0 0 1 1 0 1 0 0 1 1 0 1 0 0 1 1 0 1 1 0 1 1 0 1 1 0 1 1 0 1 1 0 1 1 1 1 0 1 1 1 1	Jun 12	at Harrisonburg	30	1	3	1	1	0	0	4	5	0	2	0	3	0	0	0	12	24	8	3	10	.285
Jun 15 WAYNESBORO 32 10 9 9 1 1 15 6 0 3 1 1 0 0 10 27 7 2 5 272 Jun 16 at Covington 35 6 9 5 1 0 1 13 9 0 2 0 0 1 7 27 5 2 13 270 Jun 18 COVINGTON 30 11 10 9 1 0 1 48 0 0 7 0 2 0 1 1 0 1 7 7 7 2 5 11 270 Jun 20 at Waynesboro 38 6 12 2 2 0 0 7 0 1 0 0 1 1 0 1 0 1 0 1 0 1 0 1 0 0 1 0 0 1 1 0 1 0 1 1 1 1	Jun 13	at Staunton	32	4	6	3	2	0	0	8	8	0	0	0	1	0	1	0	15	27	11	0	11	.276
Jun 16 at Covington 35 6 9 5 1 0 1 13 9 0 2 0 0 1 7 27 5 2 13 270 Jun 18 CQVINGTON 30 11 10 9 1 0 1 14 8 0 2 3 0 1 1 7 27 5 2 10 26 3 1 1 0 1 1 7 27 5 2 10 26 275 Jun 20 41 0 1 1 1 0 1 1 0 1 1 0 1 <td>Jun 14</td> <td>CULPEPER</td> <td>39</td> <td>5</td> <td>9</td> <td>3</td> <td>0</td> <td>1</td> <td>0</td> <td>11</td> <td>3</td> <td>0</td> <td>1</td> <td>0</td> <td>0</td> <td>0</td> <td>1</td> <td>0</td> <td>11</td> <td>33</td> <td>8</td> <td>3</td> <td>10</td> <td>.271</td>	Jun 14	CULPEPER	39	5	9	3	0	1	0	11	3	0	1	0	0	0	1	0	11	33	8	3	10	.271
Jun 18 COVINGTON 30 11 10 9 1 0 1 14 8 0 0 2 3 0 0 1 7 27 6 3 6 .275 Jun 19 at Cuipeper 31 4 6 3 1 0 0 7 7 0 2 0 1 1 7 27 6 3 6 .275 Jun 20 at Waynesboro 38 6 12 2 2 0 14 4 0 4 0 0 0 0 2 27 9 2 10 .276 .271 .27 4 3 10 .276 .271	Jun 15	WAYNESBORO	32	10	9	9	1	1	1	15	6	0	3	1	1	0	0	0	10	27	7	2	5	.272
Jun 19 at Culpeper 31 4 6 3 1 0 0 7 7 0 2 0 1 1 7 27 11 0 10 .269 Jun 20 at Waynesboro 38 6 12 2 2 0 0 14 4 0 2 0 1 1 0 1 9 24 9 5 11 .273 Jun 21 HARRISONBURG 34 9 10 8 3 0 1 16 5 0 1 1 4 27 9 2 10 .274 3 1 0 0 1 1 4 27 10 2 7 .275 Jun .26 at Covington 20 5 7 2 1 0 0 8 7 0 1 0 1 1 0 1 1 1 1 1 1 1 1 1 1 1 1 1 1 1 1	Jun 16	at Covington	35	6	9	5	1	0	1	13	9	0	2	0	2	0	0	1	7	27	5	2	13	.270
Jun 20 at Waynesboro 38 6 12 2 2 0 0 14 4 0 2 0 1 1 0 1 9 24 9 5 11 273 Jun 21 HARRISONBURG 34 9 10 8 3 0 1 16 5 0 4 0 0 0 12 27 9 2 10 274 Jun 23 STAUNTON 29 6 7 4 1 0 0 8 7 0 1 0 1 0 1 4 277 2 7 275 3 6 277 3 0 2 1 0 0 8 7 0 1 0 1 1 1 2 7 5 3 6 2 2 1 0 0 1 1 0 1 1 1 1 1 1 1 1 1 1 1 1 1 1 1	Jun 18	COVINGTON	30	11	10	9	1	0	1	14	8	0	0	2	3	0	0	1	7	27	6	3	6	.275
Jun 21 HARRISONBURG 34 9 10 8 3 0 1 16 5 0 4 0 0 0 12 27 9 2 10 .274 Jun 22 at Staunton 39 11 12 7 3 0 2 21 8 0 3 1 1 0 0 7 27 4 3 10 .276 Jun 23 STAUNTON 29 6 7 4 1 0 0 8 7 0 1 0 0 7 27 4 3 10 .277 Jun 26 at Covington 20 5 7 2 1 0 8 2 0 0 0 0 0 1 12 27 5 3 6 2 2 1 0 0 0 0 0 1 1 12 27 5 2 10 2 2 1 1 1 1 1 1 <td< td=""><td>Jun 19</td><td>at Culpeper</td><td>31</td><td>4</td><td>6</td><td>3</td><td>1</td><td>0</td><td>0</td><td>7</td><td>7</td><td>0</td><td>2</td><td>0</td><td>2</td><td>0</td><td>1</td><td>1</td><td>7</td><td>27</td><td>11</td><td>0</td><td>10</td><td>.269</td></td<>	Jun 19	at Culpeper	31	4	6	3	1	0	0	7	7	0	2	0	2	0	1	1	7	27	11	0	10	.269
Jun 22 at Staunton 39 11 12 7 3 0 2 21 8 0 3 1 1 0 0 7 27 4 3 10 .276 Jun 23 STAUNTON 29 6 7 4 1 0 0 8 7 0 1 0 0 0 1 1 4 27 10 2 7 .275 Jun 26 at Covington 20 5 7 2 1 0 0 8 2 0 0 0 0 0 0 1 12 27 5 3 6 .2775 Jun 28 WAYNESBORO 26 3 4 7 2 1 0 0 1 14 4 0	Jun 20	at Waynesboro	38	6	12	2	2	0	0	14	4	0	2	0	1	1	0	1	9	24	9	5	11	.273
Jun 23 STAUNTON 29 6 7 4 1 0 0 8 7 0 1 0 1 1 4 27 10 2 7 275 Jun 26 at Covington 20 5 7 2 0 0 8 2 0 0 1 0 1 0 2 15 8 1 8 277 Jun 27 STAUNTON 34 3 7 2 1 0 0 8 2 0 0 0 0 0 1 12 27 5 3 6 273 Jun 28 WAYNESBORO 26 3 4 7 2 1 0 0 8 7 0 1 0 0 1 1 4 27 5 3 3 6 8 7 0 1 0 1 1 0 1 1 0 1 1 0 1 1 0 1 1 0 0	Jun 21	HARRISONBURG	34	9	10	8	3	0	1	16	5	0	4	0	4	0	0	0	12	27	9	2	10	.274
Jun 26 at Covington 20 5 7 2 0 0 7 6 0 1 0 1 0 2 15 8 1 8 .277 Jun 27 STAUNTON 34 3 7 2 1 0 0 8 2 0 0 0 0 1 12 27 5 3 6 .273 Jun 28 WAYNESBORO 26 3 4 3 2 0 1 9 4 0 0 1 10 0 8 277 6 2 2 .269 Jul 01 at Harrisonburg 37 9 12 8 2 0 11 10 0 1 1 14 277 5 2 10 .269 Jul 02 at Harrisonburg 37 9 12 8 2 0 11 10 0 1 10 0 1 14 20 6 15 5 0 6 .272 Jul 03 <	Jun 22	at Staunton	39	11	12	7	3	0	2	21	8	0	3	1	1	0	0	0	7	27	4	3	10	.276
Jun 27 STAUNTON 34 3 7 2 1 0 0 8 2 0 0 0 0 1 12 27 5 3 6 273 Jun 28 WAYNESBORO 26 3 4 3 2 0 1 9 4 0 0 1 0 0 0 7 27 6 2 2 269 Jul 01 at Harrisonburg 37 9 12 8 2 0 0 1 0 0 0 1 1 14 27 5 2 10 269 Jul 03 at Covington 38 6 8 5 3 0 0 11 10 0 1 1 14 29 12 0 14 266 Jul 05 at Waynesboro 27 16 12 15 3 2 0 1 0 2 18 0 1 0 2 1 0 2 1 0	Jun 23	STAUNTON	29	6	7	4	1	0	0	8	7	0	1	0	0	0	1	1	4	27	10	2	7	.275
Jun 28 WAYNESBORO 26 3 4 3 2 0 1 9 4 0 0 1 0 0 0 7 27 6 2 2 .269 Jul 01 at Harrisonburg 37 9 12 8 2 0 0 14 8 0 2 1 0 0 0 0 0 8 24 7 1 11 .266 Jul 02 at Harrisonburg 37 9 12 8 2 0 0 1 0 0 1 1 14 27 5 2 10 .269 Jul 05 at Waynesboro 27 16 12 15 3 2 0 19 7 0 0 0 1 1 13 29 12 0 14 24 0 1 0 1 1 2 1 0 0 10 11 13 14 0 11 .272 Jul 0 1 1	Jun 26	at Covington	20	5	7	2	0	0	0	7	6	0	1	0	1	0	1	0	2	15	8	1	8	.277
Jul 01 at Harrisonburg 35 4 7 2 1 0 0 8 7 0 1 0 0 0 8 24 7 1 11 .266 Jul 02 at Harrisonburg 37 9 12 8 2 0 0 14 8 0 2 1 0 0 1 1 14 27 5 2 10 .269 Jul 05 at Waynesboro 27 16 12 15 3 2 0 19 7 0 0 0 1 1 13 29 12 0 14 .266 Jul 05 at Waynesboro 27 16 12 15 3 2 0 19 7 0 0 0 10 11 31 14 0 11 .272 Jul 13 .2 1 0 0 10 11 .2 1 0 10 11 .2 1 0 0 .2 11 .2	Jun 27	STAUNTON	34	3	7	2	1	0	0	8	2	0	0	0	0	0	0	1	12	27	5	3	6	.273
Jul 02 at Harrisonburg 37 9 12 8 2 0 0 14 8 0 2 1 0 0 1 1 14 27 5 2 10 .269 Jul 03 at Covington 38 6 8 5 3 0 0 11 10 0 1 1 13 29 12 0 14 .266 Jul 05 at Waynesboro 27 16 12 15 3 2 0 19 7 0 0 1 1 13 29 12 0 14 .266 .21 0 0 10 12 14 .20 1 0 0 10 11 13 14 0 11 .272 Jul 07 at Staunton 43 10 11 7 1 0 2 18 7 1 1 2 1 0 11 11 11 277 30 20 4 14 277 30 20	Jun 28	WAYNESBORO	26	3	4	3	2	0	1	9	4	0	0	1	0	0	0	0	7	27	6	2	2	.269
Jul 03 at Covington 38 6 8 5 3 0 0 1 10 0 1 1 13 29 12 0 14 .266 Jul 05 at Waynesboro 27 16 12 15 3 2 0 19 7 0 0 0 1 10 2 0 6 15 5 0 6 .272 Jul 06 CULPEPER 34 8 10 7 1 0 2 18 7 1 1 2 1 0 10 27 12 1 9 .272 Jul 07 at Staunton 43 10 11 7 1 0 2 1 0 1 0 11 .21 10 11 31 14 0 11 .272 Jul 03 15 8 4 0 0 1 10 0 11 12 11 11 .272 11 .271 11 .272 11 .271	Jul 01	at Harrisonburg	35	4	7	2	1	0	0	8	7	0	1	0	0	0	0	0	8	24	7	1	11	.266
Jul 05 at Waynesboro 27 16 12 15 3 2 0 19 7 0 0 0 1 0 2 0 6 15 5 0 6 .272 Jul 06 CULPEPER 34 8 10 7 1 0 1 14 4 0 1 0 2 1 0 0 10 27 12 1 9 .272 Jul 07 at Staunton 43 10 11 7 1 0 2 18 7 1 1 2 1 0 11 31 14 0 11 .272 Jul 09 COVINGTON 36 11 15 8 4 0 0 1 0 2 0 3 5 24 6 2 11 .277 Jul 13 at Harrisonburg 37 1 6 1 1 0 0 1 1 1 0 1 7 30 20 4 <td>Jul 02</td> <td>at Harrisonburg</td> <td>37</td> <td>9</td> <td>12</td> <td>8</td> <td>2</td> <td>0</td> <td>0</td> <td>14</td> <td>8</td> <td>0</td> <td>2</td> <td>1</td> <td>0</td> <td>0</td> <td>1</td> <td>1</td> <td>14</td> <td>27</td> <td>5</td> <td>2</td> <td>10</td> <td>.269</td>	Jul 02	at Harrisonburg	37	9	12	8	2	0	0	14	8	0	2	1	0	0	1	1	14	27	5	2	10	.269
Jul 06 CULPEPER 34 8 10 7 1 0 1 14 4 0 1 0 2 1 0 0 10 27 12 1 9 272 Jul 07 at Staunton 43 10 11 7 1 0 2 18 7 1 1 2 1 0 11 31 14 0 11 272 Jul 09 COVINGTON 36 11 15 8 4 0 0 19 7 0 1 0 2 0 0 3 5 24 6 2 11 2777 Jul 11 HARRISONBURG 37 1 6 1 1 0 0 7 4 0 2 0 3 0 1 1 0 0 1 1 0 0 1 1 0 0 1 1 0 1 1 1 1 0 1 1 1 1 0 <td>Jul 03</td> <td>at Covington</td> <td>38</td> <td>6</td> <td>8</td> <td>5</td> <td>3</td> <td>0</td> <td>0</td> <td>11</td> <td>10</td> <td>0</td> <td>1</td> <td>0</td> <td>0</td> <td>0</td> <td>1</td> <td>1</td> <td>13</td> <td>29</td> <td>12</td> <td>0</td> <td>14</td> <td>.266</td>	Jul 03	at Covington	38	6	8	5	3	0	0	11	10	0	1	0	0	0	1	1	13	29	12	0	14	.266
Jul 07 at Staunton 43 10 11 7 1 0 2 18 7 1 1 2 1 0 11 31 14 0 11 .272 Jul 09 COVINGTON 36 11 15 8 4 0 0 19 7 0 1 0 2 0 0 3 5 24 6 2 11 .277 Jul 11 HARRISONBURG 37 1 6 1 1 0 0 7 4 0 2 0 3 5 24 6 2 11 .277 Jul 13 at Harrisonburg 37 9 12 6 3 3 0 21 5 0 1 0 0 8 27 9 2 8 .275 Jul 14 STAUNTON 33 10 11 10 2 0 0 3 0 2 1 5 27 10 2 12 .276 Ju	Jul 05	at Waynesboro	27	16	12	15	3	2	0	19	7	0	0	0	1	0	2	0	6	15	5	0	6	.272
Jul 09 COVINGTON 36 11 15 8 4 0 0 19 7 0 1 0 2 0 0 3 5 24 6 2 11 .277 Jul 11 HARRISONBURG 37 1 6 1 1 0 0 7 4 0 2 0 3 0 1 7 30 20 4 14 .273 Jul 13 at Harrisonburg 37 9 12 6 3 3 0 21 5 0 1 0 0 8 27 9 2 8 .275 Jul 14 STAUNTON 33 10 11 10 2 0 0 13 8 0 2 0 3 0 2 1 5 27 10 2 12 .276 Jul 17 WAYNESBORO 26 11 12 10 3 0 1 18 12 0 0 0 0 0	Jul 06	CULPEPER	34	8	10	7	1	0	1	14	4	0	1	0	2	1	0	0	10	27	12	1	9	.272
Jul 11 HARRISONBURG 37 1 6 1 1 0 0 7 4 0 2 0 3 0 0 1 7 30 20 4 14 .273 Jul 13 at Harrisonburg 37 9 12 6 3 3 0 21 5 0 1 0 0 8 27 9 2 8 .275 Jul 14 STAUNTON 33 10 11 10 2 0 0 13 8 0 2 0 3 0 2 1 5 27 10 2 12 .276 Jul 17 WAYNESBORO 26 11 12 10 3 0 1 18 12 0 0 3 1 0	Jul 07	at Staunton	43	10	11	7	1	0	2	18	7	1	1	2	1	0	1	0	11	31	14	0	11	.272
Jul 13 at Harrisonburg 37 9 12 6 3 3 0 21 5 0 1 0 0 8 27 9 2 8 .275 Jul 14 STAUNTON 33 10 11 10 2 0 0 13 8 0 2 0 3 0 21 2 0 3 0 2 1 0 0 8 27 9 2 8 .275 Jul 14 STAUNTON 33 10 11 10 2 0 0 13 8 0 2 0 3 0 2 11 5 27 10 2 12 .276 Jul 17 WAYNESBORO 26 11 12 10 3 0 1 18 12 0 0 0 0 0 0 0 0 0 0 0 0 0 0 0 0 0 2 0 0 0 0 0	Jul 09	COVINGTON	36	11	15	8	4	0	0	19	7	0	1	0	2	0	0	3	5	24	6	2	11	.277
Jul 14 STAUNTON 33 10 11 10 2 0 13 8 0 2 0 3 0 2 1 5 27 10 2 12 .276 Jul 17 WAYNESBORO 26 11 12 10 3 0 1 18 12 0 0 3 1 0 0 0 5 18 9 1 10 .281 Jul 17 WAYNESBORO 0	Jul 11	HARRISONBURG	37	1	6	1	1	0	0	7	4	0	2	0	3	0	0	1	7	30	20	4	14	.273
Jul 17 WAYNESBORO 26 11 12 10 3 0 1 18 12 0 0 3 1 0 0 0 5 18 9 1 10 .281 Jul 17 WAYNESBORO 0 1<	Jul 13	at Harrisonburg	37	9	12	6	3	3	0	21	5	0	1	0	1	1	0	0	8	27	9	2	8	.275
Jul 17 WAYNESBORO 0	Jul 14	STAUNTON	33	10	11	10	2	0	0	13	8	0	2	0	3	0	2	1	5	27	10	2	12	.276
Jul 18 at Culpeper 30 5 6 4 0 1 11 4 0 0 2 0 0 3 7 24 8 1 4 .279 Jul 19 COVINGTON 21 2 3 2 1 0 0 4 1 0 1 0 2 0 0 5 21 9 4 4 .279 Jul 20 CULPEPER 38 11 10 10 3 0 1 16 7 0 0 1 14 27 6 4 8 .276 Jul 21 at Covington 32 2 6 2 2 0 0 1 0 0 1 14 27 6 4 8 .276 Jul 21 at Covington 32 2 6 2 2 0 0 0 1 0 0 1 5 24 12 3 8 .273 Jul 22 at Culpeper <t< td=""><td>Jul 17</td><td>WAYNESBORO</td><td>26</td><td>11</td><td>12</td><td>10</td><td>3</td><td>0</td><td>1</td><td>18</td><td>12</td><td>0</td><td>0</td><td>3</td><td>1</td><td>0</td><td>0</td><td>0</td><td>5</td><td>18</td><td>9</td><td>1</td><td>10</td><td>.281</td></t<>	Jul 17	WAYNESBORO	26	11	12	10	3	0	1	18	12	0	0	3	1	0	0	0	5	18	9	1	10	.281
Jul 19 COVINGTON 21 2 3 2 1 0 0 4 1 0 1 0 2 0 0 5 21 9 4 4 .276 Jul 20 CULPEPER 38 11 10 10 3 0 1 16 7 0 0 1 10 1 4 .276 Jul 21 at Covington 32 2 6 2 2 0 0 8 4 0 0 1 14 27 6 4 8 .276 Jul 21 at Covington 32 2 6 2 2 0 0 8 4 0 0 1 15 24 12 3 8 .273 Jul 22 at Culpeper 22 1 4 1 0 0 4 2 0 0 0 1 0 3 18 8 0 6 .272	Jul 17	WAYNESBORO	0	0	0	0	0	0	0	0	0	0	0	0	0	0	0	0	0	0	0	0	0	.281
Jul 20CULPEPER3811101030116700010011427648.276Jul 21at Covington32262200840001015241238.273Jul 22at Culpeper221410004200010318806.272	Jul 18	at Culpeper	30	5	6	4	0	1	1	11	4	0	0	0	2	0	0	3	7	24	8	1	4	.279
Jul 21 at Covington 32 2 6 2 2 0 0 8 4 0 0 0 1 5 24 12 3 8 .273 Jul 22 at Culpeper 22 1 4 1 0 0 4 2 0 0 0 1 0 3 18 8 0 6 .272	Jul 19	COVINGTON	21	2	3	2	1	0	0	4	1	0	1	0	2	0	0	0	5	21	9	4	4	.276
Jul 22 at Culpeper 22 1 4 1 0 0 4 2 0 0 0 1 0 3 18 8 0 6 .272	Jul 20	CULPEPER	38	11	10	10	3	0	1	16	7	0	0	0	1	0	0	1	14	27	6	4	8	.276
	Jul 21	at Covington	32	2	6	2	2	0	0	8	4	0	0	0	1	0	0	1	5	24	12	3	8	.273
	Jul 22	at Culpeper	22	1	4	1	0	0	0	4	2	0	0	0	0	0	1	0	3	18	8	0	6	.272
	Totals		1236	288	336	237	64	11	24	494	247	1	57	12	57	5	19	25	312	957	327	76	341	

2024 Charlottesville Tom Sox Baseball Team Game-by-Game for Charlottesville (as of Jul 24, 2024) Pitching (All games)

Date	Opponent	ір	h	r	er	bb	so	2b	3b	hr	wp	bk	hbp	dp	ibb	score	w-l	sv	era
May 31	at Staunton	8.0	8	9	7	9	9	2	0	0	3	0	0	0	0	8-9	0-1	0	7.88
Jun 01	CULPEPER	9.0	5	3	2	7	9	0	0	1	0	0	2	0	0	10-3	1-1	0	4.76
Jun 02	WAYNESBORO	7.0	2	1	1	5	5	1	0	0	0	0	0	1	0	16-1	2-1	0	3.75
Jun 06	STAUNTON	8.0	1	0	0	2	12	0	0	0	0	0	1	0	0	10-0	3-1	0	2.81
Jun 07	at Culpeper	9.0	2	2	2	4	9	0	0	0	1	0	2	1	0	10-2	4-1	0	2.63
Jun 08	at Waynesboro	7.0	4	1	1	4	5	0	0	0	0	0	0	0	0	16-1	5-1	0	2.44
Jun 09	HARRISONBURG	9.0	15	12	8	4	9	1	0	2	1	0	1	0	0	8-12	5-2	0	3.32
Jun 11	COVINGTON	9.0	6	6	2	3	10	1	0	0	0	0	3	2	0	10-6	6-2	1	3.14
Jun 12	at Harrisonburg	8.0	9	10	7	5	12	3	0	0	1	1	2	0	0	1-10	6-3	1	3.65
Jun 13	at Staunton	9.0	5	1	1	4	9	0	0	0	1	0	0	2	0	4-1	7-3	2	3.36
Jun 14	CULPEPER	11.0	4	4	3	9	13	0	0	0	2	0	0	0	0	5-4	8-3	2	3.26
Jun 15	WAYNESBORO	9.0	5	2	1	2	8	1	0	0	1	0	1	0	0	10-2	9-3	2	3.06
Jun 16	at Covington	9.0	7	4	4	4	14	4	0	0	0	0	0	0	0	6-4	10-3	2	3.13
Jun 18	COVINGTON	9.0	6	2	2	1	11	2	0	1	1	0	0	0	0	11-2	11-3	2	3.05
Jun 19	at Culpeper	9.0	6	3	3	1	9	1	0	1	0	0	1	0	0	4-3	12-3	3	3.05
Jun 20	at Waynesboro	8.0	12	10	6	4	6	1	0	1	2	0	3	1	0	6-10	12-4	3	3.26
Jun 21	HARRISONBURG	9.0	7	5	3	9	9	0	0	0	0	0	1	2	0	9-5	13-4	4	3.24
Jun 22	at Staunton	9.0	8	5	5	7	15	0	0	1	2	0	1	0	0	11-5	14-4	4	3.35
Jun 23	STAUNTON	9.0	6	2	2	3	9	0	0	0	1	0	3	0	0	6-2	15-4	5	3.27
Jun 26	at Covington	5.0	3	1	1	2	3	0	0	0	2	0	0	1	0	5-1	16-4	5	3.23
Jun 27	STAUNTON	9.0	9	7	6	7	8	0	0	1	2	1	1	1	0	3-7	16-5	5	3.37
Jun 28	WAYNESBORO	9.0	4	2	0	3	12	0	0	0	1	0	1	1	0	3-2	17-5	5	3.21
Jul 01	at Harrisonburg	8.0	12	10	9	7	9	3	0	1	1	0	2	1	0	4-10	17-6	5	3.49
Jul 02	at Harrisonburg	9.0	11	7	7	2	8	3	0	0	3	0	0	1	0	9-7	18-6	5	3.64
Jul 03	at Covington	9.2	10	7	6	7	8	1	0	2	1	0	1	1	2	6-7	18-7	5	3.73
Jul 05	at Waynesboro	5.0	6	4	4	2	5	2	1	0	2	0	0	0	0	16-4	19-7	5	3.81
Jul 06	CULPEPER	9.0	8	5	3	10	8	0	0	0	1	0	0	0	0	8-5	20-7	6	3.78
Jul 07	at Staunton	10.1	12	11	10	14	10	5	0	2	1	0	2	4	1	10-11	20-8	6	3.99
Jul 09	COVINGTON	8.0	5	1	0	2	12	0	0	0	1	0	0	1	0	11-1	21-8	7	3.86
Jul 11	HARRISONBURG	10.0	5	3	1	6	6	2	0	0	1	0	1	2	1	1-3	21-9	7	3.75
Jul 13	at Harrisonburg	9.0	8	3	2	3	13	2	0	0	0	0	0	0	1	9-3	22-9	7	3.69
Jul 14	STAUNTON	9.0	4	4	3	3	4	1	1	0	1	0	1	1	0	10-4	23-9	7	3.67
Jul 17	WAYNESBORO	6.0	7	1	1	1	6	2	0	1	0	0	0	0	0	11-1	24-9	7	3.62
Jul 17	WAYNESBORO	0.0	0	0	0	0	0	0	0	0	0	0	0	0	0	0-0	24-9	7	3.62
Jul 18	at Culpeper	8.0	9	6	5	5	12	0	0	2	0	0	3	1	0	5-6	24-10	7	3.67
Jul 19	COVINGTON	7.0	6	1	0	2	3	0	0	0	1	0	1	0	0	2-1	25-10	8	3.59
Jul 20	CULPEPER	9.0	12	15	11	8	7	3	0	1	3	0	4	0	0	11-15	25-11	8	3.81
Jul 21	at Covington	8.0	8	6	5	6	8	1	0	0	2	0	1	0	0	2-6	25-12	8	3.85
Jul 22	at Culpeper	6.0	4	2	2	3	6	1	0	0	0	0	1	0	0	1-2	25-13	8	3.84
Totals		319.0	261	178	136	180	331	43	2	17	39	2	40	24	5	288-178	25-13	8	3.84



2024 Charlottesville Tom Sox Baseball Miscellaneous Stats for Charlottesville (as of Jul 24, 2024) (All games)



STARTERS SUMMARY

						Ро	sitior	า					1		I	Batti	ng O	rder			
Player	GS	р	с	1b	2b	3b	SS	lf	cf	rf	of	dh	1st	2nd	3rd	4th	5th	6th	7th	8th	9th
Ethan Gibson	29			3	5		17		2	1		1	13	11			1	2	2		
Robbie Lavey	26		12	6								8			14	9	2	1			
Cale Stricklin	26		20	3								3		2		1			3	12	8
Colby Wallace	25	1		5		10		1		1		8			4	18	2	1			
Sam Mummau	24			2	8	1	8	1		4			2						5	3	14
x-Johnnie Lopez	23				1	10		1	10	1			10	1	1		5	4	2		
Ryan Wynn	23				11	1	7	2		1		1	1	12			3	2	4	1	
x-Tommy Roldan	21	3								10		8		8	6	3	1				
Nick Parham	21			1	7	2	6	2		3				2					7	10	2
Dean Mihos	19							6	13				12					1	2	1	3
Cooper Blauser	14					11				3								9	4	1	
Caden Ferraro	14			12				2							3	3	8				
x-Jake Books	12							2		9		1			3	1	2	3	3		
Jack McMullan	11		6	1								4								8	3
x-Cade Belyeu	10								9	1				2	7	1					
x-David Wiley	9							5	2	1		1					2	5	2		
x-James Taussig	8							4		2		2						6	2		
Trevor Booton	7	7																			
James Hays	6	6																			
x-Gavin Miller	6			3		3										2	4				
x-Matthew Sicoli	6							4		1		1					3	1	1	1	
x-Landon Bruce	5				3			2													5
x-Blake Brookins	5			2				3									3	2			
x-Palmer O'Beirne	4	4																			
x-Hutson Trobaug	3	3																			
x-Isaac Fix	3	3																			
Chase Stryker	3	3																			
James Nunnallee	3							1	2								1		1		1
Isaac VanderWou	3				2			1									1	1			1
Bobby Olsen	2	2																			
Thomas Whelan	2	2																			
x-Ethan Sutton	2	2																			
x-Nick Sulpizio	1	1																			
x-Macho Santiago	1				1																1
Landon Abrahams	1	1																			
Nathan Fink	1							1												1	



2024 Charlottesville Tom Sox Baseball Overall Statistics for Charlottesville (as of Jul 24, 2024) (All games vs Culpeper Sorted by Batting avg)



Record: 5-3 Home: 3-1 Away: 2-2 : 0-0

Player	avg	gp-gs	ab	r	h	2b	3b	hr	rbi	tb	slg%	bb	hp	so g	jdp	ob%	sf	sh	sb-att	ро	а	e fld%
Ryan Wynn	.381	6-6	21	4	8	2	1	0	5	12	.571	3	0	6	0	.440	1	0	0-0	5	11	0 1.000
Colby Wallace	.318	6-6	22	4	7	0	0	1	5	10	.455	3	0	4	1	.400	0	0	1-1	18	1	1 .950
Robbie Lavey	.286	6-4	21	3	6	1	0	1	4	10	.476	2	0	3	1	.348	0	0	1-1	41	1	2.955
Ethan Gibson	.154	8-8	26	8	4	0	1	0	2	6	.231	6	0	8	0	.313	0	0	3-3	8	14	2 .917
x-Cade Belyeu	.600	2-2	5	4	3	0	0	3	5	12	2.400	2	2	1	0	.700	1	0	0-0	3	0	0 1.000
Nathan Fink	.500	1-1	2	0	1	0	0	0	0	1	.500	0	0	0	0	.500	0	0	0-0	0	1	0 1.000
x-Tommy Roldan	.444	3-3	9	3	4	1	0	0	5	5	.556	3	1	1	0	.571	1	0	0-0	2	1	0 1.000
Cooper Blauser	.385	4-4	13	2	5	0	0	1	6	8	.615	2	0	1	0	.438	1	0	0-0	1	5	0 1.000
x-James Taussig	.364	3-2	11	0	4	0	0	0	0	4	.364	0	0	4	0	.364	0	0	1-2	1	0	0 1.000
x-Johnnie Lopez	.308	4-2	13	2	4	0	0	0	2	4	.308	0	0	6	0	.308	0	0	0-0	5	2	1 .875
x-David Wiley	.286	2-2	7	1	2	0	0	0	1	2	.286	1	1	1	0	.444	0	0	0-0	5	0	0 1.000
Caden Ferraro	.267	4-4	15	4	4	1	0	0	2	5	.333	1	1	3	1	.353	0	0	0-0	21	3	2 .923
Dean Mihos	.250	5-2	8	2	2	0	0	0	2	2	.250	0	1	2	0	.333	0	0	1-1	7	0	0 1.000
Cale Stricklin	.222	6-5	9	3	2	0	0	0	1	2	.222	8	0	2	0	.588	0	0	0-0	42	5	0 1.000
x-Blake Brookins	.200	2-2	5	2	1	0	0	1	2	4	.800	2	0	1	0	.429	0	0	0-0	6	0	0 1.000
x-Landon Bruce	.200	2-1	5	2	1	0	0	0	0	1	.200	3	0	2	0	.500	0	0	2-2	1	1	1 .667
Sam Mummau	.154	4-4	13	4	2	0	0	0	2	2	.154	3	0	5	0	.313	0	1	1-1	11	7	2 .900
x-Gavin Miller	.143	2-1	7	1	1	0	0	1	1	4	.571	0	0	3	0	.143	0	0	0-0	1	2	1 .750
James Nunnallee	.125	2-2	8	1	1	0	0	0	0	1	.125	0	1	0	1	.222	0	0	0-0	5	0	0 1.000
Nick Parham	.067	5-4	15	2	1	1	0	0	0	2	.133	2	1	8	0	.222	0	0	0-0	5	7	1 .923
Jack McMullan	.000	5-3	12	0	0	0	0	0	2	0	.000	1	1	6	1	.133	1	0	0-0	10	1	0 1.000
x-Matthew Sicoli	.000	2-1	5	1	0	0	0	0	0	0	.000	2	0	2	0	.286	0	0	1-1	2	0	0 1.000
x-Jake Books	.000	2-1	4	0	0	0	0	0	0	0	.000	1	1	1	1	.333	0	0	0-0	0	0	0 .000
Isaac VanderWoude	.000	2-1	3	1	0	0	0	0	0	0	.000	2	0	3	0	.400	0	0	0-0	3	1	0 1.000
x-Macho Santiago	.000	1-1	2	0	0	0	0	0	0	0	.000	0	0	1	0	.000	0	0	0-0	0	1	1 .500
x-Ashur Caraher	.000	1-0	1	0	0	0	0	0	0	0	.000	0	0	1	0	.000	0	0	0-0	1	0	0 1.000
Landon Abrahamson	.000	1-0	0	0	0	0	0	0	0	0	.000	1	0	0	0	1.000	0	0	0-0	0	0	1 .000
Totals	.240	8	262	54	63	6	2	8	47	97	.370	48	10	75	6	.372	5	1	11-12	210	74	16 .947
Opponents	.196	8	255	40	50	5	0	5	30	70	.275	47	13	73	2	.346	3	6	18-20	204	56	15 .945

LOB - Team (70), Opp (76). DPs turned - Team (2), Opp (6).

(All games vs Culpeper Sorted by Earned run avg)

Player	era	w-l	app	gs	cg	sho	sv	ip	h	r	er	bb	so	2b	3b	hr	b/avg	wp	hp	bk s	sfa s	ha
Chase Stryker	3.68	0-1	2	2	0	0/0	0	7.1	5	3	3	6	5	1	0	0	.185	0	0	0	0	0
Ayden Alexander	5.40	1-0	4	0	0	0/0	0	6.2	3	5	4	3	2	0	0	1	.136	0	1	0	0	2
x-Isaac Fix	0.00	1-0	1	1	0	0/0	0	4.0	1	0	0	2	3	0	0	0	.083	0	0	0	0	1
Daniel Powell	0.00	0-0	2	0	0	0/0	2	2.2	1	1	0	3	6	0	0	0	.111	1	0	0	0	0
Ryan Grzesiak	0.00	0-0	1	0	0	0/0	0	2.2	2	0	0	0	3	0	0	0	.222	0	1	0	0	0
x-Ethan Sutton	0.00	0-0	1	0	0	0/0	0	1.0	0	0	0	0	1	0	0	0	.000	0	0	0	0	0
Bobby Olsen	0.00	1-0	1	0	0	0/0	0	0.1	0	0	0	0	0	0	0	0	.000	0	0	0	0	0
x-Palmer O'Beirne	1.69	0-0	1	1	0	0/0	0	5.1	2	1	1	1	4	0	0	0	.111	0	0	0	0	0
Thomas Whelan	1.80	0-0	3	0	0	0/0	0	5.0	4	2	1	9	5	0	0	0	.235	1	0	0	1	1
x-Will Pearson	2.84	0-0	4	0	0	0/0	0	6.1	4	3	2	6	7	0	0	0	.174	1	2	0	0	0
x-Marco Levari	3.38	0-0	2	0	0	0/0	0	5.1	5	2	2	1	8	1	0	1	.238	1	1	0	0	1
Garrett Mason	3.86	0-0	2	0	0	0/0	0	2.1	3	1	1	0	4	2	0	0	.300	0	1	0	0	0
James Hays	4.50	0-0	1	1	0	0/0	0	4.0	5	3	2	2	6	0	0	1	.294	0	0	0	0	0
Dean Kampschror	5.40	0-1	2	0	0	0/0	0	1.2	1	1	1	1	2	0	0	0	.167	0	0	0	0	0
x-Nick Sulpizio	5.40	0-0	1	0	0	0/0	0	1.2	1	1	1	1	2	0	0	0	.143	1	1	0	0	0
Trevor Booton	6.00	0-0	1	1	0	0/0	0	3.0	3	2	2	2	4	0	0	1	.231	0	0	0	0	0
x-Brett Gastman	7.11	2-0	3	0	0	0/0	0	6.1	7	8	5	2	4	1	0	0	.292	0	4	0	2	0
Frank Menendez	10.80	0-0	1	0	0	0/0	0	1.2	1	2	2	1	3	0	0	1	.167	0	2	0	0	0
x-Tommy Roldan	10.80	0-0	1	1	0	0/0	0	1.2	2	2	2	4	2	0	0	0	.333	0	0	0	0	1
Landon Abrahamson	18.00	0-1	1	1	0	0/0	0	1.0	0	3	2	3	2	0	0	0	.000	2	0	0	0	0
Totals	3.99	5-3	8	8	0	0/0	2	70.0	50	40	31	47	73	5	0	5	.196	7	13	0	3	6
Opponents	5.29	3-5	8	8	0	0/0	1	68.0	63	54	40	48	75	6	2	8	.240	8	10	0	5	1

PB - Team (9), R Lavey 4, J McMullan 3, C Stricklin 2, Opp (7). Pickoffs - Team (2), B Gastman 2. SBA/ATT - C Stricklin (8-10), R Lavey (9-9), W Pearson (3-4), C Stryker (3-3), T Booton (2-2), N Sulpizio (2-2), T Whelan (2-2), A Alexander (1-2), L Abrahamson (2-2), B Gastman (2-2), M Levari (1-1), J McMullan (1-1).







