

OVERALI

E 2025 GAME NOTES



FOUR-TIME VBL CHAMPIONS | SIX VBL CHAMPIONSHIP APPEARANCES

CONTACT: NATHAN SCHWARTZ | E: NATHANSCHWARTZ@TOMSOX.ORG | C: (301) 980-5319

2025 SCHEDULE

	/ERAI		0-1
	ME		0-1
RO			0-0
511	REAK		L1
Sat	5/31	HARRISONBURG	L 9-1
Sun	6/1	WOODSTOCK	1 p.m.
Tue	6/3	at Waynesboro	7 p.m.
Wed	6/4	FRONT ROYAL	7 p.m.
Thu	6/5	at Covington	6:30 p.m.
Fri	6/6	STAUNTON	7 p.m.
Sat	6/7	WAYNESBORO	4 p.m.
Sun	6/8	at Winchester	7 p.m.
Tue	6/10	CULPEPER	7 p.m.
Wed	6/11	at Staunton	7:30 p.m.
Thu	6/12	STRASBURG	7 p.m.
Fri	6/13	at Culpeper	7 p.m.
Sat	6/14	COVINGTON	4 p.m.
Sun	6/15	at Purcellville	7 p.m.
Tue	6/17	at Strasburg	7 p.m.
Thu	6/19	HARRISONBURG	7 p.m.
Fri	6/20	at Waynesboro	7 p.m.
Sat	6/21	at Culpeper	7 p.m.
Sun	6/22	NEW MARKET	1 p.m.
Mon	6/23	at Culpeper	7 p.m.
Tue	6/24	STAUNTON	7 p.m.
Wed	6/25	at Covington	6:30 p.m.
Thu	6/26	at Woodstock	7 p.m.
Fri	6/27	WAYNESBORO	7 p.m.
Sat	6/28	at Staunton	7:30 p.m.
Sun	6/29	PURCELLVILLE	1 p.m.
Tue	7/1	at Harrisonburg	7 p.m.
Wed	7/2	at Covington	6:30 p.m.
Thu	7/3	STAUNTON	7 p.m.
Sat	7/5	HARRISONBURG	4 p.m.
Sun	7/6	WINCHESTER	1 p.m.
Tue	7/8	at Waynesboro	7 p.m.
Wed	7/9	CULPEPER	7 p.m.
Thu	7/10	at Front Royal	7 p.m.
Fri	7/11	COVINGTON	7 p.m.
Sat	7/12	at Harrisonburg	7 p.m.
Wed	7/16	at New Market	7:30 p.m.
Thu	7/17	CULPEPER	7 p.m.
Fri	7/18	COVINGTON	7 p.m.

All times Eastern & subject to change. Home games indicated in CAPS & BOLD.

at Harrisonburg

WAYNESBORO

at Staunton

7/19

7/20

7/21

Sat

Sun

Mon

GAME 1 | SUNDAY, JUNE 1 | 1:00 PM | vs. WOODSTOCK | CHO AIRPORT FIELD

WATCH: FACEBOOK & YOUTUBE LIVE | LISTEN: VBL AUDIO

Commentators: Daniel Stein & Landon Weaver



WOODSTOCK RIVER BANDITS

1-0

Head Coach: Mike Bocock 746-543 (34th season)

PROBABLE STARTER
LHP JOSEPH DIMINO

CHARLOTTESVILLE TOM SOX

0-1

Head Coach: Randy Tomlin 30-16 (2nd season)



PROBABLE STARTER
RHP ELI DEROSSI-CYTRON

SERIES HISTORY

ALL-TIME: CHARLOTTESVILLE LEADS 16-8 | STREAK: W2 | LAST MEETING: W, 9-3 (7/24/23) IN WOODSTOCK: 8-3 | IN CHARLOTTESVILLE: 8-5 | POSTSEASON: 2-0 | LAST 10: 6-4

SOUR SEASON OPENER

- The Charlottesville Tom Sox dropped their 2025 season opener, 9-1, at the hands of the Harrisonburg Turks
- Charlottesville's bats were ice cold, as its only two hits came on an infield single by Tanner Schaedel (Old Dominion), and an RBI double by Jett Bristow (Virginia)
- The Tom Sox are now 2-8 all-time in season openers, losing each of the last four

10TH SEASON OF TOM SOX BASEBALL

- 2025 marks the tenth season of Charlottesville Tom Sox
 baseball
- Since 2015, the team's inaugural season, the 'Sox have won four Valley League Championships, appeared in the championship series six times, and been a step in over 30 professional player's journeys
- Over the last decade, the Tom Sox have won 253 games, and have a winning percentage of .602

RETURNING 'SOX

7 p.m.

1 p.m.

7:30 p.m.

- The Tom Sox are excited to welcome back three players from last year's Valley League title team back to CHO Airport Field at Charlottesville High School
- James Nunnallee (Virginia), Kaegan Costa (Paul D Camp CC), and Trevor Booton (Auburn) were all on last year's team, and are on this year's Opening Day roster

COAST TO COAST

- The Opening Day roster for the Tom Sox features 26 players from Division I and three Junior College players across 15 conferences in college baseball
- The highest represented conference is the ACC with six active players
- The 'Sox are from eight states across the country (Florida, Georgia, Illinois, Kentucky, Maryland, North Carolina, Pennsylvania, Virginia), with Virginia being the most represented (14 players)

A JAM-PACKED SCHEDULE

- The Valley Baseball League and Charlottesville Tom Sox have announced exciting changes for the 2025 schedule
- Inter-division play returns this season as part of the 42game slate, with every team playing each team in their own division six times (three home and three road), and every team in the other division twice (one home and one road)
- New game times are coming to CHO Airport Field at Charlottesville High School this year, with Saturday home games beginning at 4 p.m., and Sunday home games starting at 1 p.m.
- Another exciting change this season revolves around the brand-new playoff format, which grants a playoff berth to all 12 teams
- The top two seeds in each division will receive a first-

YESTERDAY'S LINEUP

Pos.	#	Name	School	B/T	Avg.	R	Н	RBI	BB	OPS	SB-ATT	Of Note (Spring Season)
CF	14	Kyle Langley	James Madison	L/L	.000	0	0	0	0	.000	1-1	11 multi-hit games
2B	19	Hudson Lutterman	Virginia Tech	R/R	.000	0	0	0	1	.333	0-0	3 RBI vs. North Carolina & NC State
SS	3	Adonys Velez	FIU	R/R	.000	0	0	0	0	.000	0-0	Three-hit hame vs. FGCU
3B	10	Patrick Niehus	Gardner-Webb	R/R	.000	0	0	0	0	.000	0-0	Did not appear this spring
DH	18	Jackson Sirois	Virginia	R/R	.000	0	0	0	0	.000	0-0	First collegiate hit was a 2-R HR
1B	15	Tanner Schaedel	Old Dominion	R/R	.500	1	1	0	2	1.250	0-0	First collegiate hit was a 2-R HR
RF	21	Jett Bristow	Virginia	R/R	.333	0	1	1	0	1.000	0-0	Rising freshman at Virginia
С	1	Jesus Cesari	SEARK	R/R	000	0	18	0	0	.000	0-0	Hit five doubles this spring
LF	24	Elijah Coston	VCU	L/L	.000	0	1	0	1	.500	0-0	Two-way player at VCU

1st Base Coach: Joey Davis | 3rd Base Coach: Randy Tomlin | Mound Visits: Chris Glaize | Pitching Changes: Randy Tomlin

QUICK FACTS

T	E	A	Λ	И
ш	Ы	m	П	1

Name	Charlottesville Tom Sox
Location	Charlottesville, Virginia
Founded	2014
Governing Org	Charlottesville Community
	Baseball, Inc.
Colors	Green, Blue, Grey
Mascot	. Prairiewether Lewis ("Lewie")
League	Valley Baseball League (VBL)
President/Gene	ral ManagerChesley Mullins
Vice President	Jud Foster
Treasurer	Michael Phillips

STADIUM

Home Stadium	Charlottesville High School
Capacity	3,256
Dimensions	LF-320, CF-385, RF-290

COACHING STAFF

Head Coach	Randy Tomlin
Alma Mater	Liberty
Year with Charlottesville	2nd
Assistant Coach	Chris Glaize
Alma Mater	Bridgewater
Year with Charlottesville	1st
Assistant Coach	Joey Davis
Alma Mater	Ohio Dominican
Year with Charlottesville	1st
Assistant Coach	Jim Darin
Alma Mater	Virginia/Averett
Year with Charlottesville	4th (2nd stint)
Assistant Coach	Coy Tomlin
Year with Charlottesville	2nd
Assistant Coach	. Thomas Abell
Year with Charlottesville	1st

PROGRAM HISTORY

First Season2	2015
All-Time Record (10th season) 253-167 (.	602)
VBL Championships4 (2017, '19, '22,	'24)
Finals Appearances 6 (2017-19, 2022	-24)

O ''I T O

MEDIA INFO

X/ IWIπer	@Cville lomSox
Instagram	@cvilletomsox
Facebook	@CvilleTomSox
YouTube	@cvilletomsox
TikTok	@cvilletomsox
Website	TomSox.org
	· ·

Primary Contact	t Nathan Schwartz
Email	.nathanschwartz@tomsox.org
Phone	(301) 980-5319

round bye, while seeds 3-6 play their preliminary singleelimination game, then the remaining teams will play out the quarterfinal and semifinal games in order to determine who punches each division's ticket to the championship, which remains a three-game series

A MAGICAL 2024

- It was a magical season in Charlottesville a year ago, as the Tom Sox brought home the VBL title for the fourth time in franchise history
- Throughout the regular season, the 'Sox were stellar, as they secured their second consecutive VBL regular season crown, finishing 0.5 games ahead of Purcellville at 26-13 on the year
- They carried home a division title for the fourth straight season, winning the South by four games over Harrisonburg
- The Tom Sox rolled through June with relative ease, going 17-4, scoring in double-digits in nine of those 21 games
- The 'Sox felt more adversity in July as rosters began to turn over, but they never lost consecutive games until after they locked up the division title
- Colby Wallace (East Carolina) paced Charlottesville's offense in the regular season, winning the league batting title with a .470 batting average
- He added a team-leading .464 on-base percentage and also ranked among the league's best in slugging percentage (.489)
- Including the playoffs, Wallace hit for a team-best .348 batting average, tallied 10 extra base hits, and drove in 22
- Ryan Wynn (Wofford) and Robbie Lavey (George Washington) also put forth impressive seasons
- Lavey paced the team among active players with six home runs (including playoffs), while Wynn ranked among the league's top five sluggers with seven doubles, three triples, a home run, and a .467 slugging percentage
- A variety of arms led the 'Sox throughout the year, including Chase Stryker, who held a 2.27 ERA in 35.2 innings, and James Hays (Stetson) who carried a 3.94 ERA in 32 innings
- Trevor Booton (Auburn), Daniel Powell, (Kennesaw State), Ryan Grzesiak (Florida Southwestern), Bobby Olsen (Villanova), and Will Pearson (Iowa) were among those making the biggest impacts out of the bullpen
- In the playoffs, the Tom Sox faced adversity multiple times
- In the South Division Championship Series, Culpeper took game one, 4-1, putting the 'Sox in elimination mode
- In response to the game one loss, the 'Sox put up 27 runs across the next two games, winning game two, 8-1, and game three, 19-2 in seven innings
- The 19 runs scored in game three is a Tom Sox playoff record, and tied the franchise record for most runs scored in a game
- In the Valley League Championship Series against Purcellville, the Tom Sox and Cannons put on a show
- In game one, the Cannons led 5-3 in the bottom of the eighth, but Robbie Lavey (George Washington) came up clutch with a two-run single to tie the game
- In extras, Sam Mummau (Jacksonville) blasted a walk-off two run homer to give the 'Sox a 1-0 series lead
- Game two was a much different story for the 'Sox though
- Charlottesville scored seven runs in its first two at-bats, but then Purcellville responded to that deficit with 21 unanswered runs, and evened the series with a 21-8 run-rule win
- In the deciding game three, it was the Cannons taking an early lead, holding a 4-0 advantage going into the bottom of the fifth
- The Tom Sox responded with a six-run fifth, highlighted by RBI singles from Colby Wallace (East Carolina) and Caden Ferraro (Blinn)
- Chase Stryker limited the Cannons offense in the middle innings, and Cooper Blauser's two-run homer in the eighth provided the insurance Charlottesville needed
- Daniel Powell struck out the side in the ninth, sealing the fourth Valley League Championship in Charlottesville Tom

Sox franchise history

COACHES CORNER

- Randy Tomlin, the reigning VBL South Division Coach of the Year, returns to Charlottesville for his second season at the helm of the Tom Sox
- Last season, Tomlin became the third Tom Sox head coach to earn Coach of the Year honors, joining Corey Hunt (2017) and Kory Koehler (2021)
- Tomlin led the 'Sox to a 30-15 overall record in his first season, a league-best 26-13 regular season record, and the fourth Valley Baseball League Championship in team history
- Tomlin is also the current head coach at Liberty Christian Academy
- Under Tomlin, the Tom Sox finished top three in the VBL in batting average, runs scored, ERA and WHIP during the regular season
- Randy's son, Coy Tomlin, also returns for his second season as an assistant coach, where he will continue to bring infectious energy to the ballpark each night
- Assistant coaches Thomas Abell, Jim Darin, Joey Davis (Hitting), and Chris Glaize (Pitching) round out the 2025 staff
- Darin, previously on Corey Hunt's staff from 2017-2019, rejoins the staff after three trips to the Valley League Championship where he helped mentor players such as Vinnie Pasquantino, Connor Gillespie and Carson Spiers
- Joey Davis joins the staff as this year's hitting coach
- Davis, a two-time World Series champion, spent 10 years as a major league scout for the Toronto Blue Jays, Philadelphia Phillies, and Atlanta Braves, and has previously coached at Berry College, St. Leo College, Western Kentucky, as well as both the Blue Jays and Phillies organizations
- Chris Glaize, who will serve as the pitching coach for the 2025 season, is currently the head coach at Brookville High School in Lynchburg, VA, and has previously served as an assistant coach for the Purcellville Cannons and Winchester Royals

SCOUTING THE RIVER BANDITS

- Woodstock also began their 2025 campaign on Saturday, but the River Bandits came out on the winning side, taking care of Strasburg, 5-2
- Barrett Eldridge led the charge for Woodstock, hitting the go-ahead three-run homer in the bottom of the eighth
- He then came out onto the mound for the ninth and pitched a scoreless frame to earn the save
- The River Bandits offense struggled otherwise, only collecting three total hits, but Woodstock's six pitchers allowed just two runs on five hits and recorded 11 strikeouts in the win
- The last time that Charlottesville and Woodstock met was in a doubleheader at CHO Airport Field on July 24, 2023
- The Tom Sox swept the doubleheader, taking game one, 11-8, and game two, 9-3
- Today's game is the 25th all-time meeting between the two teams, with the 'Sox holding a 16-8 advantage

'SOX ON THE ROAD TO OMAHA

- Several former Tom Sox are playing in this year's NCAA Tournament with their eyes set on reaching the College World Series in Omaha, NE
- The 'Sox are represented in 10 of the 16 NCAA Regionals across the country, including six players playing in the Conway Regional hosted by Coastal Carolina
- 2024 'Sox: Blake Brookins (Florida), Cade Belyeu (Auburn), Cale Stricklin (Auburn), Colby Wallace (East Carolina), Dean Mihos (Coastal Carolina), Ethan Sutton (Georgia), Frank Menendez (Florida), Jake Books (Coastal Carolina), James Hays (Stetson), James Taussig (UTSA), Landon Abrahamson (Dallas Baptist), Nick Parham (East Carolina)
- 2023 'Sox: Alex Bouche (East Carolina), David Utagawa (UC Irvine), Derek Williams (Miami), Hayden Smith

(Kentucky, Jake Bennett (Dallas Baptist), Justin Thomas (Arkansas), Salvy Alvarez (Stetson), Sergio Rivera (Bethune-Cookman), Zach Root (Arkansas)

• 2022 'Sox: Jackson Nove (Kentucky), John Armstrong (Auburn), Tyler McLoughlin (Georgia)

'SOX IN THE PROS

- Four former Tom Sox are currently playing in the majors (Connor Gillispie - Marlins, Vinnie Pasquantino - Royals, Carson Spiers - Reds, Wyatt Langford - Rangers)
- Gillispie, Pasquantino, and Spiers all played for Charlottesville in 2017 when the 'Sox won their first VBL title, while Langford played for the Tom Sox in 2021
- The 'Sox also have 29 former players currently playing Minor League Baseball
- Kyle Nicolas, who pitched for Charlottesville in 2018, made his MLB Debut with the Pittsburgh Pirates in 2023, and has

appeared in 62 games

Nicolas is currently playing for the Pirates AAA affiliate, the Indianapolis Indians

A WINNING MODEL

- . The Tom Sox have been the Valley League's most successful team since winning their first title in 2017
- The 'Sox have appeared in all but one championship series since 2017 and have won the league title in four of the last seven seasons
- Charlottesville's 190-99 record since the start of the 2017 season is the best in the VBL
- · Charlottesville's seven championship appearances and four titles since 2017 are both the most in the VBL over that
- The Tom Sox have won the VBL title in alternating seasons since 2017 ('17, '19, '22 (2020 season cancelled), '24)

AROUND THE LEAGUE

VALLEY LEAGUE STANDINGS

NORTH

	W-L	PCT.	LAST 10	STREAK
1. Front Royal	1-0	1.000	1-0	W1
Winchester	1-0	1.000	1-0	W1
Woodstock	1-0	1.000	1-0	W1
4. New Market	0-1	.000	0-1	L1
Purcellville	0-1	.000	0-1	L1
Strasburg	0-1	.000	0-1	L1

SOUTH

	W-L	PCT.	LAST 10	STREAK
1. Harrisonburg	2-0	1.000	2-0	W2
Staunton	2-0	1.000	2-0	W2
3. Charlottesville	0-1	.000	0-1	L1
Culpeper	0-1	.000	0-1	L1
5. Covington	0-2	.000	0-2	L2
Waynesboro	0-2	.000	0-2	L2

TONIGHT'S MATCHUPS

	Time
Front Royal at Covington	4 ET
Winchester at Harrisonburg	4 ET
Staunton at Strasburg	6 ET
Culpeper at Purcellville	7 ET
Waynesboro at New Market	7:30 ET

SOUTH DIV. PLAYERS OF THE WEEK

Jason Ban (.000)

Jason Ban (1 00)

TALE OF THE TAPE 🤅

OFFENSE DEFENSE

Woodstock		Charlottesville
.120	Batting Avg.	.069
.613	0PS	.285
5	Runs/Game	1
1	Doubles	1
1	Home Runs	N/A
8	Walks/Game	4
8	Strikeouts/Game	13
3-4 (75%)	Stolen Bases-Att. (Pct.)	1-1 (100%)

Woodstock		Charlottesville
2.00	ERA	8.00
.278	Opponent BA	.308
5	Walks per 9 IP	9
11	Strikeouts per 9 IP	12
2.2	Strikeouts per Walk	1.33
1.11	WHIP	2.33
1.000%	Fielding Pct.	.941
0	Errors	2

DEFENSE

Two players (.000)

B. Sharpsteen (.50)

		OFFENSE
Woodstock		Charlottesville
Hunter Miller (.500)	Batting Avg.	Tanner Schaedel (.500)
Barrett Eldridge (1.250)	0PS	Tanner Schaedel (1.25)
Jake Courville (2)	Runs	Tanner Schaedel (1)
Barrett Eldridge (3)	RBI	Jett Bristow (1)
JT Anderosky (1)	Doubles	Jett Bristow (1)
Barrett Eldridge	Home Runs	N/A
Three players (2)	Walks	Tanner Schaedel (2)
Three players (1)	Stolen Bases	Kyle Langley (1)

Min: 2.7 PA/team game Average stats include active players only

Woodstock		Charlottesville
Five players (0.00)	ERA	Jason Ban (0.00)
Three players (2.0)	Innings Pitched	Four players (2.0)
Zane Starling (1)	Wins	N/A
Barrett Eldridge (1)	Saves	N/A
Justin Silverstein (2)	Walks	Riley Roarty (3)
Justin Silverstein (4)	Strikeouts	Bradley Link (5)

Opponent AVG WHIP Min: 0.8 IP/team game | Average stats include active players only

MEDIA INFORMATION

COMMUNICATIONS: Nathan Schwartz handles communications for the Charlottesville Tom Sox. For any questions, interviews, or requests, contact Nathan at nathanschwartz@ tomsox.org or (301) 980-5319.

INTERVIEWS: All interviews must be arranged with prior notice by contacting Nathan Schwartz. Most interviews will take place prior to and during batting practice on game days. 24 hours of advance notice is appreciated.

ADMISSION: Media should mention their affiliation at the gate to receive free admission.

FACILITIES: The Tom Sox are unable to provide a standard press box for coverage. Print media are encouraged to cover the game from atop the press box or in the stands. Cameras are allowed throughout the stadium.

LIVE STATS: The Valley League's live statistics are powered by Pointstreak. Access all live VBL games at bit.ly/VBLLiveStats.

WATCH & LISTEN: All Tom Sox home and away games are available to view live by visiting the Charlottesville Tom Sox Facebook page or Tom Sox YouTube channel. Audio-only streams are available on the Valley Baseball League Audio Network at bit.ly/VBLAudio.

FOLLOW THE SOX: The most up-to-date team information is located on the team's official social media accounts. @CvilleTomSox.







WATCH MORE: The Tom Sox YouTube channel provides an inside look into Tom Sox baseball. Check out more at Tom Sox YouTube channel.

LAST MEETING

Charlottesville 9, Woodstock 3 (7 innings) Jul 24, 2023 at Charlottesville, VA (CHO Airport Field)

BATTING	AB	R	Н	RBI
Kyle Edwards SS	4	1	0	0
Brice Martinez 2B	3	1	0	0
Chris Arroyo 1B	4	1	2	1
Aidan Teel DH	3	2	1	0
Henry Ford 3B	4	2	1	0
Jacob Ference C	2	1	2	1
Brady Gumpf LF	2	1	1	0
Sergio Rivera CF	1	0	0	2
Garrett Spikes RF	4	0	1	2
Totals	27	9	8	6

PITCHING	IP	Н	R	ER	BB	S0
Braden Halladay (W, 3-0)	5.0	5	3	2	2	2
Lucas Cash	2.0	0	0	0	1	1
Totals	7.0	5	3	2	3	3

				AC1	TIVE I	ROSTER	
No.	Name	Pos.	B/T	Ht.	Wt.	Year	Hometown / School
1	Jesus Cesari	UTL	R/R	5'8	160	S0	Charlottesville, VA / Southeast Arkansas College
3	Adonys Velez	INF	R/R	6'1	190	S0	Orlando, FL / Florida International
4	JD Wolff	UTL	L/R	5'8	170	S0	Greencastle, PA / Air Force
6	Kaegan Costa	С	R/R	5'11	190	JR	Palmyra, VA / Paul D Camp
10	Patrick Niehus	INF	R/R	6'2	200	S0	Bradenton, FL / Gardner-Webb
11	Bradley Link	RHP	R/R	5'10	180	R-S0	Palm Beach Gardens, FL / Pensacola State College
12	Riley Roarty	RHP	L/R	6'5	205	S0	Midlothian, VA / VCU
14	Kyle Langley	0F	L/L	5'11	185	JR	Arlington, VA / James Madison
15	Tanner Schaedel	INF	R/R	6'2	190	S0	Virginia Beach, VA / Old Dominion
18	Jackson Sirois	INF	R/R	6'0	180	S0	Leesburg, VA / Virginia
19	Hudson Lutterman	INF	R/R	5'10	185	S0	La Grange, KY / Virginia Tech
20	Alex Bingler	LHP	L/L	6'3	200	S0	Charlottesville, VA / James Madison
21	Jett Bristow	0F	R/R	6'4	196	FR	Richmond, VA / Virginia
22	Lane Duff	LHP	R/L	6'3	200	R-S0	Forest, VA / James Madison
23	Eli DeRossi-Cytron	RHP	R/R	6'3	203	R-S0	Frederick, MD / Mount St. Mary's
24	Elijah Coston	0F	L/L	6'2	195	S0	Chester, VA / VCU
25	Tim Lawson	RHP	L/L	6'4	220	S0	Chapel Hill, NC / North Carolina
26	Braden Weaver	0F	R/R	5'10	190	R-FR	Forest, VA / Liberty
27	Tristan Dietrich	LHP	R/L	6'5	194	JR	Phoenixville, PA / Florida International
32	Dawson Newman	LHP	R/L	6'2	180	S0	Chesapeake, VA / Coastal Carolina
35	Trevor Booton	RHP	R/R	6'4	220	R-S0	LaGrange, GA / Auburn
36	Evan Alwine	RHP	R/R	6'5	225	JR	Altoona, PA / Florida International
37	Jason Ban	LHP	L/L	6'2	205	JR	Glenview, IL / Davidson
39	Walker Buchanan	0F	R/R	6'3	230	JR	Jupiter, FL / Virginia
40	Andrew Mannelly	0F	L/L	6'0	200	SR	Sandy Springs, GA / Wofford
42	JT Gibson	LHP	R/L	6'4	215	R-JR	McLean, VA / Kennesaw State
44	Gian De Castro	UTL	L/R	6'4	225	S0	Weston, FL / Arizona State
45	Addison Stockham	LHP	L/L	6'3	225	JR	Lexington, KY / Eastern Kentucky
	James Nunnallee	0F	L/R	6'0	185	S0	Aldie, VA / Virginia

COACHING STAFF	Pi	RONOUNCIA	ATION GUIDE	
HEAD COACH: 29 Randy Tomlin (2nd season)	Evan Alwine	All-wine	Hudson Lutterman	L00T-er-man
ASSISTANT COACH: 17 Jim Darin (4th)	Eli DeRossi- Cytron	Sit-trin	Patrick Niehus	KNEE-us
	Tristan Dietrich	Dee-trick	Tanner Schaedel	Shay-dull
ASSISTANT COACH: 28 Coy Tomlin (2nd)	Chris Glaize	Glaze	Jackson Sirois	Sih-R0Y
ASSISTANT COACH: 34 Joey Davis (1st)	Kaegan Costa	Kay-gan	Adonys Velez	Ve-lez
ASSISTANT COACH: 41 Thomas Abell (1st)				

ASSISTANT COACH: 50 Chris Glaize (1st)

TONIGHT'S STARTER





YEAR BATS/THROWS R-SO R/R HEIGHT WEIGHT 6'3"

203 lbs

ELI **DEROSSI-CYTRON** RIGHT-HANDED PITCHER

SEASON STATS

ERA	W-L	APP	GS	CG	SH0	SV	IP	Н	R	ER	BB	SO	2B	3B	HR	B/Avg	WP	HBP	BK	SFA	SHA

WHIP P/START K/9 BB/9 K/BB H/9

ER ALLOWED BY INNING

INN	1	2	3	4	5	6	7	8	9	EX.
Runs	0	0	0	0	0	0	0	0	0	0

SEASON GAME-BY-GAME

DATE	OPPONENT	IP	H	R-ER	BB	K	XBH	NP	DEC

TOM SOX PITCHING - SEASON

	W-L (S)	ERA	IP	Н	R-ER	BB	S0	BAA	HR
Totals									
Starters									
Bullpen									
Home									
Road									
May									
June									
July									

- SEASON HIGHS -

INNINGS PITCHED (START)

INNINGS PITCHED (RELIEF)

STRIKEOUTS

HITS ALLOWED

ER ALLOWED

WALKS ALLOWED

BATTERS FACED

SEASON NOTES (AT MSM)

- Tossed two quality starts in first year with the Mountaineers (3/9 vs. Sacred Heart, 5/16 vs. Manhattan)
- Had five or more strikeouts in six apperances
- · Multiple strikeouts in all but one appearance
- Opened 2025 season with four scoreless innings at Norfolk State (2/14)

PITCHER NOTES



11 BRADLEY LINK

POS HT WT B/T YR RHP 5'10" 180 R/R R-S0

PENSACOLA STATE COLLEGE PALM BEACH GARDENS, FL

>>>>>>>

LAST APPEARANCE 5/31 vs. Harrisonburg

FINAL LINE

L, 2.0 IP, 5 H, 3 ER, 1 BB, 5 K

0-1, 0 SV, 2.0 IP, 13.50 ERA, 1 BB, 5 K

Was first player to take the mound for the Tom Sox in the 2025 season

- Collected five strikeouts in two innings of work Served as a steady late game relief arm and made a few starts for PSC this spring
- Held a 8.51 K/9 across 24.1 innings pitched
- Pitched three scoreless innings and picked up a win against Northwest Florida State College (4/12)
- Fired in 3.2 scoreless innings and only allowed one hit against Florida Southwestern (5/2)
- Registered three or more strikeouts five times

SEASON HIGHS (AT PSC)

INNINGS: 3.2 (5/2 @ Florida

Southwestern) **HITS ALLOWED:** 5

ER ALLOWED: 4
BB ALLOWED: 2 (5x)

STRIKEOUTS: 5 (4/26 @ Chipola

College)

BATTERS FACED: 16 PITCHES: 49 (5/2 @ Florida

Southwestern)



12 RILEY ROARTY

POS HT WT B/T YRRHP 6'5" 205 L/R S0

VCU MIDLOTHIAN, VA

LAST APPEARANCE 5/31 vs. Harrisonburg

FINAL LINE

2.0 IP, 3 H, 4 R (3 ER), 3 BB, 1 K

0-0, 0 SV, 2.0 IP, 13.50 ERA, 3 BB, 1 K

Saw consistent opportunities during weekend series in his first season of college baseball

- Picked up first collegiate strikeout in first collegiate appearance at North Carolina (2/25)
- Had multiple strikeouts vs. Virginia, Fordhman, St. Bonaventure and Richmond

SEASON HIGHS (AT VCU)

INNINGS: 3.1 (5/4 @ St. Bonaventure) **HITS ALLOWED:** 5 (5/4 @ St.

Bonaventure)

ER ALLOWED: 5 (5/10 vs. Richmond) **BB ALLOWED:** 5 (5/10 vs. Richmond)

STRIKEOUTS: 2 (4x)
BATTERS FACED: 16 (5/10 vs.

Richmond)

PITCHES: 57 (5/10 vs. Richmond)



20 ALEX BINGLER

POS HT WT B/T YR

JAMES MADISON
CHARLOTTESVILLE VA

LAST APPEARANCE 5/7 vs. Maryland

FINAL LINE

0.0 IP, 0 H, 1 ER, 1 BB, 0 K

0-2, 0 SV, 13.2 IP, 7.90 ERA, 14 BB, 18 K

Consistent middle reliever for the Dukes in his first collegiate season

- Fired in first collegiate strikeout at Virginia Tech (2/26)
- Earned career highs in innings pitched and strikeouts at Charlotte (3/11)
- Only gave up runs in five of his 15 appearances

SEASON HIGHS

INNINGS: 3.2 (3/8 at Charlotte) HITS ALLOWED: 3 (4/29 at Radford) ER ALLOWED: 4 (4/29 at Radford)

BB ALLOWED: 2 (4x)

STRIKEOUTS: 6 (3/8 at Charlotte) **BATTERS FACED:** 13 (3/8 at Charlotte)

PITCHES: 50 (3/8 at Charlotte)



22 LANE DUFF

POS HT WT B/T YRLHP 6'3" 200 B/L B-S0

JAMES MADISON FOREST, VA

LAST APPEARANCE 5/31 vs. Harrisonburg

FINAL LINE

1.0 IP, 2 H, 1 ER, 1 BB, 1 K

0-0, 0 SV, 1.0 IP, 9.00 ERA, 1 BB, 1 K

Short usage reliever for JMU this spring

- Struck out his first collegiate batter in first collegiate appearance at Virginia Tech (2/26)
- · Nine scoreless outings
- Played under Randy Tomlin at Liberty Christian Academy

SEASON HIGHS (AT JMU)

INNINGS: 1.2 (3/30 at Louisiana) HITS ALLOWED: 3 (3/1 at Fairfield) ER ALLOWED: 5 (3/1 at Fairfield)

BB ALLOWED: 3 (4/4 vs. Georgia State)

STRIKEOUTS: 2 (4x)

BATTERS FACED: 7 (3/30 at Louisiana) **PITCHES:** 28 (4/4 vs. Georgia State)

PITCHER NOTES



23 ELI **DEROSSI-CYTRON**

POS HT WT B/T

MOUNT ST. MARY'S FREDERICK, MD

LAST APPEARANCE 5/16 vs. Manhattan

FINAL LINE

6.0 IP, 7 H, 4 R (3 ER), 2 BB, 3 K

3-1, 0 SV, 65.2 IP, 5.48 ERA, 36 BB, 63 K

Appeared in both a starter and reliever role for The Mount, making eight starts and six relief appearances

- · Tossed two quality starts in first year with the Mountaineers (3/9 vs. Sacred Heart, 5/16 vs. Manhattan)
- Had five or more strikeouts in six apperances
- Multiple strikeouts in all but one appearance
- Opened 2025 season with four scoreless innings at Norfolk State (2/14)

SEASON HIGHS (AT MSM)

INNINGS: 6.2 (3/9 vs. Sacred Heart)

HITS ALLOWED: 8 (2x)

ER ALLOWED: 6 (5/11 at Saint Peter's) BB ALLOWED: 6 (3/23 vs. Niagara) STRIKEOUTS: 9 (3/9 vs. Sacred Heart) BATTERS FACED: 28 (4/19 vs. Marist)

PITCHES: 93 (2x)



25 TIM LAWSON

WT B/T

NORTH CAROLINA CHAPEL HILL, NC

LAST APPEARANCE

FINAL LINE N/A

DID NOT APPEAR IN 2025

Two-sport athlete for North Carolina

- TE on football team (did not appear in fall 2024 season)
- · LHP on baseball team

SEASON HIGHS

INNINGS: N/A HITS ALLOWED: N/A ER ALLOWED: N/A **BB ALLOWED: N/A STRIKEOUTS: N/A BATTERS FACED: N/A**

PITCHES: N/A



27 TRISTAN **DIETRICH**

POS HT WT B/T

FLORIDA INTERNATIONAL PHOENIXVILLE, PA

*************************** **LAST APPEARANCE**

5/23 vs. Kennesaw State

FINAL LINE 1.0 IP, 0 H, 0 R, 1 BB, 0 K

1-0, 0 SV, 17.2 IP, 6.11 ERA, 19 BB, 17 K

High-usage reliever for FIU down the stretch in his sophomore campaign

- · Two scoreless appearances to end his season vs. Sam Houston and Kennesaw State
- Multiple strikeouts in five games
- Career-high 3.0 IP vs. Miami (4/23)
- 18th round pick by the Miami Marlins in the 2023 MLB Draft

SEASON HIGHS (AT FIU)

INNINGS: 3.0 (4/23 vs. Miami) HITS ALLOWED: 4 (4/29 @ Florida Atlantic)

ER ALLOWED: 3 (4/15 @ FGCU)

BB ALLOWED: 3 (3x) STRIKEOUTS: 3 (2x)

BATTERS FACED: 12 (4/29 @ Florida

Atlantic

PITCHES: 48 (4/18 @ Kennesaw State)



32 DAWSON NEWMAN

POS HT WT B/T

COASTAL CAROLINA CHESAPEAKE, VA

LAST APPEARANCE

2/18 vs. Charleston

FINAL LINE 0.2 IP, 0 H, 1 ER, 4 BB, 1 K

0-0, 0 SV, 0.2 IP, 13.50 ERA, 4 BB, 1 K

Only appeared in one game as a true freshman with the Chanticleers

· Came in the first midweek game of the season

SEASON HIGHS (AT COASTAL)

INNINGS: 0.2 (2/18 vs. Charleston)

HITS ALLOWED: N/A

ER ALLOWED: 1 (2/18 vs. Charleston) BB ALLOWED: 4 (2/18 vs. Charleston) **STRIKEOUTS:** 1 (2/18 vs. Charleston) BATTERS FACED: 6 (2/18 vs.

Charleston)

PITCHES: 35 (2/18 vs. Charleston)

PITCHER NOTES



35 TREVOR BOOTON

POS HT WT B/T YR RHP 6'4" 220 R/R R-S0

auburn Lagrange, ga

LAST APPEARANCE

7/19 vs. Covington

FINAL LINE

4.0 IP, 3 H, 1 R (0 ER), 0 BB, 2 K

DID NOT APPEAR IN 2025

Has never made an appearance at Auburn, but is returning for his second season with the Tom Sox

- Made eight appearances (seven starts) in 2024, playing a crucial role in Charlottesville's fourth Valley League Championship run
- Held a 5.08 ERA in 28.1 IP last summer, which were the 3rd most innings pitched on the team
- Struck out 23 batters and walked 14
- Threw four scorless innings against Covington in his final game (7/19)

SEASON HIGHS (SUMMER '24)

INNINGS: 5.0 (7/14 vs. Staunton)
HITS ALLOWED: 6 (7/5 @ Waynesboro)

ER ALLOWED: 4 (2x)
BB ALLOWED: 3 (2x)
STRIKEOUTS: 4 (4x)
BATTERS FACED: 20 (2x)
PITCHES: 78 (7/14 vs. Staunton)



36 EVAN ALWINE

POS HT WT B/T YR RHP 6'5" 225 R/R JR

FLORIDA INTERNATIONAL ALTOONA, PA

2/16 vs. Stonehill

FINAL LINE

1.0 IP, 2 H, 3 ER, 1 BB, 3 K

0-0, 0 SV, 1.0 IP, 27.00 ERA, 1 BB, 3 K

Only made one appearance in 2025 due to injury

- Made 12 appearances (two starts) as a freshman in 2024
- Went two or more innings in six of those twelve appearances
- Spent last summer with the Wausau Woodchucks in the Northwoods League (Eight apperances, one start, 2-0, 15.1 IP, 4.60 ERA, 11 BB, 12 K)


SEASON HIGHS (2024 AT FIU)

INNINGS: 3.0 (3/5 vs. Bethune-

Cookman)

HITS ALLOWED: 4 (5/17 vs. lowa) ER ALLOWED: 4 (3/13 vs. FGCU) BB ALLOWED: 4 (3/1 @ Seton Hall)

STRIKEOUTS: 3 (2x)
BATTERS FACED: 11 (2x)
PITCHES: 50 (5/3 @ Liberty)



37 JASON BAN

POS HT WT B/T YR

DAVIDSON

5/31 vs. Harrisonburg

FINAL LINE

2.0 IP, 0 H, 0 R, 2 BB, 2 K

0-0, 0 SV, 2.0 IP, 0.00 ERA, 2 BB, 2 K

One of Davidson's most-used arms over the last two seasons out of the bullpen

- Two scoreless innings vs. Bryant (2/14) and Lafayette (3/1)
- 1.2 scoreless innings at Dayton (3/29)
- Two starts in each of his first two seasons at Davidson

SEASON HIGHS (AT DAVIDSON)

INNINGS: 3.0 (2/23 vs. Bucknell) HITS ALLOWED: 5 (2/23 vs. Bucknell)) ER ALLOWED: 5 (4/1 @ Duke)

BB ALLOWED: 3 (2x)

STRIKEOUTS: 3 (5/17 @ Richmond)
BATTERS FACED: 16 (2/23 vs. Bucknell)
PITCHES: 54 (2/23 vs. Bucknell)



42 JT GIBSON

POS HT WT B/T YR1 HP 6'4" 215 R/I R-JR

KENNESAW STATE MCLEAN, VA

LAST APPEARANCE 5/17 vs. Middle Tennessee

FINAL LINE

1.0 IP, 0 H, 0 R, 2 BB, 1 K

0-2, 0 SV, 8.2 IP, 11.42 ERA, 17 BB, 10 K

Used in short stints in first year at Kennesaw State after transferring from Virginia Tech

- 1.2 scoreless innings at Louisiana Tech (3/30)
- Two scoreless outings vs. Georgia (2/18 & 4/29)

SEASON HIGHS (AT KSU)

INNINGS: 1.2 (3/30 @ Louisiana Tech)

HITS ALLOWED: 2 (3x) ER ALLOWED: 3 (3x) BB ALLOWED: 3 (2x)

STRIKEOUTS: 3 (2/18 vs. Georgia) **BATTERS FACED:** 8 (2/21 vs. Columbia)

PITCHES: 32 (3x)

PITCHER NOTES



45 ADDISON STOCKHAM

POS HT WT B/T YR LHP 6'3" 225 L/L JR

EASTERN KENTUCKY LEXINGTON, KY

LAST APPEARANCE

5/31 vs. Harrisomburg

FINAL LINE

2.0 IP, 2 H, 1 ER, 2 BB, 3 K

0-0, 0 SV, 2.0 IP, 4.50 ERA, 2 BB, 3 K

Solid option for Eastern Kentucky out of the bullpen in 2025

 Scoreless innings on the road against two national seeds in this year's NCAA Tournament (2/22 @ Ole Miss & 3/25 @ Vanderbilt)

SEASON HIGHS (AT EKU)

INNINGS: 2.1 (2/25 @ Western

Kentucky)

HITS ALLOWED: 4 (3/11 @ Northern

Kentucky)

ER ALLOWED: 3 (2x)

BB ALLOWED: 3 (4/29 @ Louisville)

TomSox.org

STRIKEOUTS: 2 (3x)
BATTERS FACED: 10 (3x)
PITCHES: 37 (4/29 @ Louisville)

HITTER NOTES



1 JESUS CESARI

POS HT WT B/T YR UTL 5'8" 160 R/R SO

SOUTHEAST ARKANSAS COLLEGE MARACAY VENEZUELA

HITTING STREAK

ON BASE STREAK

--

.000 OPS, .000 AVG, 0 HR, 0 RBI, 0 BB

- Hit for a .367 AVG with SEARK this spring
- Five doubles during 2025 season
- · Hits in his final three games
- Multi-hit games vs. Lyon College JV (3/10), Carl Albert State College (3/16), and Champion Christian (4/28)

SEASON HIGHS (AT SEARK)

AT-BATS: 4 (4/28 vs. Champion

Christian) **HITS:** 2 (3x)

RBI: 3 (3/21 @ North Arkansas College)

RUNS: 2 (2x) **DOUBLES:** 1 (5x) **HOME RUNS:** N/A **WALKS:** 1 (9x)



3 ADONYS VELEZ

POS HT WT B/T YR INF 6'1" 190 R/R S0

FLORIDA INTERNATIONAL

HITTING STREAK

ON BASE STREAK

.000 OPS, .000 AVG, 0 HR, 0 RBI, 0 BB

- · Played sparingly in first season wit FIU
- Earned first collegiate hit, extra base hit, and RBI during a three-hit game at Florida Gulf Coast (4/15)
- Hit first collegiate home run at Sam Houston (5/17)

SEASON HIGHS (AT FIU)

AT-BATS: 4 (2x) HITS: 3 (4/15 @ FGCU) RBI: 2 (5/17 @ Sam Houston) RUNS: 2 (5/17 @ Sam Houston) DOUBLES: 1 (4/15 @ FGCU)

HOME RUNS: 1 (5/17 @ Sam Houston)

WALKS: 1 (4x)



4 JD WOLFF

POS HT WT B/T YR UTL 5'8" 170 L/R SO

AIR FORCE
GREENCASTLE, PA

HITTING STREAK

ON BASE STREAK

.000 OPS, .000 AVG,, 0 HR, 0 RBI, 0 BB

 Made first collegiate appearance at Vanderbilt (2/17)

SEASON HIGHS (AT A. FORCE)

AT-BATS: 1 (5x) HITS: N/A RBI: N/A RUNS: N/A DOUBLES: N/A HOME RUNS: N/A WALKS: N/A



6 KAEGAN COSTA

POS HT WT B/T YR C 5'11" 190 B/B JB

PAUL D. CAMP CC Palmyra. Va

HITTING STREAK

ON BASE STREAK

Breakout spring at the JUCO level
 Pages access with an 18 game or

- Began season with an 18 game on base streak with hits in 15 of those games
- 11 multi-hit games, including three games with 3+ hits

.000 OPS, .000 AVG, 0 HR, 0 RBI, 0 BB

- 3-3, 2 RBI, BB at USC Salkehatchie (2/8)
- 3-5, 2B, 2 RBI vs. Pitt CC (2/25)
- One of three returning 'Sox on Opening Day roster
- 0-1, RBI, BB with Tom Sox last summer

SEASON HIGHS (AT PDC)

AT-BATS: 6 (3/16 vs. Virginia Peninsula)

HITS: 3 (3x) RBI: 3 (2x)

RUNS: 3 (2/9 @ USC Salkehatchie)
DOUBLES: 2 (2/18 @ Bryant & Stratton

College)
HOME RUNS: N/A
WALKS: 3 (3x)

HITTER NOTES



10 PATRICK NIEHUS

POS HT WT B/T YR INF 6'2" 200 R/R S0

GARDNER-WEBB BRADENTON, FL

HITTING STREAK

ON BASE STREAK

1 DAGE STILL

.000 OPS, .000 AVG, 0 HR, 0 RBI, 0 BB

- Season opener vs. Harrisonburg was first collegiate action
- Did not appear this spring for Gardner-Webb

SEASON HIGHS

AT-BATS: 4 (5/31 vs. Harrisonburg)

HITS: N/A RBI: N/A RUNS: N/A DOUBLES: N/A HOME RUNS: N/A WALKS: N/A



14 KYLE LANGLEY

 POS
 HT
 WT
 B/T
 YR

 0F
 5'11"
 185
 L/L
 JR

JAMES MADISON ARLINGTON, VA

HITTING STREAK

--

ON BASE STREAK

--

.000 OPS, .000 AVG, 0 HR, 0 RBI, 0 BB

- Everyday left fielder for James Madison this spring
- Three games with two stolen bases (16 on the season)
- 11 multi-hit games
- 2-4, 2 RBI, BB, SB vs. Fairfield (2/28)
- 3-5, 2B, 4 RBI, 2 SB at Longwood (4/8)
- 3-4, 2 RBI, BB, SB at Texas State (5/15)

SEASON HIGHS (AT JMU)

AT-BATS: 6 (5/9 vs. Old Dominion)

HITS: 3 (3x)

RBI: 4 (4/8 @ Longwood) **RUNS:** 3 (4/11 vs. Troy) **DOUBLES:** 1 (9x)

HOME RUNS: 1 (2x) **WALKS:** 2 (5x)



15 TANNER SCHAEDEL

POS HT WT B/T YR UTL 6'2" 190 B/B S0

OLD DOMINION

HITTING STREAK
1 Game

ON BASE STREAK

1 Game

1.250 OPS, .500 AVG, 0 HR, 0 RBI, 2 BB

- Collected the first hit of the 2025 Tom Sox season
- Showed flashes during freshman year at Old Dominion
- First collegiate hit was a two-run home run vs. Georgia State (3/21)
- Georgia State Series (3/21-3/23): 3-9, 2 HR, 2B, 5 RBI, HBP
- Held a .977 FLD% throughout his freshman campaign

SEASON HIGHS (AT ODU)

AT-BATS: 5 (2x)
HITS: 1 (7x)
RBI: 2 (2x)
RUNS: 1 (10x)
DOUBLES: 1 (2x)
HOME RUNS: 1 (2x)

WALKS: 2 (2x)



18 JACKSON SIROIS

 POS
 HT
 WT
 B/T
 YR

 INF
 6'0"
 180
 R/R
 S0

VIRGINIA

HITTING STREAK

ON BASE STREAK

.000 OPS, .000 AVG, 0 HR, 0 RBI, 0 BB

- Saw a decent amount of time as a true freshman at Virginia
- First collegiate hit and RBIs came on a tworun homer against Dartmouth (2/28)
- Multi-hit game with an RBI vs. James Madison (4/23)

SEASON HIGHS (AT VIRGINIA)

AT-BATS: 3 (2x)

HITS: 2 (4/23 vs. James Madison)

RBI: 2 (2/28 vs. Dartmouth)

RUNS: 1 (4x)

DOUBLES: 1 (3/4 vs. William & Mary) **HOME RUNS:** 1 (2/28 vs. Dartmouth)

WALKS: 1 (4x)

HITTER NOTES



19 HUDSON **LUTTERMAN**

POS HT WT B/T

VIRGINIA TECH LAGRANGE, KY

HITTING STREAK

ON BASE STREAK

.333 OPS, .000 BA, 0 HR, 0 RBI, 1 BB

- · Thrived in first season with Hokies
- · Collected first collegiate hit and RBI vs. Bucknell (2/16)
- · Went 2-4 and hit first collegiate home run at NC State (3/15)
- 3-5, HR, 2B, 2 RBI at Wake Forest (3/28)
- 3-5, HR at Duke (4/26)
- · Six multi-hit games

SEASON HIGHS (AT VA TECH)

AT-BATS: 5 (5x) HITS: 3 (2x) **RBI:** 3 (2x)

RUNS: 3 (3/28 at Wake Forest)

DOUBLES: 1 (10x) **HOME RUNS:** 1 (4x)

WALKS: 2 (4/13 vs. Florida State)



21 JETT **BRISTOW**

YR

RICHMOND, VA

**************** **HITTING STREAK**

1 Game

ON BASE STREAK

1 Game

1.000 OPS, .333 AVG, 0 HR, 1 RBI, 0 BB

- · Drove in first run of the 2025 Tom Sox season with an RBI double vs. Harrisonburg (5/31)
- · Rising freshman at Virginia
- · Just graduated from Collegiate School in Richmond

SEASON HIGHS

AT-BATS: 3 (5/31 vs. Harrisonburg) HITS: 1 (5/31 vs. Harrisonburg) **RBI:** 1 (5/31 vs. Harrisonburg)

RUNS: N/A

DOUBLES: 1 (5/31 vs. Harrisonburg)

HOME RUNS: N/A WALKS: N/A



24 ELIJAH COSTON

POS HT WT B/T

HITTING STREAK

ON BASE STREAK

1 Game

.500 OPS, .000 AVG, 0 HR, 0 RBI, 1 BB

- Two-way player for the Rams
- · Collected his first collegiate hit vs. Fordham
- · Earned first collegiate win in his longest appearance of the spring at George Washington (4/4)
- 2.2 scoreless innings vs. Fordham (4/27)

SEASON HIGHS (AT VCU)

INNINGS: 3.1 (4/4 @ George

Washington)

HITS ALLOWED: 3 (2x)

ER ALLOWED: 3 (5/11 vs. Richmond)

BB ALLOWED: 3 (4x)

STRIKEOUTS: 6 (4/4 @ George


Washington)

BATTERS FACED: 14 (5/7 vs. Old

Dominion)

PITCHES: 60 (4/4 @ George

Washington)



26 BRADEN **WEAVER**

POS HT WT B/T

LIBERTY FOREST, VA

> **HITTING STREAK**

> > **ON BASE STREAK**

.000 OPS, .000 AVG, 0 HR, 0 RBI, 0 BB

- Played under Randy Tomlin at Liberty Christian Academy
- · Father, Terry, played baseball at both Georgia and Liberty, and then professionally in the San Francisco Giants organization

SEASON HIGHS

AT-BATS: N/A HITS: N/A RBI: N/A RUNS: N/A **DOUBLES: N/A HOME RUNS: N/A** WALKS: N/A

HITTER NOTES



39 WALKER BUCHANAN

POS HT WT B/T YR OF 6'3" 230 R/R JR

Virginia Jupiter, Fl

HITTING STREAK

ON BASE STREAK

--

.669 OPS, .250 BA, 1 HR, 7 RBI, 0 BB

- Multi-hit games vs. Dartmouth (3/1) and at Cal (3/15)
- Hit his first collegiate homer at Cal (3/16)
- 2 RBI vs. Towson (5/7)

SEASON HIGHS (AT VIRGINIA)

AT-BATS: 4 (2x) HITS: 2 (2x) RBI: 2 (2x) RUNS: 1 (4x)

DOUBLES: 1 (3/15 at Cal) **HOME RUNS:** 1 (3/15 at Cal)

WALKS: N/A



40 ANDREW MANNELLY

 POS
 HT
 WT
 B/T
 YR

 0F
 6'0"
 200
 L/L
 SR

WOFFORD SANDY SPRINGS GA

HITTING STREAK

ON BASE STREAK

--

.858 OPS, .248 BA, 4 HR, 27 RBI, 21 BB

- Four multi-hit games
- 2-2, 3 RBI, BB, 2 SB at Kentucky (3/8)
- 3-4, 2 HR (Second career multi-HR game), 2B, 3 RBI at Troy (3/25)
- 2-5, HR, 2B, 5 RBI vs. Winthrop (4/9)
- 94 career hits and 98 career RBI
- 2024 SoCon Tournament Team

SEASON HIGHS (AT WOFFORD)

AT-BATS: 4 (10x) HITS: 3 (3/25 at Troy) RBI: 5 (4/9 vs. Winthrop) RUNS: 4 (5/22 vs. The Citadel)

DOUBLES: 1 (8x)

HOME RUNS: 2 (3/25 at Troy)

WALKS: 2 (5x)



44 GIAN DE CASTRO

POS HT WT B/T YR

ARIZONA STATE

HITTING STREAK

ON BASE STREAK

--

DID NOT APPEAR IN 2025

 No. 7 3B (No. 44 overall) in Florida by Perfect Game for class of 2024

SEASON HIGHS

AT-BATS: N/A
HITS: N/A
RBI: N/A
RUNS: N/A
DOUBLES: N/A
HOME RUNS: N/A
TOTAL BASES: N/A



JAMES NUNNALLEE

 POS
 HT
 WT
 B/T
 YR

 0F
 6'0"
 185
 L/R
 S0

VIRGINIA ALDIE, VA

> > ON BASE STREAK

--

.808 OPS, .296 AVG, 1 HR, 26 RBI, 18 BB

- Collected first collegiate hit and RBI as part of a three-hit day vs. Villanova (2/15)
- 5-5, 2B, 4 RBI vs. Dartmouth (3/2)
- Had a career day at Georgia Tech on April 25, by going 4-4 with his first collegiate home run, two doubles, and three RBI
- Eight multi-hit games
- Had an 18 game on-base streak during the middle of the season
- One of three returning 'Sox on Opening Day roster
- · 2-13, RBI, BB, 2 SB last summer

SEASON HIGHS (AT VIRGINIA)

AT-BATS: 5 (6x)

HITS: 5 (3/2 vs. Dartmouth)
RBI: 4 (3/2 vs. Dartmouth)

RUNS: 3 (2x)

DOUBLES: 2 (4/25 at Georgia Tech) **HOME RUNS:** 1 (4/25 at Georgia Tech) **WALKS:** 4 (4/1 vs. Old Dominion)

THE LAST TIME...

A SOX BATTER	
8 AB in a gameSeth Lancaster vs Waynesboro (7/19/15	5)
7 AB in a game Rick Spiers at Covington (6/18/17	
6-hit gameNeve	,
5-hit game Trey McDyre vs Strasburg (6/27/19	
4-hit gameRobbie Lavey at Culpeper (7/27/24	
5-run gameAidan Teel at Front Royal (7/28/23	
4-run game Martinez, Hincks, Teel at Staunton-1 (7/17/23	
6+RBI gameKyle Edwards at Front Royal (6/17/23	,
5-RBI game Jake Books at Waynesboro (7/5/24	
4-RBI game Colby Wallace vs Culpeper (7/28/24	
3-double game Jacob Ference at Front Royal (7/28/23	,
2-double gameNick Parham vs Covington (7/9/24	•
Reached base 5+ times Parham & Mihos vs Covington (7/28/24	
3+home run game	
2-home run gameCade Belyeu vs Culpeper (6/1/24	
HR in consecutive ABsAidan Teel at Front Royal (7/28/23	
Grand slam Cooper Blauser vs Culpeper (7/20/24	
Back-to-back HR Henry Ford & Jacob Ference at Strasburg (8/1/23	,
Back-to-back-to-back HRNeve	
Pinch-hit HRGavin Miller at Culpeper (6/7/24	
Inside-the-park HR	
2-HR inning Adam Cecere & Wyatt Langford vs Harrisonbur	
(7/7/21, 5tl	
3-HR inning Henry Ford, Jacob Ference, Kyle Edwards a	
Strasburg (8/1/23, 9tl	
2 HR in one inning Cris Perez at Staunton (7/16/15, 4tl	,
Walk-off home runSam Mummau vs Purcellville (7/29/24, 2-rur	,
Walk-offSam Mummau vs Purcellville (7/29/24, 2-run HF	
Hit for the cycleNeve	
Ground-rule double Sam Mummau vs Culpeper (7/28/24	
4 walks in a game Ethan Gibson vs Harrisonburg (6/9/24	
4 strikeouts in a game Patrick Niehus vs Harrisonburg (5/31/25	
Stole homeEthan Gibson at Staunton (6/22/24	,
4 stolen bases in a game. Brice Martinez at Winchester-1 (7/23/23	
3 stolen bases in a game. Kyle Edwards vs Front Royal (7/25/23	
2 HBP in a game Parham & Mihos vs Culpeper (7/28/24	
2-hit inning Kalvin Alexander at Waynesboro (7/30/22, 1B & HF	
20+game hit streak Thomas Francisco (6/21-7/22/19, 23	
15+game hit streak Thomas Francisco (6/21-7/22/19, 23	
	,
A SOX PITCHER	
Complete game (9 IP)Hayden McCutcheon vs Strasburg (7/7/15	5)
Complete game (Under 9 IP)Mark Perkins at Winchester-1 (7/23/23, 5 II	
Shutout (9 IP)Neve	r
Shutout (Under 9 IP)Mark Perkins at Winchester-1 (7/23/23, 5 IF	(د
Combined Shutout (9 IP) Perkins & Little vs New Market (7/11/2	3)
Combined Shutout (Under 9 IP)Trobaugh (3.1), Stryker (1.2	2)
Levari (2.0), Grzesiak (1.0) vs Staunton (6/6/24	4)
10+ strikeouts in a game Jeremy Goins vs Strasburg (8/2/23, 10	0)

4-strikeout inningTyler McLoughlin vs Woodstock (8/3/22) No-hitterNever
THE SOX TEAM Scored 20+ runs
Lost in extras
A SOX OPPONENT 4+ hit game

MULTI-HIT GAMES

MULTI-RBI GAMES

HITTING	STREAK	S	REACHED BAS	E STRI	COME-FROM-BEHIND WINS								
Hitting Streaks	Hitting Streaks Longest Current		Reached Base Streaks	Longest	Current	DATE	OPPONENT	TRAILED (INN)	FINAL				
Jett Bristow	1	1	Jett Bristow	1	1			,					
Tanner Schaedel	1	1	Elijah Coston	1	1								
			Tanner Schaedel	1	1								
			Hudson Lutterman	1	1								

BIG INNINGS (5+ RUNS or 10+ BATTERS)

DATE OPPONENT INN RUNS BATTERS

GW	RUN	IN	9TH	OR	LATER
			• • • • •		

DATE OPPONENT FINAL (INN) PLAY

*walk-off

	SE	RIES F	listo	RY		STA	ART	ER	LO	G				BUI	LP.	EN	LO	G		
	/ERALI			16-8	GAME	DEC	IP	Н	R	ER	ВВ	K	GAME	DEC	IP	н	R	ER	ВВ	K
	CHARLOT NOODST	TTESVILLE	Ē	8-5 8-3	5/31 vs. HT	-	2.0	5	3	3	1	5	5/31 vs. HT	L	7.0	7	6	5	8	7
	STSEASC			2-0																
CUI	RRENT S	TREAK		W2																
MO	ST DI INS	s, woodst	OCK	10																
		ARGIN, WO																		
		OUT, WOOD		7/22/22																
LON	IGEST ST	REAK, WOOI	DSTOCK	2 (2x)																
МО	ST RUNS	, CHARLO	TTESVILLI	E 17																
				/ILLE 11 (2x)																
				LE 7/24/17 (7/14/16-6/6/19)																
		.,		(,																
	AL	L-TIME	SERI	ES																
YEAR	DATE	RESULT	SCORE	SITE																
2015	6/28	L	7-8	Charlottesville																
2015	7/11	L	4-7	Woodstock																
2016	6/8	W	8-3	Woodstock																
2016	6/14	L	3-6	Charlottesville																
2016	7/14	W	4-3	Charlottesville																
2017	6/6	W	8-1	Charlottesville																
2017	6/28	W	11-3	Woodstock																
2017	7/24 6/6	W W	5-0 4-1	Charlottesville																
2018	6/12	W	4-1 17-6	Woodstock Charlottesville																
2018	7/12	W	16-5	Woodstock																
2019	6/6	W	10-6	Charlottesville																
2019	7/1	L	5-10	Charlottesville																
2019	7/17	W	7-4	Woodstock																
2021	6/6	L	3-4	Woodstock																
2021	6/6	W	4-1	Woodstock																
2022	7/16	L	0-1	Charlottesville																
2022	7/22	L	0-7	Charlottesville																
2022	8/2	W	7-1*	Woodstock																
2022	8/3	W	6-2*	Charlottesville																
2023	6/7	W	10-9	Woodstock																
2023	7/20	L	4-5	Woodstock																
2023	7/24	W	11-8	Charlottesville																
2023 * nostsea	7/24 ason game	W	9-3	Charlottesville																
pootooc	oon gamo																			

HOME RUNS

NO. PLAY	R (#) GAME	DATE	OPPONENT	PITCHER	ON BASE	INN	OUTS	COUNT	SCORE	FINAL

* leadoff HR

^ walk-off HR

	IR BRE	AKDOWN	
•			
Total HR:	0	With 0 Outs:	0
at Charlottesville HS:	0	With 1 Out:	0
On the Road:	0	With 2 Outs:	0
vs RHP:	0	Solo:	0
vs LHP:	0	2-Run:	0
		3-Run:	0
1st Inning:	0	Grand Slam:	0
2nd Inning:	0		
3rd Inning:	0	Count Even:	0
4th Inning:	0	Hitter's Count:	0
5th Inning:	0	(1-0, 2-0, 3-0. 3-1. 2-1)	
6th Inning:	0	Pitcher's Count:	0
7th Inning:	0	(0-1, 0-2, 1-2)	
8th Inning:	0	Full Count:	0
9th Inning:	0		
In Extra Innings:	0	Pinch-Hit:	0
		Back-to-Back:	0



GAME I	HIGHS (TEAM)	GAME HIG	HS (INDIVIDUAL)	SUMMARY	
BATTING		BATTING		OVERALL	0-1
At Bats:	29 - vs. Harrisonburg (5/31)	At Bats:	4 - Four players vs. HT	HOME GAMES	
Runs:	1 - vs. Harrisonburg (5/31)		(5/31)	AWAY GAMES	0-1
Hits:	2 - vs. Harrisonburg (5/31)	Runs:	1 - Bristow vs. HT (5/31)	IN MAY	0-1
RBI:	1 - vs. Harrisonburg (5/31)	Hits:	1 - Bristow vs. HT (5/31)	IN JUNE	
Doubles:	1 - vs. Harrisonburg (5/31)	RBI:	1 - Schaedel vs. HT (5/31) 1 - Bristow vs. HT (5/31)	IN JULY	0-0
Triples:	N/A	Doubles:	1 - Bristow vs. HT (5/31)	ON MONDAY	0-0
Home Runs:	N/A	Triples:	N/A	ON TUESDAY	
Total Bases:	3 - vs. Harrisonburg (5/31)	Home Runs:	N/A	ON WEDNESDAYON THURSDAY	
Walks:	4 - vs. Harrisonburg (5/31)	Total Bases:	2 - Bristow vs. HT (5/31)	ON FRIDAY	
		Walks:	2 - Schaedel vs. HT (5/31)	ON SATURDAY	0-1
	13 - vs. Harrisonburg (5/31)	Strikeouts:	4 - Niehus vs. HT (5/31)	ON SUNDAY	0-0
Sac Hits:	N/A	Sac Hits:	N/A	IN DAY GAMES (BEFORE 6 PM)	0-1
Sac Flies:	N/A	Sac Flies:	N/A	IN NIGHT GAMES	
Stolen Bases:	1 - vs. Harrisonburg (5/31)	Stolen Bases:	1 - Langley vs. HT (5/31)	W 0445 4 05 5	
Hit by Pitch:	N/A	Hit by Pitch:	N/A	IN GAME 1 OF DHIN GAME 2 OF DH	
Caught Stealing:	N/A	Caught Stealing:	N/A	IN GAINE 2 OF DR	0-0
Runners LOB:	5 - vs. Harrisonburg (5/31)	Runners LOB:	2 - Velez vs. HT (5/31)	AGAINST LEFTY STARTERS	
Hit into DP:	N/A			AGAINST RIGHTY STARTERS	0-1
				IN A PUN CAREO	0-0
				IN 1-RIIN GAMES	
				IN 1-RUN GAMESIN 2-RUN GAMES	
					0-0
				IN 2-RUN GAMESIN 5+RUN GAMES	0-0 0-1
				IN 2-RUN GAMESIN 5+RUN GAMESWHEN SCORING FIRST	0-0 0-1
FIELDING		FIELDING		IN 2-RUN GAMESIN 5+RUN GAMES	0-0 0-1 0-0
_	27 - vs. Harrisonburg (5/31)	_	7 - Cesari vs. HT (5/31)	IN 2-RUN GAMES IN 5+RUN GAMES WHEN SCORING FIRST WHEN SCORING IN 1st INNING WHEN OPPONENT SCORES FIRST	0-0 0-1 0-0 0-0
_	27 - vs. Harrisonburg (5/31) 5 - vs. Harrisonburg (5/31)	FIELDING Putouts: Assists:	7 - Cesari vs. HT (5/31) 1 - Four players (5/31)	IN 2-RUN GAMES IN 5+RUN GAMES WHEN SCORING FIRST WHEN SCORING IN 1st INNING WHEN OPPONENT SCORES FIRST WHEN LEADING AFTER 6	0-0 0-1 0-0 0-0
Putouts:		Putouts:	1 - Four players (5/31)	IN 2-RUN GAMES IN 5+RUN GAMES WHEN SCORING FIRST WHEN SCORING IN 1st INNING WHEN OPPONENT SCORES FIRST	0-0 0-1 0-0 0-0 0-1
Putouts: Assists: Errors:	5 - vs. Harrisonburg (5/31) 2 - vs. Harrisonburg (5/31)	Putouts: Assists:		IN 2-RUN GAMES	0-00-10-00-10-00-10-0
Putouts: Assists: Errors: Passed Balls:	5 - vs. Harrisonburg (5/31)2 - vs. Harrisonburg (5/31)1 - vs. Harrisonburg (5/31)	Putouts: Assists: Errors:	1 - Four players (5/31) 1 - Two players (5/31)	IN 2-RUN GAMES	0-00-10-00-10-00-10-00-1
Putouts: Assists: Errors:	5 - vs. Harrisonburg (5/31) 2 - vs. Harrisonburg (5/31)	Putouts: Assists: Errors: Passed Balls:	1 - Four players (5/31) 1 - Two players (5/31)	IN 2-RUN GAMES	0-00-10-00-10-00-10-00-10-0
Putouts: Assists: Errors: Passed Balls:	5 - vs. Harrisonburg (5/31)2 - vs. Harrisonburg (5/31)1 - vs. Harrisonburg (5/31)	Putouts: Assists: Errors:	1 - Four players (5/31) 1 - Two players (5/31) 1 - Cesari vs. HT (5/31)	IN 2-RUN GAMES. IN 5+RUN GAMES. WHEN SCORING FIRST. WHEN SCORING IN 1st INNING. WHEN OPPONENT SCORES FIRST. WHEN LEADING AFTER 6. WHEN TRAILING AFTER 6. WHEN TIED AFTER 7. WHEN TRAILING AFTER 7. WHEN TRAILING AFTER 7.	0-00-10-00-10-00-10-00-10-0
Putouts: Assists: Errors: Passed Balls: DPs Turned:	5 - vs. Harrisonburg (5/31) 2 - vs. Harrisonburg (5/31) 1 - vs. Harrisonburg (5/31) N/A	Putouts: Assists: Errors: Passed Balls:	1 - Four players (5/31) 1 - Two players (5/31) 1 - Cesari vs. HT (5/31) 2.0 - Four players vs. HT	IN 2-RUN GAMES. IN 5+RUN GAMES. WHEN SCORING FIRST. WHEN SCORING IN 1st INNING. WHEN OPPONENT SCORES FIRST. WHEN LEADING AFTER 6. WHEN TRAILING AFTER 6. WHEN TRAILING AFTER 7.	0-00-10-00-10-00-10-00-10-0
Putouts: Assists: Errors: Passed Balls: DPs Turned: PITCHING Innings Pitched:	5 - vs. Harrisonburg (5/31) 2 - vs. Harrisonburg (5/31) 1 - vs. Harrisonburg (5/31) N/A 9 - vs. Harrisonburg (5/31)	Putouts: Assists: Errors: Passed Balls: PITCHING Innings Pitched:	1 - Four players (5/31) 1 - Two players (5/31) 1 - Cesari vs. HT (5/31) 2.0 - Four players vs. HT (5/31)	IN 2-RUN GAMES. IN 5+RUN GAMES. WHEN SCORING FIRST. WHEN SCORING IN 1st INNING. WHEN OPPONENT SCORES FIRST. WHEN LEADING AFTER 6. WHEN TRAILING AFTER 6. WHEN TIED AFTER 7. WHEN TRAILING AFTER 7. WHEN TIED AFTER 7. WHEN TIED AFTER 7. WHEN TIED AFTER 8. WHEN TRAILING AFTER 8.	0-00-10-00-10-00-10-00-10-00-10-0
Putouts: Assists: Errors: Passed Balls: DPs Turned: PITCHING Innings Pitched: Runs Allowed:	5 - vs. Harrisonburg (5/31) 2 - vs. Harrisonburg (5/31) 1 - vs. Harrisonburg (5/31) N/A 9 - vs. Harrisonburg (5/31) 9 - vs. Harrisonburg (5/31)	Putouts: Assists: Errors: Passed Balls: PITCHING Innings Pitched: Runs Allowed:	1 - Four players (5/31) 1 - Two players (5/31) 1 - Cesari vs. HT (5/31) 2.0 - Four players vs. HT (5/31) 4 - Roarty vs. HT (5/31)	IN 2-RUN GAMES. IN 5+RUN GAMES. WHEN SCORING FIRST. WHEN SCORING IN 1st INNING. WHEN OPPONENT SCORES FIRST. WHEN LEADING AFTER 6. WHEN TRAILING AFTER 6. WHEN TIED AFTER 7. WHEN TRAILING AFTER 7. WHEN TIED AFTER 7. WHEN TIED AFTER 8. WHEN TRAILING AFTER 8. WHEN TRAILING AFTER 8.	0-00-10-00-10-00-10-00-10-00-10-0
Putouts: Assists: Errors: Passed Balls: DPs Turned: PITCHING Innings Pitched: Runs Allowed: Earned Runs:	5 - vs. Harrisonburg (5/31) 2 - vs. Harrisonburg (5/31) 1 - vs. Harrisonburg (5/31) N/A 9 - vs. Harrisonburg (5/31) 9 - vs. Harrisonburg (5/31) 8 - vs. Harrisonburg (5/31)	Putouts: Assists: Errors: Passed Balls: PITCHING Innings Pitched:	1 - Four players (5/31) 1 - Two players (5/31) 1 - Cesari vs. HT (5/31) 2.0 - Four players vs. HT (5/31) 4 - Roarty vs. HT (5/31) 3 - Two players vs. HT	IN 2-RUN GAMES. IN 5+RUN GAMES. WHEN SCORING FIRST. WHEN SCORING IN 1st INNING. WHEN OPPONENT SCORES FIRST. WHEN LEADING AFTER 6. WHEN TRAILING AFTER 6. WHEN TIED AFTER 7. WHEN TRAILING AFTER 7. WHEN TRAILING AFTER 7. WHEN TRAILING AFTER 8. WHEN TRAILING AFTER 8. WHEN TRAILING AFTER 8. WHEN TRAILING AFTER 8. WHEN TIED AFTER 8.	0-00-10-00-10-00-10-00-10-00-10-0
Putouts: Assists: Errors: Passed Balls: DPs Turned: PITCHING Innings Pitched: Runs Allowed: Earned Runs: Walks Allowed:	5 - vs. Harrisonburg (5/31) 2 - vs. Harrisonburg (5/31) 1 - vs. Harrisonburg (5/31) N/A 9 - vs. Harrisonburg (5/31) 9 - vs. Harrisonburg (5/31) 8 - vs. Harrisonburg (5/31) 9 - vs. Harrisonburg (5/31)	Putouts: Assists: Errors: Passed Balls: PITCHING Innings Pitched: Runs Allowed:	1 - Four players (5/31) 1 - Two players (5/31) 1 - Cesari vs. HT (5/31) 2.0 - Four players vs. HT (5/31) 4 - Roarty vs. HT (5/31) 3 - Two players vs. HT (5/31)	IN 2-RUN GAMES. IN 5+RUN GAMES. WHEN SCORING FIRST WHEN SCORING IN 1st INNING. WHEN OPPONENT SCORES FIRST WHEN LEADING AFTER 6. WHEN TRAILING AFTER 6. WHEN TRAILING AFTER 7. WHEN TRAILING AFTER 7. WHEN TRAILING AFTER 7. WHEN TRAILING AFTER 8.	0-00-10-00-10-00-10-00-10-00-10-0
Putouts: Assists: Errors: Passed Balls: DPs Turned: PITCHING Innings Pitched: Runs Allowed: Earned Runs:	5 - vs. Harrisonburg (5/31) 2 - vs. Harrisonburg (5/31) 1 - vs. Harrisonburg (5/31) N/A 9 - vs. Harrisonburg (5/31) 9 - vs. Harrisonburg (5/31) 8 - vs. Harrisonburg (5/31) 9 - vs. Harrisonburg (5/31) 12 - vs. Harrisonburg	Putouts: Assists: Errors: Passed Balls: PITCHING Innings Pitched: Runs Allowed: Earned Runs:	1 - Four players (5/31) 1 - Two players (5/31) 1 - Cesari vs. HT (5/31) 2.0 - Four players vs. HT (5/31) 4 - Roarty vs. HT (5/31) 3 - Two players vs. HT	IN 2-RUN GAMES. IN 5+RUN GAMES. WHEN SCORING FIRST. WHEN SCORING IN 1st INNING. WHEN OPPONENT SCORES FIRST. WHEN LEADING AFTER 6. WHEN TRAILING AFTER 6. WHEN TIED AFTER 7. WHEN TRAILING AFTER 7. WHEN TRAILING AFTER 7. WHEN TRAILING AFTER 8. WHEN TRAILING AFTER 8. WHEN TRAILING AFTER 8. WHEN TRAILING AFTER 8. WHEN TIED AFTER 8.	0-00-10-00-10-00-10-00-10-00-10-0
Putouts: Assists: Errors: Passed Balls: DPs Turned: PITCHING Innings Pitched: Runs Allowed: Earned Runs: Walks Allowed: Strikeouts:	5 - vs. Harrisonburg (5/31) 2 - vs. Harrisonburg (5/31) 1 - vs. Harrisonburg (5/31) N/A 9 - vs. Harrisonburg (5/31) 9 - vs. Harrisonburg (5/31) 8 - vs. Harrisonburg (5/31) 9 - vs. Harrisonburg (5/31)	Putouts: Assists: Errors: Passed Balls: PITCHING Innings Pitched: Runs Allowed: Earned Runs: Walks Allowed:	1 - Four players (5/31) 1 - Two players (5/31) 1 - Cesari vs. HT (5/31) 2.0 - Four players vs. HT (5/31) 4 - Roarty vs. HT (5/31) 3 - Two players vs. HT (5/31) 3 - Roarty vs. HT (5/31)	IN 2-RUN GAMES. IN 5+RUN GAMES WHEN SCORING FIRST WHEN SCORING IN 1st INNING. WHEN OPPONENT SCORES FIRST WHEN LEADING AFTER 6. WHEN TRAILING AFTER 6. WHEN TIED AFTER 6. WHEN TIED AFTER 7. WHEN TRAILING AFTER 7. WHEN TRAILING AFTER 7. WHEN TRAILING AFTER 8. WHEN TRAILING AFTER 8. WHEN TRAILING AFTER 8. WHEN TRAILING AFTER 8. IN EXTRA INNINGS. IN RUN-RULE GAMES. IN SHUTOUTS.	0-00-10-00-10-00-10-00-10-00-10-00-00-00-00-0
Putouts: Assists: Errors: Passed Balls: DPs Turned: PITCHING Innings Pitched: Runs Allowed: Earned Runs: Walks Allowed:	5 - vs. Harrisonburg (5/31) 2 - vs. Harrisonburg (5/31) 1 - vs. Harrisonburg (5/31) N/A 9 - vs. Harrisonburg (5/31) 9 - vs. Harrisonburg (5/31) 8 - vs. Harrisonburg (5/31) 9 - vs. Harrisonburg (5/31) 12 - vs. Harrisonburg (5/31)	Putouts: Assists: Errors: Passed Balls: PITCHING Innings Pitched: Runs Allowed: Earned Runs: Walks Allowed: Strikeouts:	1 - Four players (5/31) 1 - Two players (5/31) 1 - Cesari vs. HT (5/31) 2.0 - Four players vs. HT (5/31) 4 - Roarty vs. HT (5/31) 3 - Two players vs. HT (5/31) 3 - Roarty vs. HT (5/31) 5 - Link vs. HT (5/31)	IN 2-RUN GAMES. IN 5+RUN GAMES. WHEN SCORING FIRST WHEN SCORING IN 1st INNING. WHEN OPPONENT SCORES FIRST WHEN LEADING AFTER 6. WHEN TRAILING AFTER 6. WHEN TIED AFTER 7. WHEN TRAILING AFTER 7. WHEN TRAILING AFTER 7. WHEN TRAILING AFTER 8. IN EXTRA INNINGS. IN RUN-RULE GAMES. IN SHUTOUTS.	0-00-10-00-10-00-10-00-10-00-10-00-00-00-00-0
Putouts: Assists: Errors: Passed Balls: DPs Turned: PITCHING Innings Pitched: Runs Allowed: Earned Runs: Walks Allowed: Strikeouts:	5 - vs. Harrisonburg (5/31) 2 - vs. Harrisonburg (5/31) 1 - vs. Harrisonburg (5/31) N/A 9 - vs. Harrisonburg (5/31) 9 - vs. Harrisonburg (5/31) 8 - vs. Harrisonburg (5/31) 9 - vs. Harrisonburg (5/31) 12 - vs. Harrisonburg (5/31) 12 - vs. Harrisonburg (5/31)	Putouts: Assists: Errors: Passed Balls: PITCHING Innings Pitched: Runs Allowed: Earned Runs: Walks Allowed: Strikeouts: Hits Allowed:	1 - Four players (5/31) 1 - Two players (5/31) 1 - Cesari vs. HT (5/31) 2.0 - Four players vs. HT (5/31) 4 - Roarty vs. HT (5/31) 3 - Two players vs. HT (5/31) 3 - Roarty vs. HT (5/31) 5 - Link vs. HT (5/31) 5 - Link vs. HT (5/31)	IN 2-RUN GAMES. IN 5+RUN GAMES. WHEN SCORING FIRST WHEN SCORING IN 1st INNING. WHEN OPPONENT SCORES FIRST. WHEN LEADING AFTER 6. WHEN TRAILING AFTER 6. WHEN TIED AFTER 7. WHEN TRAILING AFTER 7. WHEN TRAILING AFTER 7. WHEN TRAILING AFTER 8. WHEN TRAILING AFTER 8. WHEN TRAILING AFTER 8. IN EXTRA INNINGS IN RUN-RULE GAMES. IN SHUTOUTS. WHEN SCORING 6+ RUNS. WHEN ALLOWING UNDER 6 RUNS.	0-00-10-00-10-00-10-00-10-00-10-00-00-00-00-0
Putouts: Assists: Errors: Passed Balls: DPs Turned: PITCHING Innings Pitched: Runs Allowed: Earned Runs: Walks Allowed: Strikeouts: Hits Allowed:	5 - vs. Harrisonburg (5/31) 2 - vs. Harrisonburg (5/31) 1 - vs. Harrisonburg (5/31) N/A 9 - vs. Harrisonburg (5/31) 9 - vs. Harrisonburg (5/31) 8 - vs. Harrisonburg (5/31) 9 - vs. Harrisonburg (5/31) 12 - vs. Harrisonburg (5/31) 12 - vs. Harrisonburg (5/31)	Putouts: Assists: Errors: Passed Balls: PITCHING Innings Pitched: Runs Allowed: Earned Runs: Walks Allowed: Strikeouts: Hits Allowed: Doubles Allowed: Triples Allowed:	1 - Four players (5/31) 1 - Two players (5/31) 1 - Cesari vs. HT (5/31) 2.0 - Four players vs. HT (5/31) 4 - Roarty vs. HT (5/31) 3 - Two players vs. HT (5/31) 3 - Roarty vs. HT (5/31) 5 - Link vs. HT (5/31) 5 - Link vs. HT (5/31) N/A	IN 2-RUN GAMES. IN 5+RUN GAMES WHEN SCORING FIRST WHEN SCORING IN 1st INNING. WHEN OPPONENT SCORES FIRST WHEN LEADING AFTER 6. WHEN TRAILING AFTER 6. WHEN TIED AFTER 6. WHEN TIED AFTER 7. WHEN TRAILING AFTER 7. WHEN TRAILING AFTER 7. WHEN TRAILING AFTER 8. WHEN TRAILING AFTER 8. WHEN TRAILING AFTER 8. WHEN TRAILING AFTER 8. IN EXTRA INNINGS. IN RUN-RULE GAMES. IN SHUTOUTS.	0-00-10-00-10-00-10-00-10-00-10-00-00-00-00-00-0
Putouts: Assists: Errors: Passed Balls: DPs Turned: PITCHING Innings Pitched: Runs Allowed: Earned Runs: Walks Allowed: Strikeouts: Hits Allowed: Doubles Allowed:	5 - vs. Harrisonburg (5/31) 2 - vs. Harrisonburg (5/31) 1 - vs. Harrisonburg (5/31) N/A 9 - vs. Harrisonburg (5/31) 9 - vs. Harrisonburg (5/31) 8 - vs. Harrisonburg (5/31) 9 - vs. Harrisonburg (5/31) 12 - vs. Harrisonburg (5/31) 12 - vs. Harrisonburg (5/31) 12 - vs. Harrisonburg (5/31)	Putouts: Assists: Errors: Passed Balls: PITCHING Innings Pitched: Runs Allowed: Earned Runs: Walks Allowed: Strikeouts: Hits Allowed: Doubles Allowed: Triples Allowed:	1 - Four players (5/31) 1 - Two players (5/31) 1 - Cesari vs. HT (5/31) 2.0 - Four players vs. HT (5/31) 4 - Roarty vs. HT (5/31) 3 - Two players vs. HT (5/31) 3 - Roarty vs. HT (5/31) 5 - Link vs. HT (5/31) 5 - Link vs. HT (5/31) N/A N/A 1 - Stockham vs. HT (5/31) 1 - Roarty vs. HT (5/31)	IN 2-RUN GAMES. IN 5+RUN GAMES. WHEN SCORING FIRST WHEN SCORING IN 1st INNING. WHEN OPPONENT SCORES FIRST WHEN LEADING AFTER 6. WHEN TRAILING AFTER 6. WHEN TED AFTER 7. WHEN LEADING AFTER 7. WHEN TRAILING AFTER 7. WHEN TRAILING AFTER 8. WHEN TRAILING AFTER 8. WHEN TRAILING AFTER 8. IN EXTRA INNINGS IN RUN-RULE GAMES. IN SHUTOUTS. WHEN SCORING 6+ RUNS. WHEN ALLOWING UNDER 6 RUNS. WHEN HITTING A HOME RUN WHEN OPPONENT HITS A HR	0-00-10-00-10-00-10-00-10-00-10-00-10-00-10-0
Putouts: Assists: Errors: Passed Balls: DPs Turned: PITCHING Innings Pitched: Runs Allowed: Earned Runs: Walks Allowed: Strikeouts: Hits Allowed: Doubles Allowed: Triples Allowed:	5 - vs. Harrisonburg (5/31) 2 - vs. Harrisonburg (5/31) 1 - vs. Harrisonburg (5/31) N/A 9 - vs. Harrisonburg (5/31) 9 - vs. Harrisonburg (5/31) 8 - vs. Harrisonburg (5/31) 9 - vs. Harrisonburg (5/31) 12 - vs. Harrisonburg (5/31) 12 - vs. Harrisonburg (5/31) 12 - vs. Harrisonburg (5/31) N/A N/A 1 - vs. Harrisonburg (5/31)	Putouts: Assists: Errors: Passed Balls: PITCHING Innings Pitched: Runs Allowed: Earned Runs: Walks Allowed: Strikeouts: Hits Allowed: Doubles Allowed: Triples Allowed: Homers Allowed: Wild Pitches:	1 - Four players (5/31) 1 - Two players (5/31) 1 - Cesari vs. HT (5/31) 2.0 - Four players vs. HT (5/31) 4 - Roarty vs. HT (5/31) 3 - Two players vs. HT (5/31) 5 - Link vs. HT (5/31) 5 - Link vs. HT (5/31) N/A N/A 1 - Stockham vs. HT (5/31) 1 - Roarty vs. HT (5/31) 1 - Two players vs. HT	IN 2-RUN GAMES. IN 5+RUN GAMES. WHEN SCORING FIRST WHEN SCORING IN 1st INNING. WHEN OPPONENT SCORES FIRST WHEN LEADING AFTER 6. WHEN TRAILING AFTER 6. WHEN TED AFTER 7. WHEN LEADING AFTER 7. WHEN TRAILING AFTER 7. WHEN TRAILING AFTER 8. WHEN TRAILING AFTER 8. WHEN TRAILING AFTER 8. IN EXTRA INNINGS IN RUN-RULE GAMES. IN SHUTOUTS. WHEN SCORING 6+ RUNS. WHEN ALLOWING UNDER 6 RUNS. WHEN HITTING A HOME RUN WHEN OPPONENT HITS A HR	0-00-10-00-10-00-10-00-10-00-10-00-10-00-10-00-10-0
Putouts: Assists: Errors: Passed Balls: DPs Turned: PITCHING Innings Pitched: Runs Allowed: Earned Runs: Walks Allowed: Strikeouts: Hits Allowed: Doubles Allowed: Homers Allowed: Wild Pitches:	5 - vs. Harrisonburg (5/31) 2 - vs. Harrisonburg (5/31) 1 - vs. Harrisonburg (5/31) N/A 9 - vs. Harrisonburg (5/31) 9 - vs. Harrisonburg (5/31) 8 - vs. Harrisonburg (5/31) 12 - vs. Harrisonburg (5/31) 12 - vs. Harrisonburg (5/31) 12 - vs. Harrisonburg (5/31) N/A N/A 1 - vs. Harrisonburg (5/31) 1 - vs. Harrisonburg (5/31)	Putouts: Assists: Errors: Passed Balls: PITCHING Innings Pitched: Runs Allowed: Earned Runs: Walks Allowed: Strikeouts: Hits Allowed: Doubles Allowed: Triples Allowed: Homers Allowed:	1 - Four players (5/31) 1 - Two players (5/31) 1 - Cesari vs. HT (5/31) 2.0 - Four players vs. HT (5/31) 4 - Roarty vs. HT (5/31) 3 - Two players vs. HT (5/31) 3 - Roarty vs. HT (5/31) 5 - Link vs. HT (5/31) 5 - Link vs. HT (5/31) N/A N/A 1 - Stockham vs. HT (5/31) 1 - Roarty vs. HT (5/31)	IN 2-RUN GAMES. IN 5+RUN GAMES. WHEN SCORING FIRST WHEN SCORING IN 1st INNING. WHEN OPPONENT SCORES FIRST. WHEN LEADING AFTER 6. WHEN TRAILING AFTER 6. WHEN TRAILING AFTER 7. WHEN LEADING AFTER 7. WHEN TRAILING AFTER 7. WHEN TRAILING AFTER 8. WHEN TRAILING AFTER 8. WHEN TRAILING AFTER 8. IN EXTRA INNINGS IN RUN-RULE GAMES. IN SHUTOUTS. WHEN SCORING 6+ RUNS. WHEN ALLOWING UNDER 6 RUNS. WHEN HITTING A HOME RUN WHEN OUT-HITTING OPPONENT.	0-00-10-00-10-00-10-00-10-00-10-00-10-00-10-00-10-00-00-00-00-0
Putouts: Assists: Errors: Passed Balls: DPs Turned: PITCHING Innings Pitched: Runs Allowed: Earned Runs: Walks Allowed: Strikeouts: Hits Allowed: Doubles Allowed: Triples Allowed:	5 - vs. Harrisonburg (5/31) 2 - vs. Harrisonburg (5/31) 1 - vs. Harrisonburg (5/31) N/A 9 - vs. Harrisonburg (5/31) 9 - vs. Harrisonburg (5/31) 8 - vs. Harrisonburg (5/31) 9 - vs. Harrisonburg (5/31) 12 - vs. Harrisonburg (5/31) 12 - vs. Harrisonburg (5/31) 12 - vs. Harrisonburg (5/31) N/A N/A 1 - vs. Harrisonburg (5/31)	Putouts: Assists: Errors: Passed Balls: PITCHING Innings Pitched: Runs Allowed: Earned Runs: Walks Allowed: Strikeouts: Hits Allowed: Doubles Allowed: Triples Allowed: Homers Allowed: Wild Pitches:	1 - Four players (5/31) 1 - Two players (5/31) 1 - Cesari vs. HT (5/31) 2.0 - Four players vs. HT (5/31) 4 - Roarty vs. HT (5/31) 3 - Two players vs. HT (5/31) 5 - Link vs. HT (5/31) 5 - Link vs. HT (5/31) N/A N/A 1 - Stockham vs. HT (5/31) 1 - Roarty vs. HT (5/31) 1 - Two players vs. HT	IN 2-RUN GAMES. IN 5+RUN GAMES. WHEN SCORING FIRST WHEN SCORING IN 1st INNING. WHEN OPPONENT SCORES FIRST WHEN LEADING AFTER 6. WHEN TRAILING AFTER 6. WHEN TED AFTER 7. WHEN LEADING AFTER 7. WHEN TRAILING AFTER 7. WHEN TRAILING AFTER 8. WHEN TRAILING AFTER 8. WHEN TRAILING AFTER 8. IN EXTRA INNINGS IN RUN-RULE GAMES. IN SHUTOUTS. WHEN SCORING 6+ RUNS. WHEN ALLOWING UNDER 6 RUNS. WHEN HITTING A HOME RUN WHEN OPPONENT HITS A HR	0-00-10-00-10-00-10-00-10-00-10-00-10-00-10-00-10-00-00-00-00-0

OPPONENT SPLITS - BATTING



	AVG	GP-GS	AB	R	Н	2B	3B	HR	RBI	TB	SLG	BB	HBP	S0	GDP	0BP	SF	SH	SB-ATT	P0	Α	Ε	FLD
Totals																							
Opponents																							



	AVG	GP-GS	AB	R	Н	2B	3B	HR	RBI	TB	SLG	BB	HBP	S0	GDP	OBP	SF	SH	SB-ATT	P0	Α	E	FLD
Totals																							
Opponents																							



	AVG	GP-GS	AB	R	Н	2B	3B	HR	RBI	ТВ	SLG	ВВ	НВР	S0	GDP	OBP	SF	SH	SB-ATT	P0	Α	Ε	FLD
Totals																							
Opponents																							



	AVG	GP-GS	AB	R	Н	2B	3B	HR	RBI	TB	SLG	BB	HBP	S0	GDP	OBP	SF	SH	SB-ATT	P0	Α	Е	FLD
Totals	.069	1-1	29	1	2	1	0	0	1	3	.103	4	0	13	0	.182	0	0	1-1	27	5	2	.941
Opponents	.308	1-1	39	9	12	0	0	1	7	15	.385	9	2	12	0	.460	0	0	3-5	27	10	0	1.000



	AVG	GP-GS	AB	R	Н	2B	3B	HR	RBI	ТВ	SLG	BB	HBP	S0	GDP	OBP	SF	SH	SB-ATT	P0	Α	Ε	FLD
Totals																							
Opponents																							



	AVG	GP-GS	AB	R	Н	2B	3B	HR	RBI	TB	SLG	BB	HBP	S0	GDP	OBP	SF	SH	SB-ATT	P0	Α	Е	FLD
Totals																							
Opponents																							



	AVG	GP-GS	AB	R	Н	2B	3B	HR	RBI	TB	SLG	BB	HBP	S0	GDP	OBP	SF	SH	SB-ATT	P0	Α	Е	FLD
Totals																							
Opponents																							



	AVG	GP-GS	AB	К	Н	2B	3B	HK	KBI	IR	SLG	RR	HBP	50	GDP	ORP	SF	SH	2R-VII	PU	Α	E	FLD	
Totals																								
Opponents																								



	AVG	6P-65	AB	K	н	ZB	3B	HK	KBI	IR	SLG	RR	HBP	50	GDP	ORP	2F	2н	2R-VII	PU	Α	E	FLD	_
Totals																								
Opponents																								



	AVG	GP-GS	AB	R	Н	2B	3B	HR	RBI	TB	SLG	BB	HBP	S0	GDP	OBP	SF	SH	SB-ATT	P0	Α	Е	FLD
Totals																							
Opponents																							



	AVG	GP-GS	AB	R	Н	2B	3B	HR	RBI	TB	SLG	BB	HBP	S0	GDP	0BP	SF	SH	SB-ATT	P0	Α	Ε	FLD
Totals																							
Opponents																							

OPPONENT SPLITS - PITCHING



	ERA	W-L	APP	GS	CG	SH0	SV	IP	Н	R	ER	BB	S0	2B	3B	HR	B/AVG	WP	НВ	BK	SFA	SHA
Totals																						
Opponents																						



	ERA	W-L	APP	GS	CG	SH0	SV	IP	Н	R	ER	ВВ	S0	2B	3B	HR	B/AVG	WP	НВ	BK	SFA	SHA
Totals																						
Opponents																						



	ERA	W-L	APP	GS	CG	SH0	SV	IP	Н	R	ER	ВВ	S0	2B	3B	HR	B/AVG	WP	НВ	BK	SFA	SHA
Totals																						
Opponents																						



	ERA	W-L	APP	GS	CG	SH0	SV	IP	Н	R	ER	BB	S0	2B	3B	HR	B/AVG	WP	HB	BK	SFA	SHA
Totals	8.00	0-1	1	1	0	0	0	9.0	12	9	8	9	12	0	0	1	.308	1	2	0	0	0
Opponents	1.00	1-0	1	1	0	0	1	9.0	2	1	1	4	13	1	0	0	.069	0	0	0	0	0



	ERA	W-L	APP	GS	CG	SH0	SV	IP	Н	R	ER	BB	S0	2B	3B	HR	B/AVG	WP	HB	BK	SFA	SHA
Totals																						
Opponents																						



	ERA	W-L	APP	GS	CG	SH0	SV	IP	Н	R	ER	BB	S0	2B	3B	HR	B/AVG	WP	НВ	BK	SFA	SHA
Totals																						
Opponents																						



	ERA	W-L	APP	GS	CG	SH0	SV	IP	Н	R	ER	BB	S0	2B	3B	HR	B/AVG	WP	HB	BK	SFA	SHA
Totals																						
Opponents																						



	EKA	W-L	APP	GS	CG	SHU	SV	IP IP	Н	K	EK	BB	SU	2B	3B	HK	B/AVG	WP	HB	BK	SFA	SHA
Totals																						
Opponents																						



	EKA	W-L	APP	65	₆	240	5V	IP	н	K	EK	BB	50	ZB	3B	HK	B/AVG	WP	HR	RK	2LA	SHA
Totals																						
Opponents																						



	ERA	W-L	APP	GS	CG	SH0	SV	IP	Н	R	ER	BB	S0	2B	3B	HR	B/AVG	WP	HB	BK	SFA	SHA
Totals																						
Opponents																						



	ERA	W-L	APP	GS	CG	SH0	SV	IP	Н	R	ER	BB	S0	2B	3B	HR	B/AVG	WP	HB	BK	SFA	SHA
Totals																						
Opponents																						

DATE	OPP	1	2	3	4	5	6	7	8	9	SP			
5/31	Harrisonburg	Langley	Lutterman	Velez	Niehus	Sirois	Schaedel	Bristow	Cesari	Coston	Link			
-														

DATE	OPP	С	1B	2B	3B	SS	LF	CF	RF	DH	Р			
5/31	Harrisonburg	Cesari	Schaedel	Lutterman	Niehus	Velez	Coston	Langley	Bristow	Sirois	Link			



2025 Charlottesville Tom Sox Baseball Overall Statistics for Charlottesville (as of May 31, 2025) (All games Sorted by Batting avg)



Record: 0-1 Home: 0-1 Away: 0-0 Division: 0-1

Player	avg	gp-gs	ab	r	h	2b	3b	hr	rbi	tb	slg%	bb	hp	so	gdp	ob%	sf	sh	sb-att	ро	а	e fld%
Tanner Schaedel	.500	1-1	2	1	1	0	0	0	0	1	.500	2	0	1	0	.750	0	0	0-0	3	0	1 .750
Jett Bristow	.333	1-1	3	0	1	1	0	0	1	2	.667	0	0	1	0	.333	0	0	0-0	1	0	0 1.000
Patrick Niehus	.000	1-1	4	0	0	0	0	0	0	0	.000	0	0	4	0	.000	0	0	0-0	1	1	0 1.000
Jackson Sirois	.000	1-1	4	0	0	0	0	0	0	0	.000	0	0	1	0	.000	0	0	0-0	0	0	0 .000
Kyle Langley	.000	1-1	4	0	0	0	0	0	0	0	.000	0	0	1	0	.000	0	0	1-1	4	0	0 1.000
Adonys Velez	.000	1-1	4	0	0	0	0	0	0	0	.000	0	0	2	0	.000	0	0	0-0	1	1	0 1.000
Hudson Lutterman	.000	1-1	2	0	0	0	0	0	0	0	.000	1	0	0	0	.333	0	0	0-0	0	0	0 .000
Jesus Cesari	.000	1-1	2	0	0	0	0	0	0	0	.000	0	0	0	0	.000	0	0	0-0	7	1	0 1.000
JD Wolff	.000	1-0	1	0	0	0	0	0	0	0	.000	0	0	1	0	.000	0	0	0-0	1	0	1 .500
Braden Weaver	.000	1-0	1	0	0	0	0	0	0	0	.000	0	0	1	0	.000	0	0	0-0	1	0	0 1.000
Elijah Coston	.000	1-1	1	0	0	0	0	0	0	0	.000	1	0	0	0	.500	0	0	0-0	2	0	0 1.000
Kaegan Costa	.000	1-0	1	0	0	0	0	0	0	0	.000	0	0	1	0	.000	0	0	0-0	5	1	0 1.000
Totals	.069	1	29	1	2	1	0	0	1	3	.103	4	0	13	0	.182	0	0	1-1	27	5	2 .941
Opponents	.308	1	39	9	12	0	0	1	7	15	.385	9	2	12	0	.460	0	0	3-5	27	10	0 1.000

LOB - Team (5), Opp (14).

(All games Sorted by Earned run avg)

Player	era	w-l	app gs	сg	sho	sv	ip	h	r	er	bb	so	2b	3b	hr	b/avg	wp	hp	bk s	sfa s	<u>sha</u>
Jason Ban	0.00	0-0	1 0	0	0/0	0	2.0	0	0	0	2	2	0	0	0	.000	0	0	0	0	0
Addison Stockham	4.50	0-0	1 0	0	0/0	0	2.0	2	1	1	2	3	0	0	1	.250	0	0	0	0	0
Lane Duff	9.00	0-0	1 0	0	0/0	0	1.0	2	1	1	1	1	0	0	0	.400	0	0	0	0	0
Riley Roarty	13.50	0-0	1 0	0	0/0	0	2.0	3	4	3	3	1	0	0	0	.375	1	1	0	0	0
Bradley Link	13.50	0-1	1 1	0	0/0	0	2.0	5	3	3	1	5	0	0	0	.455	0	1	0	0	0
Totals	8.00	0-1	1 1	0	0/0	0	9.0	12	9	8	9	12	0	0	1	.308	1	2	0	0	0
Opponents	1.00	1-0	1 1	0	0/0	1	9.0	2	1	1	4	13	1	0	0	.069	0	0	0	0	0

PB - Team (1), J Cesari 1. SBA/ATT - J Cesari (3-4), B Link (2-2), R Roarty (1-2), K Costa (0-1), J Ban (0-1).



2025 Charlottesville Tom Sox Baseball Game Results for Charlottesville (as of May 31, 2025) (All games)



Date	Opponent	Score	e Inns	Overall	Division	Pitcher of record	Attend	Time
* May 31, 2025	HARRISONBURG	L 1-9	9	0-1-0	0-1-0	B Link (L 0-1)	471	2:51

^{* =} Division game

⁽⁾ extra inning game



2025 Charlottesville Tom Sox Baseball Games Summary for Charlottesville (as of May 31, 2025) (All games)



Score by Charlotte Opponen	esville	S	1 0 1	2 0 2	3 0 1	4 1	5 0 3	6 0 0	7 0 1	8 0 0	9 0 0	Total 1 9	
	No.	0-1 0-1 0-0 0-1 0-0 0-1 0-0 0-1					After	6 lead trail t 7 lead trail t 8 lead trail	ing ied ing ing ied ing	0-0 0-1 0-0 0-0 0-1 0-0 0-1 0-0			
	V.	0-0 0-0 0-1 0-0				Hit 0 home runs 1 home run 2+ home runs							
	Sco	0-0			Opp		1	ome ru home r 2+ F	un	0-0 0-1 0-0			
	0-0 0-0 0-0						e 0 err 1 er 2+ err	ror	0-0 0-0 0-1				
	0-0 0-0 0-1 0-0			Opp. made 0 errors 1 error 2+ errors									
	0-0 0-1 0-0 0-1	0-1 Out-hit by opponent 0-0 Hits are tied							0-0 0-1 0-0				
Record v Runs W-L	0	am s 1)-1	cores: 2 0-0	3 0-0	4 0-0)	5 0-0	6 0-0	_	7 0-0	8 0-0	9 0-0	10+ 0-0
Record v Runs W-L	0	pone 1)-0	2 0-0	3 0-0	4 0-0)	5 0-0	6 0-0		7 0-0	8 0-0	9 0-1	10+ 0-0
Record v Inn. W-L	1	ading 2)-0	after 3 0-0	4 0-0	5 0-0)	6 0-0	7 0-0	_	8 0-0			
Record v Inn. W-L	1	ailing 2)-1	after 3 0-1	: 4 0-1	5 0-1		6 0-1	7 0-:		8 0-1			
Record v Inn. W-L	1	ed aft 2)-0	t er: 3 0-0	4 0-0	5 0-0	١	6 0-0	7 0-0	_	8 0-0			
Current lo Longest v Longest l	winning s	streak	: 0										
Home att Away atte Total atte	endance	:	0(`0	1 date dates dates	avg =	=	471 0) 471)	,					

2025 Charlottesville Tom Sox Baseball

Team Game-by-Game for Charlottesville (as of May 31, 2025) **Batting (All games)**

Date	Opponent	ab	r	h	rbi	2b	3b	hr	tb	bb	ibb	sb	CS	hbp s	sac	sf	gdp	k	ро	а	е	lob	avg
*May 31	HARRISONBURG	29	1	2	1	1	0	0	3	4	0	1	0	0	0	0	0	13	27	5	2	5	.069
Totals		29	1	2	1	1	0	0	3	4	0	1	0	0	0	0	0	13	27	5	2	5	.069

2025 Charlottesville Tom Sox Baseball Team Game-by-Game for Charlottesville (as of May 31, 2025) Pitching (All games)

_ Date	Opponent	ip	h	r	er	bb	so	2b	3b	hr	wp	bk	hbp	dp	ibb	score	w-l	sv	era
*May 31	HARRISONBURG	9.0	12	9	8	9	12	0	0	1	1	0	2	0	0	1-9	0-1	0	8.00
Totals		9.0	12	9	8	9	12	0	0	1	1	0	2	0	0	1-9	0-1	0	8 00



2025 Charlottesville Tom Sox Baseball Miscellaneous Stats for Charlottesville (as of May 31, 2025) (All games)



STARTERS SUMMARY

					Po	sitior		Batting Order													
Player	GS	р	С	1b	2b	3b	SS	lf	cf	rf	of	dh	1st 2	2nd	3rd	4th	5th	6th	7th	8th	9th
Elijah Coston	1							1													1
Jett Bristow	1									1									1		
Tanner Schaedel	1			1														1			
Jackson Sirois	1											1					1				
Patrick Niehus	1					1										1					
Adonys Velez	1						1								1						
Hudson Lutterman	1				1									1							
Kyle Langley	1								1				1								
Bradley Link	1	1																			
Jesus Cesari	1		1																	1	

PHOTO ROSTER



36 Evan Alwine RHP | Florida International



37 Jason Ban LHP | Davidson



20 Alex Bingler LHP | James Madison



35 Trevor Booton RHP | Auburn





OF/INF | Virginia




1 Jesus Cesari UTL | SE Arkansas College





24 Elijah Coston UTLIVCU



UTL | Arizona State



RHP | Mount St. Mary's





22 Lane Duff LHP I James Madison




42 JT Gibson LHP | Kennesaw State



14 Kyle Langley OF | James Madison



25 Tim Lawson RHP | North Carolina



RHP | Pensacola State College



19 Hudson Lutterman INF | Virginia Tech



































